Ordinary Share Ticker Code: 9914 Inquire this Annual Report at: https://mops.twse.com.tw https://www.merida.tw

## MERIDA INDUSTRY CO., LTD.

# 2022 Annual Report

Date of Publication June 1 2023

#### 1. Spokesperson

Name: Zheng Wen-Xiang Title: Vice President of Marketing Affairs Department Phone: (04) 8526171 Email: william@merida.com.tw

#### 2. Acting Spokesperson

Name: Li Zi-Han Title: Senior Specialist of the Export Sales Dept. 1 Phone: (04) 8526171 Email: angela@merida.com.tw

#### 3. Headquarters, Branches and Plant

Headquarters: No. 116, Meigang Rd., Meigang Vil., Dacun Township, Changhua County 515 Phone of Headquarters: (04)8526171 Plant: Address and Phone same as above Branches: None

#### 4. Stock Transfer Agency

Name: Department of Stock Affairs Agency Services, Yuanta Securities Co., Ltd. Address: B1, No. 210, Sec. 3, Chengde Rd., Datong Dist., Taipei City Phone: (02) 25865859 URL: https://www.yuanta.com.tw

#### 5. Name, Name of Affiliating Accounting Firm, Address, URL, Contact Number of Attesting CPA Responsible for the Financial Reports of the Most Recent Year

Name: Shu-Chin Chiang, and Done-Yuin Tseng Name of Accounting Firm: Deloitte & Touche Taiwan Address: 20F, No. 100, Songren Rd., Xinyi Dist., Taipei City 11073 Address of Taichung Branch: 22F, No. 88, Sec. 1, Hunzhong Rd., Xitun Dist., Taichung City 40756 Phone: (04) 37059988 URL: https://www.deloitte.com.tw

#### 6. Name of Exchange for Offering and Trading of Overseas Securities: None

#### 7. Corporate Website URL:

Chinese Website: https://www.merida.tw English Website: https://www.merida-bikes.com/en

### Contents

Pag	ge (s)
I. Report to the Shareholders	
i. Business Report of 2022	4
ii. Outline for 2023 Business Plans	7
iii. Future Development Strategies	. 8
iv. The Impacts by the External Competitive Environment, Regulator	
Environment, and Macroeconomic Circumstances	. 8
II. Company Profile	9
i. Date of Incorporation	9
ii. Company History	9
III. Company Governance Report	13
i. Organization System	13
ii. Information of Directors, Independent Directors, President, Vice	
Presidents, Associate Managers, and Supervisors of Departments	
and Branches	
iii. Implementation of Corporate Governance	
iv. Information Regarding the Company's Audit Fee	108
v. Replacement of CPAs	.110
vi. Evaluation Report on Independence and Suitability of the	
Company's CPAs	.111
vii. Engagement with CPA Firm of the Company's Auditing and	
Attesting CPA or its Related Business by Chairman, President and	l
the Manager in Charge of Finance or Accounting in the Most	
Recent Year	113
viii. Changes in Share Ownership Transfer and Pledge of Shares by	
Directors, Independent Directors, Managers and Shareholders wit	
Shareholding over 10% in the Most Recent Year and up to the Dat	
of Publication of the Annual Report	
ix. Relationship among the Top Ten Shareholders	.116
x. Shares held by Directors, Independent Directors, Managers, and	
Enterprises directly or indirectly Controlled by the Company in the	
Same Reinvestment Business	
IV. Fundraising Status	
i. Implementations of Capital and Shares, Corporate Bonds, Preferred	L
Shares, Global Depositary Receipts, Employee Share Subscription	
Warrants, Restricted Stock Awards and M&A (incl. Merger,	
Acquisition and Demerger)	119
ii. Capital Utilization Plans and their Implementations	
V. Operation Overview	
i. Scope of Business	
ii. Market and Production & Promotion Overview	
iii. Human Resources	
iv. Environmental Protection Expenditure	
v. Labor Relations	141

vi. Information and Communications Security Management	.143
vii. Important Covenants	.146
VI. Finance Overview	.147
i. Condensed Financial Information in the Most Recent Five Years .	.147
ii. Financial Analysis in the Most Recent Five Years	.153
iii. Audit Committee Review Report for Financial Report in the Most	
Recent Year	158
iv. Consolidated Financial Report of 2022	.158
v. Standalone Financial Report of 2022	.158
vi. The Impacts of Financial Difficulties on the Financial Situation of	
the Company and its Affiliated Enterprises in Recent Years and	
up to the Date of Publication of the Annual Report	158
VII. Review and Analysis and Matters of Risks concerning Financial Status	5
and Performance	159
i. Financial Status	159
ii. Financial Performance	160
iii. Cash Flow	161
iv. Influence of Material Capital Expenditure on Finance in the Most	
Recent Year	161
v. Investment Policies in the Most Recent Year as well as their Main	
Causes for Profits or Losses and Improvement Plans, and the	
Investment Plans for the Upcoming Year	
vi. Analysis and Evaluation of Risk Matters	
vii. Other Important Matters	
VIII. Special Disclosure	
i. Summary of Affiliated Enterprises	167
ii. Private Placement Securities in the Most Recent Year	174
iii. Holding or Disposal of the Company's Shares of by its Subsidiaries	5
in the Most Recent Year and up to the Date of Publication of the	
Annual Report	174
iv. Other Necessary Supplements and Descriptions	174
IX. Matters Prescribed under Article 36, Paragraph 3, Subparagraph 2	
of the Securities and Exchange Act Occurred in the Most Recent Year	
and up to the Date of Publication of the Annual Report	174

#### I. Report to the Shareholders

#### i. Business Report of 2022

According to the statistics issued by Taiwan Bicycle Association (TBA), the total quantity and sales volume by the entire Taiwanese bicycle industry, electrical power assist bicycle (hereinafter "electrical bicycle") and conventional bicycles (hereinafter "bicycle") increased YoY by 0.6% and 20.6%, respectively, indicating the progressive release of restrictions from the COVID-19 pandemic lockdown in the previous year (2022) affecting the industry. The Company strived for continued growth in overall export volume and amount surpassing the base period figures even affected by variants (deficiencies in materials, hindered shipments, adjustments to orders, etc.).

In 2022, the Company's premium bicycle marketed in self-owned brand showed gains in quantity of units sold and sales volume in China by 48.4% and 49.1% YoY, respectively; in the meantime, our Taiwanese plant focusing on supplying the premium bicycles to Europe and America introduced the SAP system and managed to enhance production efficiency and adjust product matrix, leading to increases in the export of electrical bicycles at 31.4% YoY in units and 56.4% YoY in amount; the annual consolidated and parent-company only [refers to Taiwanese plant] came in, respectively, 1.306 million units and 0.769 million units (incl. electrical bicycle at approx. 0.333 million units), contributing to annual increase by 15.0% and 7.2% YoY; the annual consolidated and parentonly revenues were NTD 37 billion and 31.98 billion, respectively, indicating an annual increase of 25.9% and an annual increase of 36.4%. With the advent of post-pandemic era following ease of lockdown measures, employees of the group yielded an all-out effort and once again recorded historic annual consolidated revenue under the influences of supply chain, hindered shipments and adjustment to market orders!

We truly appreciate the support by all our shareholders and directors, as well as the hard work and efforts of all employees! The consolidated and Standalone operating conditions of the Company for the year 2022 are hereby reported as follows:

(1) Implementation Results of the Business Plans:

-			Unit: 10,000 Units
Item	Forecast	Actual	Fill Rate
Consolidated	145	131	90.34%
Standalone	102	77	75.49%

(2) Implementation Conditions:

1. Consolidated:

Unit: NT\$ thousand, except for Sales Quantity in 10,000 Units

Year Items	2022	2021	YoY	ҮоҮ %
Sales	130.66	113.59	17.07	15.03%
Net Sales Revenue	\$37,003,082	\$29,391,183	7,611,899	25.90%
Operating Cost	30,611,767	25,304,229	5,307,538	20.97%
Operating Margin	6,391,315	4,086,954	2,304,361	56.38%
Realized (Unrealized) Gain on Sales	(695,472)	(186,834)	(508,638)	272.24%
Net Operating Margin	5,695,843	3,900,120	1,795,723	46.04%
Operating Expenses	2,258,378	2,310,744	(52,366)	(2.27%)
Net Operating Profit	3,437,465	1,589,376	1,848,089	116.28%
Non-Operating Income and (Expense)	1,060,381	4,615,377	(3,554,996)	(77.03%)
Net Profit before Tax	4,497,846	6,204,753	(1,706,907)	(27.51%)
Current Net Profit	3,454,418	4,788,170	(1,333,752)	(27.86%)

#### 2. Standalone:

Unit: NT\$ thousand, except for Sales Quantity in 10,000 Units

Year	2022	2021	YoY	YoY %
Sales	76.92	71.78	5.14	7.16%
Net Sales Revenue	\$31,977,115	\$23,434,868	8,542,247	36.45%
Operating Cost	27,496,751	21,324,979	6,171,772	28.94%
Operating Margin	4,480,364	2,109,889	2,370,475	112.35%
Realized (Unrealized) Gain on Sales	(907,106)	(186,227)	(720,879)	387.10%
Net Operating Margin	3,573,258	1,923,662	1,649,596	85.75%
Operating Expenses	816,025	947,720	(131,695)	(13.90%)
Net Operating Profit	2,757,233	975,942	1,781,291	182.52%
Non-Operating Income and (Expense)	1,538,702	4,914,788	(3,376,086)	(68.69%)
Net Profit before Tax	4,295,935	5,890,730	(1,594,795)	(27.07%)
Current Net Profit	3,389,063	4,649,502	(1,260,439)	(27.11%)

(3) Profitability Analysis:

1. Consolidated:

Item	2022	2021	YoY
Return on Assets	9.01%	14.81%	(39.16%)
Return on Equity	17.24%	27.09%	(36.36%)
Operating Profit to Paid- In Capital	114.97%	53.16%	116.27%
Profit before Tax to Paid- In Capital	150.44%	207.53%	(27.51%)
Profit Margin	9.34%	16.29%	(42.66%)
Earnings per Share (NT\$)	11.34	15.55	(27.07%)
0, 1,1			

2. Standalone:

Item	2022	2021	YoY
Return on Assets	9.62%	15.92%	(39.57%)
Return on Equity	17.68%	27.52%	(35.76%)
Operating Profit to Paid- In Capital	92.22%	32.64%	182.54%
Profit before Tax to Paid- In Capital	143.68%	197.03%	(27.08%)
Profit Margin	10.60%	19.84%	(46.57%)
Earnings per Share (NT\$)	11.34	15.55	(27.07%)

(4) R&D Status:

- 1 "Road Bike SCULTURA 5 TEAM" was awarded "TAIPEI CYCLE d&i Gold Award", top accolade in the Taipei Cycle Show 2022.
- 2 "MTB Full Suspension ONE-SIXTY" was awarded "TAIPEI CYCLE d&i Gold Award", top accolade in the Taipei Cycle Show 2023 and "Gear of the Year 2022" by international mountain bike press Pinkbike.
- 3 "Road Race SCULTURA TEAM" was awarded "BIKE OF THE YEAR 2022" by international press BikeRadar and Silver Award in the 31<sup>st</sup> (2023) Taiwan Excellence Award.
- 4 "Trail Bike BIG TRAIL 600" was cited as the "Best Mountain Bike of 2022" by the international press MBR.
- 5 "eONE-SIXTY 975" was rated top in the "BEST IN TEST 2022", the electric assisted mountain bike test

## organized by professional press E-Mountainbike Magazine.

#### ii. Outline for 2023 Business Plans

(1) Management Guideline:

To satisfy the product development of the Group's brands and the annual order demands from global channels, to strive for the concurrent development and growth of its own brands and strategic alliance (invested) brands, and to strive for market share in the global medium and high-end bikes and electrical bicycles with a view to achieve annual operating goals.

- (2) Expected Sales and Its Foundation:
  - 1. Assessing the European and American bicycle markets, factors such as a slowdown in short-term demand and increased channel inventory may lead to a possible slowdown in order growth; sales of high-end bicycles from Mainland China's own brands remain stable. Taking into account the global market conditions for the entire group, the domestic sales and production scale of mid-range and high-end bicycles in China are expected to expand positively. The mid-range and high-end electrical bicycles and bicycles produced and exported by our primary plant in Taiwan are expected to gradually regain growth momentum in H2 of the year after inventory adjustments in H1.
  - 2. Business Goals:

	τ	Jnit: 10,000 Units
Туре	<b>Business Items</b>	Estimated Sales
Consolidated	Bike (incl. electrical bicycle)	112
Standalone	Bike (incl. electrical bicycle)	52

(3) Production & Marketing Strategies:

1. Production: as a measure to meet the demands driven by orders from Europe, America, China, and other emerging markets, plants under the group have been enhanced with additional automation equipment, production lines coordination, supplement and setting of reasonable manpower, and utilization of external OEM production capacity as means to increase production capacity, meanwhile improving procurement logistics and production efficiency, costs and expenses control, thereby ensuring the delivery rate of orders falling at 90% under the premise of quality as priority. 2. Marketing: The Company conducts effective management over product development, specification confirmation and preproduction while taking grasps on brand marketing and service resources as well as ensuring order, delivery and payment recovery and sales channels consolidation, with annual sales goals met under specific measures.

#### iii. Future Development Strategies

The Company will maintain the positioning of its brands under broad recognitions (incl. its own and invested brands) bike and electrical bicycle products in the global middle and high-end markets, and effectively control and expand the key material sources and production capacity of electrical bicycle products to correspond to the needs of major markets and customers; in the meantime, the Company will continue to develop and deploy emerging markets, continuously create demands and growth momentum, and pursue the improvement of the brand's positioning in the global bike market and increase its market share.

#### iv. The Impacts by the External Competitive Environment, Regulatory Environment, and Macroeconomic Circumstances

(1) The transformation in the bike market in China has proceeded with diversified consumption patterns and the development toward high-value sectors;Potential demand for high-end bikes that for leisure, sports, and competitions as well as the extended high-end electrical bicycles series can be expected; especially for the industry chain and brand channels requiring further adjustments after the COVID-19 pandemic, which would require to grasp the medium and long-term growth momentum after market transformation; therefore, the Company's response at this stage shall prioritize securing of brand and channel and adequate upgrade and expansion of the production lines and reserve the capabilities to deal with product development, production and sales and channel management for continuous expansion in the mid-to-high-end market in the future.

(2) Echoing the global issues concerning environmental protection, health, energy saving, carbon reduction and others, the trend of sports and leisure for the senior citizens, as well as the differences in market demand in Europe, America, and Asia, the Company continues to cooperate with a number of professional electrical bicycle systems module suppliers across Europe and Asia to actively develop new high-end electrical bicycle for market supply; in addition, in response to the long-lasting trade (tariff) barriers set by major markets such as Europe and the United States on Chinese (origin) exports, a majority of the Company's export orders are fulfilled by Taiwan plants in concentration, and at the same time, the Company is following up on possible changes

(opportunities e.g. the "exclusion" in the US Section 301) to moderately adjust the origin of production, and little by little implement the diversion of export orders and production capacity; currently, plants in Taiwan have integrated their electrical bicycle and the bike production lines for complementary supply, while part of the electrical bicycle rear section (module) assembly process is extended (distributed) to our plants in Germany for enhanced synergy; at present, the Company arranges its electrical bicycle production depending on scale of available supplies by supply chain, meanwhile gradually promote its expansion to meet the continually growing demand from annual orders in the future, thereby promoting the growth of the Group's production and marketing scale and profit.

#### **II.** Company Profile

#### i. Date of Incorporation: September 29, 1972.

#### ii. Company History:

The Company was established in September 1972, and engages in main businesses of the processing, manufacturing, and sales of bicycles and their components. Over the past 40 years, the Company continuously invested in expanding plants facilities and has established subsidiaries overseas to expand channels for marketing.

On March 19 1990, the retroactive public offering of the Company's shares was approved by the Securities Management Committee of the Ministry of Finance, which was approved for listing by the TWSE on July 7, 1992. On September 30 of the same year, the Company's shares were officially listed. The important events of the Company in the past five fiscal years are as follows:

#### (1) 2018:

- 1."Silex CF": won the silver medal of 26 th (2018) Taiwan Excellence Award.
- 2."Reacto Team Disc E": won the silver medal of 26 th (2018) Taiwan Excellence Award.
- 3."ONE Twenty": won the gold medal of 7 th TAIPEI CYCLE d&I awards 2018.
- 4. The Company was ranked 11th with a brand value of USD328 million, as valuated by the global brand value survey authority Interbrand under commission of Taiwan Institute for Economic Research in "2018 Taiwan International Brand Value Estimation" organized by the Industrial Development Bureau, Ministry of Economic Affairs.
- 5. Vincenzo Nibali, star rider of the Merida-sponsored Bahrain Merida Team, became the winner of 2018 Milano-San Remo, one of the five classic cycle races ("*The Monument*").
- 6. Held the "Changhua Classic 100K" and "MERIDA CCUP &

Excursions on Bike" events as a part of continued promotion of cycling.

- 7. The air quality purification area "Sanhua Park" fostered by the Company were assessed and selected as excellent unit for fostering and maintaining air quality in air qualification zone by Changhua County Government in 2018.
- (2) 2019:
  - 1."120 Full suspension mountain bike ONE-Twenty": won the gold medal of 27th (2019) Taiwan Excellence Award.
  - 2."Time Warp TT": won the silver medal of 27th (2019) Taiwan Excellence Award.
  - 3. The Company was ranked 11<sup>th</sup> with a brand value of USD354 million, as valuated by the global brand value survey authority Interbrand under commission of Taiwan Institute for Economic Research in "2019 Taiwan International Brand Value Estimation" organized by the Industrial Development Bureau, Ministry of Economic Affairs.
  - 4. Vincenzo Nibali, star rider of the Merida-sponsored Bahrain Merida Team, clinched 2<sup>nd</sup> place in general classification of the Giro d'Italia 2019, one of the three major professional cycling stage races ("Grand Tour") in the world.
  - 5. SILEX 700 was named as the bike of the year by well-known professional media ROAD.CC; Both cyclocross bike MISSION CX and full-suspension bike ONE-TWENTY won the German Design & Innovation Award.
  - 6. Held the "Changhua Classic 100K" and "MERIDA CCUP & Excursions on Bike" events as a part of continued promotion of cycling.
  - 7. The air quality purification areas "NYAIVHS Ecological Park" and "Sanhua Park" fostered by the Company were assessed and selected as high distinction and excellent units for fostering and maintaining air quality in air qualification zone by Changhua County Government in 2019.
  - 8. The Company was selected as excellent fostering unit of the National Air Quality Purification Zone of the EPA in 2019.
- (3) 2020:
  - 1. The new generation sport electric (auxiliary) mountain bike eONE SIXTY: won the 28th (2020) Taiwan Excellence Silver Award.
  - 2. MISSION CX, the new generation cross country sports car: won the 28th (2020) Taiwan Excellence Award.
  - 3. The new generation sport electric (auxiliary) mountain bike eONE SIXTY: won the Gold Award in the 8th Taipei

International Cycle Show Innovation Design Awards (TAIPEI CYCLE d&i awards) in 2020.

- 4. The Company was ranked 10<sup>th</sup> with a brand value of USD402 million, as valuated by the global brand value survey authority Interbrand under commission of Taiwan Institute for Economic Research in "2020 Taiwan International Brand Value Estimation" organized by the Industrial Development Bureau, Ministry of Economic Affairs.
- 5. Merida's fourth generation REACTO Team (RACTO. Fleet Edition), an all-purpose aerodynamic road bike, was sel ected as Cyclingnews, a leading professional media in the UK, as its 2020 Gear of the Year and CyclingWeekly Editor's Choice, with a perfect 10/10 rating.
- 6. Merida's BIG.NINE XT (Big 9 XT) won first place in the professional media test by UK's MBUK.
- 7. Held the "Changhua Classic 100K" event as a part of continued promotion of cycling.
- 8. The air quality purification area "Yuanlin Agro-Industrial Eco-Park" fostered by the Company were assessed and selected as excellent unit for fostering and maintaining air quality in air qualification zone by Changhua County Government in 2020.

(4) 2021:

- 1. "All-Around Aero Bike REACTO Team-E" was awarded "TAIPEI CYCLE d&i Gold Award", top accolade in the Taipei Cycle Show 2021.
- 2. All-Around Aero Bike REACTO" awarded Silver Award in the 29<sup>th</sup> (2021)Taiwan Excellence Award.
- 3. "Cross & Down-Country Mountain Bike NINETY-SIX" was awarded in the 29<sup>th</sup> (2021) Taiwan Excellence Award.
- 4. Road Bike SCULTURA 5 TEAM awarded "TAIPEI CYCLE d&i Gold Award", top accolade in the Taipei Cycle Show 2022.
- 5. Italian cycling powerhouse Sonny Colbrelli (phonetically similar to *Relli the Terrible* in Mandarin) of Team Bahrain Victorious sponsored by the Company clinched the champion in the 118<sup>th</sup> event of the historical Paris-Roubaix, enabling wider recognition of Merida bikes around the world.
- 6. The Company was ranked 10th with a brand value of USD448 million, as valuated by the global brand value survey authority Interbrand under commission of Taiwan Institute for Economic Research in "2021 Taiwan International Brand Value Estimation" organized by the Industrial Development Bureau, Ministry of Economic Affairs.
- 7. Held the "Changhua Classic 100K" event as a part of continued promotion of cycling.
- 8. Continued sponsorship to the "1919 Go" Charity Fundraising

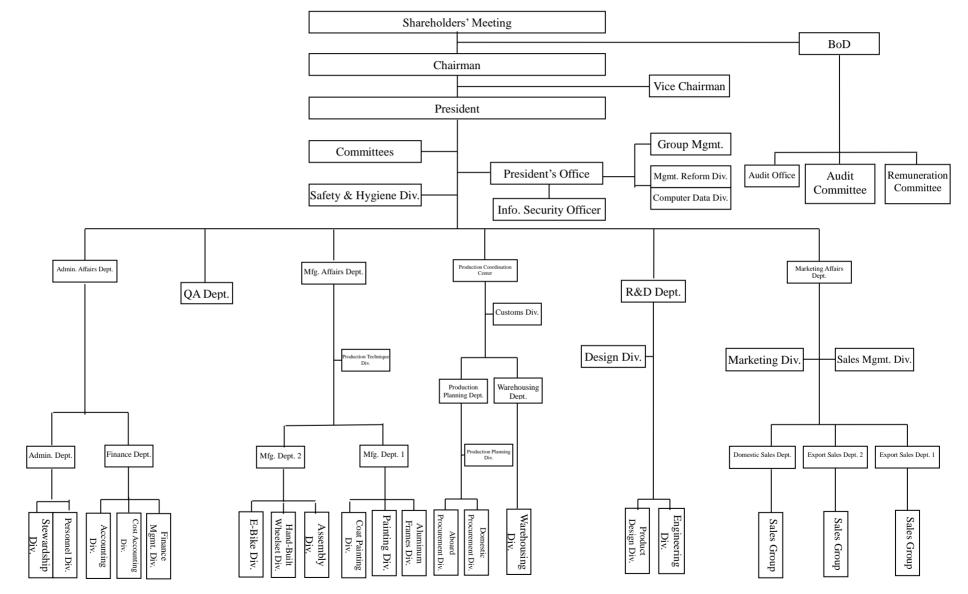
Cycling.

- 9. The air quality purification area "Yuanlin Agro-Industrial Eco-Park" fostered by the Company were assessed and selected as honorable mention for fostering and maintaining air quality in air qualification zone by Changhua County Government in 2021.
- (5) 2022:
  - 1. Road Bike SCULTURA 5 TEAM awarded "TAIPEI CYCLE d&i Gold Award", top accolade in the Taipei Cycle Show 2022.
  - 2. "TAIPEI CYCLE d&i Gold Award", top accolade in the Taipei Cycle Show 2023 and "Gear of the Year 2022" by international mountain bike press Pinkbike.
  - 3. "Road Race SCULTURA TEAM" was awarded "BIKE OF THE YEAR 2022" by international press BikeRadar and Silver Award in the 31st (2023) Taiwan Excellence Award.
  - 4. "Trail Bike BIG TRAIL 600" was cited as the "Best Mountain Bike of 2022" by the international press MBR.
  - 5. "eONE-SIXTY 975" was rated top in the "BEST IN TEST 2022", the electric assisted mountain bike test organized by professional press E-Mountainbike Magazine.
  - 6. The Company was ranked 10<sup>th</sup> with a brand value of USD467 million, as valuated by the global brand value survey authority Interbrand under commission of Taiwan Institute for Economic Research in "2022 Taiwan International Brand Value Estimation" organized by the Industrial Development Bureau, Ministry of Economic Affairs.
  - 7.Held the "Changhua Classic 100K" event as a part of continued promotion of cycling.
  - 8.Continued sponsorship to the "1919 Go" Charity Fundraising Cycling.
  - 9. The air quality purification area "Yuanlin Agro-Industrial Eco-Park" fostered by the Company was awarded the "High Distinction Award" for fostering and maintaining air quality in air qualification zone by EPA in 2022.

#### III. Company Governance Report i. Organization System

(1) Company Organization Chart:

### MERIDA INDUSTRY CO., LTD. Organization Chart



## (2) Major Corporate Functions:

Departments	Main Functions
Auditing Div.	Responsible for internal control, general business and financial business audit and suggestion
Management Reforming Div.	Responsible for the planning of major investments and the review of regulations and rules
Computer Data Div.	Responsible for the integration of enterprise information systems. Assist in the establishment of query and decision-making resource systems, etc.
Safety & Hygiene Div.	Responsible for environmental protection and labor safety and health
Engineering R&D Dept.	<ol> <li>Responsible for the research and development of new product design, production, and process</li> <li>Responsible for the annual new car frame design and mold fixture design and production</li> <li>Responsible for product specification development and research</li> </ol>
Quality Assurance Dept.	Responsible for quality control of raw materials and finished products
Finance Dept.	Responsible for fund scheduling, accounting treatment and management information provision
Administration Dept.	<ol> <li>Responsible for HR planning, implementation, and operation of human resource policies</li> <li>Responsible for property management and integration of the company's general affairs</li> </ol>
Export Sales Dept.1 and 2	Responsible for overseas customer affairs and business information collection and analysis
Domestic Sales Dept.	Responsible for domestic marketing network issues and business information collection and analysis
Production Planning Dept	Responsible for raw material negotiation, purchasing, tracking and production scheduling control
Warehousing Dept.	Responsible for raw material and finished product management in warehouse area
Manufacture Affair Dept.	Responsible for the production of bicycle products and maintenance of production equipment

## ii. Information of Directors, Independent Directors, President, Vice Presidents, Associate Managers, and Supervisors of Departments and Branches

(1).1 Information of Directors and Independent Directors:

														_			- TP	rii 30, 2023		
Title	Nationali ty or Country	Name	Gender Age	Date Elected	Term	Date First Elect	Shares Held Elect		Current Nu Share		Current Nu Shares Held t or Minor C	oy Spouse	un	eld	Main Experience (Education	Concurrent Roles in the Company and	Dire h re	ther Supervisor ctor or Supervi aving a spousal lationship or 2 <sup>n</sup> egree of Kinshij	sor d Remar ks	
(Note 1)	of Incorpor ation		(Note 2)	(Note 2)	(Assumed)		(Note 3)	Shares dia	Sharehol ding Ratio	Shares	Sharehol ding Ratio	Shares	Sharehol ding Ratio	Shar		Background) (Note 4)	Other Companies	Title	Name	(Note Rel 5) ati on
															13 <sup>th</sup> MBA Program for	1. President of the Company (Relieved office on February 1,	Dire ctor	Tseng-Lu Min-Hua	Sp ous e	
Chairma n	Taiwan	Tseng Song-Zhu	Male 61~70	2021.8.4	3	1994.6.6	48,664,715	16.28%	48,664,715	64,715 16.28%	8,900,819	2.98%	0	0%	Entrepreneur, National Chengchi University	2023) 2. Concurrently taking roles at affiliates of the Company. See P. 170 for details.	VP	Tseng Shang- Yuan	Fat her - So n	
Director	Taiwan	Tseng Song-Ling	Male 51~60	2021.8.4	3	2000.6.24	5,692,934	1.90%	5,692,934	1.90%	0	0%	0	0%	MBA Program of Long Island University, New York, USA.	<ol> <li>Chairman, Ding- Sheng Investment Co., Ltd.</li> <li>Director, Cheng Shin Rubber Industry Co.</li> </ol>	Dire ctor	Tseng Hui- Juan	Sist er- Bro the r	
															Graduated from Department		Chai rma n	Tseng Song- Zhu	Sp ous e	
Director	Taiwan	Tseng-Lu Min-Hua	Female 61~70	2021.8.4	3	2012.6.28	8,477,819	2.84%	8,900,819	2.98%	48,664,715	16.28%	0	0%	of Accounting and Statistics, Taibei High School	Chairman, Ding-Hung Investment Co., Ltd.	VP	Tseng Shang- Yuan	Mo the r- So n	

April 30, 2023

Director	Taiwan	Luo Cai- Ren	Male 61~70	2021.8.4	3	2021.8.4	10,754	0.00%	10,754	0.00%	5,412,000	1.81%	0	0%	Department of Marketing and Materials Management ,Newark College of Engineering	Chairman, Zhengxin Rubber (China)	Non e	None	No ne
Director	Taiwan	Ding- Sheng Investmen t Co., Ltd. Rep.: Tseng Hui-Juan	Female 61~70	2021.8.4	3	2012.6.28	7,314,925 997,767	2.45% 0.33%	7,314,925 997,767	2.45% 0.33%	1,218	0.00%	0	0%	Graduated from Accounting & Statistics Department of Holy Savior High School	Head of Finance Management Division of the Company (Retired on December 31, 2022)	Dire	Tseng Song-	Sist er- Bro the r
Director	Taiwan	Ding- Hung Investmen t Co., Ltd. Rep.: Zheng Wen- Xiang	Male 61~70	2021.8.4	3	2012.6.28	390,022 366,240	0.13% 0.12%	390,022 366,240	0.13% 0.12%	0	0%	0	0%	Graduated from Institute MBA, Dayeh University	<ol> <li>Vice President of Marketing Affairs Department and Spokesperson of the Company</li> <li>Concurrently taking roles at affiliates of the Company. See P. 170 for details.</li> </ol>	Non e	None	No ne
Director	Taiwan	Ding- Hung Investmen t Co., Ltd. Rep.: Yuan Qi- Bin	Male 61~70	2021.8.4	3	2012.6.28	390,022 140,184	0.13% 0.05%	390,022 140,184	0.13% 0.05%	151	0.00%	0	0%	Graduated from Institute MBA, Dayeh University	<ol> <li>Vice President of Production Management Center of the Company</li> <li>Concurrently taking roles at affiliates of the Company. See P. 170 for details.</li> </ol>	Non e	None	No ne

Director	Taiwan	Ding- Hung Investmen t Co., Ltd. Rep.: Lai Ru- Ding	Male 51~60	2021.8.4	3	2018.6.26	390,022 133,763	0.13% 0.04%	390,022 133,763	0.13% 0.04%	0	0.00%	0	0%	Graduated from Institute MBA, Dayeh University	<ol> <li>Vice President of Manufacturing Affairs Department of the Company</li> <li>Concurrently taking roles at affiliates of the Company. See P. 170 for details.</li> </ol>	Non e	None	No ne
Director	Taiwan	Ding- Hung Investmen t Co., Ltd. Rep.: Tseng Ching- Cheng	Male 51~60	2021.8.4	3	2021.8.4	390,022 108,789	0.13% 0.04%	390,022 108,789	0.13% 0.04%	0	0%	0	0%	Graduated from Power Div., Mechanical Engineering Dept. 2-Year Program, Nanya Institute of Technology	Vice President of Domestic Sales Department of the Company	Non e	None	No ne
Indepen d e n t Director	Taiwan	Chen Shui- Jin	Male 51~60	2021.8.4	3	2015.6.22	0	0.00%	0	0.00%	0	0%	0	0%	Master, Graduate School of Business Administrati on, National Chung Cheng University	Chief Accountant, Yuan-Sheng CPA Firm	Non e	None	No ne
Indepen d e n t Director	Taiwan	Chen Jian- Nan	Male 61~70	2021.8.4	3	2015.6.22	0	0.00%	0	0.00%	0	0%	0	0%	Master of Design, UCLA, University of California, Los Angeles	Associate Professor, Department of Industrial Design, Chaoyang University of Technology	Non e	None	No ne

Indeper d e n Directo	Taiwan	Tsai Wu- Ying	Male 61~70	2021.8.4	3	2003.6.26	1,564,450	0.52%	1,564,450	0.52%	25,539	0.01%	0	Graduated from Department of Computer Science, Feng Chia University	Chiarman, Fu-Chian Tire Co., Ltd.	Non e	None	No ne
Indeper d e n Directo	Taiwan	Lei Shin- Jung	Female 41~50	2021.8.4	3	2021.8.4	0	0.00%	0	0.00%	0	0%	0	Graduated from Department of Information Management 5-Year Program, Tatung Institute of Commerce	Supervisor of Engineering Department, E-Tech Ltd.	Non e	None	No ne

Note 1: A Institutional Shareholder shall be listed respectively by Name of Institutional Shareholder and its Representative (Name of Institutional Shareholder shall be noted where the person is a representative to a Institutional Shareholder), with the following Table 1-1 entered.

Note 2: Please enter the actual age, which can be expressed by intervals e.g. 41~50 yo or 51~60 yo.

Note 3: Please indicate the date the person first assumed as a director or an independent director of the Company. Indicate the circumstances of interruption, if any.

Note 4: The title and responsible position of a certified public accountant firm or affiliate shall be specified if the experience related to the current position has been held during the previous disclosure period.

Note 5: Where the Chairman of the Board of Directors and the President or person of an equivalent post (the highest level manager) of the Company are the same person, in spousal relationship, or is a relative within the first degree of kinship, the reason for, reasonableness, necessity thereof, and the measures adopted in response thereto (such as increasing the number of independent director seats, and more than half of all directors must not concurrently serve as employees or managers) must be disclosed:

The chairman of the Company is a relative of the 1<sup>st</sup> degree of kinship with the President to improve the operating efficiency and execution of decision-making; however, in order to implement corporate governance, the Company has established independent directors with number of seats on statutory basis to enhance the functions of the Board of Directors and strengthen the supervision function.

Concrete measures currently adopted by the Company are as follows:

(1) The current four independent directors have expertise in the fields of Financial Accounting, Product Design, Business Administration, and Information System, and can effectively play their supervisory functions.

(2) The Company has arranged directors' participations in professional courses of external organizations such as Taiwan Corporate Governance Association to enhance the effectiveness of the Board of Directors.

(3) Independent directors may fully discuss and make recommendations for the Board of Directors in various functional committees to implement corporate governance.

(4). More than half of the directors of the Board of Directors do not concurrently serve as employees or managers.

(1) 1-1 Information of Directors and Independent Directors – Major Shareholder(s) of the Company's Institutional Shareholders:

		April 30, 2023
Name of Institutional Shareholder (Note 1)	Major Shareholder(s) of Institutional Shareholder (Note 2)	Shareholding Percentage
Ding-Hung Investment Co., Ltd.	Tseng-Lu Min-Hua	73.75%
	Tseng Song-Zhu	16.75%
Ding-Sheng Investment Co., Ltd.	Tseng Song-Ling	94.40%
	Changhua County Private Ai-Lian Social Welfare & Charity Foundation Representative: Tseng Song-Ling	4.80%

Note 1: Where a director or an independent director is an institutional shareholder, name of institutional shareholder shall be entered.

Note 2: Enter Name of Major Shareholder(s) of Institutional Shareholder (w/ Top-10 Shareholding) and their shareholding ratios. The following table 1-2 shall also be entered when the Major Shareholder is a corporate.

Note 3: Where the institutional shareholder is not a company or an organization, the shareholder name(s) and shareholding percentage(s) required to be disclosed above is (are) the name(s) and contribution/donation percentage(s) by contributor(s) or donor(s) (reference with queries of Judicial Yuan announcement); add note "deceased" if a donor has passed away.

1-2 Information of Directors and Independent Directors – Major shareholders of the Company's Major Institutional Shareholders:

		April 30, 2023
Name of Institutional Shareholders (Note 1)	Contributor/Donor (Note 3)	Contribution/ Donation Percentage
Changhua County Private Ai- Lian Social Welfare & Charity Foundation Representative: Tseng Song-Ling	Tseng Song-Ling	100%

Note 1: Where a major shareholder of the Company's major institutional shareholders is a corporate, name of institutional shareholder shall be entered. Note 2: Enter Name of Major Shareholder(s) of Institutional Shareholder (w/ Top-10 Shareholding) and their shareholding ratios.

Note 3: Where the institutional shareholder is not a company or an organization, the shareholder name(s) and shareholding percentage(s) required to be disclosed above is (are) the name(s) and contribution/donation percentage(s) by contributor(s) or donor(s) (reference with queries of Judicial Yuan announcement); add note "deceased" if a donor has passed away.

Criteria Name	Professional Qualifications and Experience (Note 1)	Independence (Note 2)	Number of Other Public Companie s in Which the Individual is Concurre ntly Serving as an Independ ent Director
	<ol> <li>13th Executives Program, MBA Program, National Chengchi University</li> <li>Chairman of the Company</li> <li>President of the Company (Relieved office on February 1, 2023)</li> <li>Chairman of Taiwan Bicycle Association</li> <li>Is equipped with work experience, professional know-how and skills related to business administration as required in businesses of the Company</li> <li>Does not meet any of the circumstances prescribed in subparagraphs of Article 30 of the Company Act.</li> </ol>	Not Applicable	0
Tseng Song- Ling	<ol> <li>MBA Program of Long Island University, New York, USA</li> <li>Chairman, Ding-Sheng Investment Co., Ltd.</li> <li>Director, Cheng Shin Rubber Industry Co., Ltd.</li> <li>Is equipped with work experience, professional know-how and skills related to business administration as required in businesses of the Company</li> <li>Does not meet any of the circumstances prescribed in subparagraphs of Article 30 of the Company Act</li> </ol>		0

### (1) 2. Disclosure on Professional Qualifications of Directors and Independence of Independent Directors:

		-
	1. Chairman, Ding-Hung Investment	
	Co., Ltd.	
	2. Is equipped with work experience,	
	professional know-how and skills	
Tseng-Lu	related to business administration	
Min-Hua	as required in businesses of the	0
	Company	
	3. Does not meet any of the	
	circumstances prescribed in	
	subparagraphs of Article 30 of the	
	Company Act	
	1. Bachelor of Marketing and	
	Materials Management, Connecticut	
	Institution of Technology (US)	
	2. Chairman, Cheng Shin/MAXXIS	
	Group	
	3. Chairman, Cheng Shin Rubber	
	(China) Limited	
Luo Cai-Ren	4. Is equipped with work experience,	0
	professional know-how and skills	0
	related to business administration as	
	required in businesses of the	
	Company	
	5.Does not meet any of the	
	circumstances prescribed in	
	subparagraphs of Article 30 of the	
	Company Act	
	1. Head of Finance Management	
	Division of the Company (Retired	
	on December 31, 2022)	
Ding-Sheng	2. Is equipped with work experience,	
Investment	professional know-how and skills	
Co., Ltd.	related to finance/accounting as	0
Rep.: Tseng	required in businesses of the	0
Hui-Juan	Company	
i iui-juaii	3.Does not meet any of the	
	circumstances prescribed in	
	subparagraphs of Article 30 of the	
	Company Act	
	1. Graduated from Institute MBA,	
	Dayeh University	
	2. Vice President of Marketing Affairs	
	Department and Spokesperson of	
Ding Hung	the Company	
Ding-Hung Investment	3. Is equipped with work experience,	
	professional know-how and skills	0
Co., Ltd. Pop : Zhong	related to marketing management as	U
Rep.: Zheng	required in businesses of the	
Wen-Xiang	Company	
	4.Does not meet any of the	
	circumstances prescribed in	
	subparagraphs of Article 30 of the	

	1 Car last 1 farm Leatherts MDA	
	1. Graduated from Institute MBA,	
	Dayeh University	
	2. Vice President of Production	
Ding-Hung	Management Center of the	
Investment	Company	
Co., Ltd.	3. Is equipped with work experience,	
Ding-Hung	professional know-how and skills	0
Investment	related to production management/	-
Co., Ltd Rep.:	logistics management as required in	
Yuan Qi-Bin	businesses of the Company	
ruun Qr biit	4. Does not meet any of the	
	circumstances prescribed in	
	subparagraphs of Article 30 of the	
	Company Act	
	1. Graduated from Institute MBA,	
	Dayeh University	
	2. Vice President of Manufacturing	
	Affairs Department of the Company	
Ding-Hung	3. Is equipped with work experience,	
Investment	professional know-how and skills	
Co., Ltd.	related to industrial engineering/	0
Rep.: Lai Ru-	production management as required	
Ding	in businesses of the Company	
0	4. Does not meet any of the	
	circumstances prescribed in	
	subparagraphs of Article 30 of the	
	Company Act	
	1. Graduated from Power Div.,	
	Mechanical Engineering Dept. 2-	
	Year Program, Nanya Institute of	
	Technology	
	2. Vice President of Domestic Sales	
	Department of the Company	
Ding-Hung	3. Is equipped with work experience,	
Investment	professional know-how and skills	
Co., Ltd.	related to production	0
Rep.: Tseng	management/marketing	
Ching-Cheng	management as required in	
	businesses of the Company	
	4.Does not meet any of the	
	circumstances prescribed in	
	subparagraphs of Article 30 of the	
	Company Act	

Chen Jin	Shui-	<ol> <li>Has obtained certification as CPA and is equipped with work experience, professional know-how and skills related to finance and accounting as required in businesses of the Company</li> <li>Does not meet any of the</li> </ol>	All independent directors meet the following independence criteria: 1. The independent director, including the independent director himself/herself, his/her spouse, or relatives within 2nd degree of kinship does not serve as director, supervisor or employee of the Company	3
		circumstances prescribed in subparagraphs of Article 30 of the Company Act	or its affiliates. 2. For number of the Company's shares held by	
Chen Nan	Jian-	<ol> <li>Master of Design, UCLA, University of California, Los Angeles</li> <li>Associate Professor, Department of Industrial Design, Chaoyang University of Technology</li> <li>Has qualification as an associate professor from related departments in universities and colleges and is equipped with work experience and skills related to product design and academic profession as required in businesses of the Company</li> <li>Does not meet any of the circumstances prescribed in subparagraphs of Article 30 of the</li> </ol>	the independent director, together with those held by the director's spouse or minor children as well as their ratios, please refer to Page 15 "Information of Directors and Independent Directors". No director holds more than 1 percent of the Company's outstanding shares or is a top 10 shareholders. 3. Does not serve as director, supervisor or employee at a company having specific relations with the	0
Tsai Ying	Wu-	Company Act 1. Chairman, Fu-Chian Tire Co., Ltd. 2. Is equipped with work experience, professional know-how and skills related to business administration as required in businesses of the Company 3. Does not meet any of the circumstances prescribed in subparagraphs of Article 30 of the Company Act	Company. 4. Does not perform any service concerning commerce, law, finance, or accounting to the Company or its affiliates and does not receive any compensation incurred by such services from the Company or its affiliates.	0

circumstances prescribed in subparagraphs of Article 30 of the	Lei Shin-Jung	<ol> <li>Graduated from Department of Information Management 5-Year Program, Tatung Institute of Commerce</li> <li>Supervisor of Engineering Department, E-Tech Ltd.</li> <li>Is equipped with work experience, professional know-how and skills related to information system as required in businesses of the Company</li> <li>Does not meet any of the</li> </ol>	0
Company Act		Company 4. Does not meet any of the circumstances prescribed in subparagraphs of Article 30 of the	

Note 1: Professional Qualifications and Experience: specify Professional Qualifications and Experience of each director and independent director. Where the individual is a member of the audit committee and is with expertise in accounting or finance, his/her accounting or financial background and related working experiences as well as descriptions on the circumstances under Article 30 of the Company Act shall be specified.

Per Article 30 of the Company Act, a person who is under any of the following circumstances shall not act as a manager of a company. If he has been appointed as such, he shall certainly be discharged:

- 1. Having committed an offence as specified in the Statute for Prevention of Organizational Crimes and subsequently convicted of a crime, and has not started serving the sentence, has not completed serving the sentence, or five years have not elapsed since completion of serving the sentence, expiration of the probation, or pardon;
- 2. Having committed the offence in terms of fraud, breach of trust or misappropriation and subsequently convicted with imprisonment for a term of more than one year, and has not started serving the sentence, has not completed serving the sentence, or two years have not elapsed since completion of serving the sentence, expiration of the probation, or pardon;
- 3. Having committed the offense as specified in the Anti-corruption Act and subsequently convicted of a crime, and has not started serving the sentence, has not completed serving the sentence, or two years have not elapsed since completion of serving the sentence, expiration of the probation, or pardon;
- 4. Having been adjudicated bankrupt or adjudicated of the commencement of liquidation process by a court, and having not been reinstated to his rights and privileges;
- 5. Having been dishonored for unlawful use of credit instruments, and the term of such sanction has not expired yet; or
- 6. Having no or only limited disposing capacity.
- 7. Having been adjudicated of the commencement of assistantship and such assistantship having not been revoked yet.
- Note 2: Independent Directors shall be specified with the descriptions on compliance with Independence Criteria, which is composed of whether the independent director including the independent director himself/herself, his/her spouse, or relatives within 2nd degree of kinship serves as director, independent director or employee of the Company or its affiliates; number of the Company's shares held by the independent director, together with those held by the independent director's spouse or relatives within 2nd degree of kinship (or under the names of other parties) as well as their ratios; whether the independent director serves as director, independent director or employee of the Company or a company with specific relations to the Company (refer to Article 3, Paragraph 1, Subparagraphs 5~8 of "Regulations Governing Appointment of Independent Directors and Compliance Matters for Public Companies"); amount of compensation received for provision or services concerning commerce, law, finance, accounting, or others to the Company or its affiliates in the most recent two years.

#### (1) 3. Diversification and Independence of the Board of Directors:

The nomination system is adopted in the selection of Board of Directors members, and acceptance, public announcement and other matters for compliance with respect to candidate nomination shall be handled in accordance with relevant regulations. The nomination for members of the Company's directors are handled via a rigorous selection process in consideration of the director's diverse backgrounds, professional abilities and experiences as well as his/her ethics and conducts. Currently, 13 seats have been furnished in the Company's Board of Directors, of which contains 3 female directors. The diverse background of directors include work experiences, academic background and professional knowledge in various fields; among the 13 directors include a total of 4 independent directors, accounting for 31% of all directors. In the future, the Company will continue to stress on the diversification criteria including gender, age, nationality and culture. It is advisable that the female directors account for one-third of all directors.

For circumstances of spousal relationship or relationship within 2<sup>nd</sup> degree of kinship among directors, please refer to "Information of Directors and Independent Directors" on Page 15. 9 out of 13 directors do not have spousal relationship or relationship within 2<sup>nd</sup> degree of kinship with other directors, indicating the sufficient independence of the Company's Board of Directors.

Core	e Diversity Items	Resis Composition							Industrial Experience and							
		Basic Composition							Professional Capabilities							
Director Title/	Name															
Title	Name	Nationality	Gender	Age	Professional Background	Concurrently Serve as an Employee of the Company	Ability to make Judgments about Operations	Accounting and Financial Analysis Ability	Business Management Ability	Crisis Management Ability	Knowledge of the Industry	International Market Perspective	Leadership Ability	Decision-Making Ability		
Chairman (Note: 1)	Tseng Song-Zhu	Taiwan	Male	61~70	Business Administration	$\checkmark$	$\checkmark$	$\checkmark$	$\checkmark$	$\checkmark$	$\checkmark$	$\checkmark$	$\checkmark$	$\checkmark$		
Director	Tseng Song-Ling	Taiwan	Male	51~60	Business Administration		$\checkmark$	$\checkmark$	$\checkmark$	$\checkmark$	$\checkmark$	$\checkmark$	$\checkmark$	$\checkmark$		
Director	Tseng-Lu Min- Hua	Taiwan	Female	61~70	Business Administration		$\checkmark$	$\checkmark$	$\checkmark$	$\checkmark$	$\checkmark$	$\checkmark$	$\checkmark$	$\checkmark$		
Director	Luo Cai-Ren	Taiwan	Male	61~70	Business Administration		$\checkmark$	$\checkmark$	$\checkmark$	$\checkmark$	$\checkmark$	$\checkmark$	$\checkmark$	$\checkmark$		
Director (Note:	Ding-Sheng Investment Co., Ltd. Rep.: Tseng Hui-Juan	Taiwan	Female	61~70	Finance/Accounting	~	~	~	~	~	~	~	~	~		
Director	Ding-Hung Investment Co., Ltd. Rep.: Zheng Wen- Xiang	Taiwan	Male	61~70	Marketing Management	~	~	~	~	~	~	~	$\checkmark$	~		

Fulfillment of Member Diversification in the Board of Directors is as follows:

Director	Ding-Hung Investment Co., Ltd. Rep.: Yuan Qi-Bin	Taiwan	Male	61~70	Production Management/ Logistics Management	~	~		~	~	~	~	~	~
Director	Ding-Hung Investment Co., Ltd. Rep.: Lai Ru-Ding	Taiwan	Male	51~60	Industrial Engineering/ Production Management	~	~		~	~	~	~	~	~
Director	Ding-Hung Investment Co., Ltd. Rep.: Tseng Ching- Cheng	Taiwan	Male	61~70	Production Management/ Marketing Management	$\checkmark$	~		~	~	$\checkmark$	~	$\checkmark$	$\checkmark$
Independent Director	Chen Shui-Jin	Taiwan	Male	51~60	Finance/Accounting		$\checkmark$							
Independent Director	Chen Jian-Nan	Taiwan	Male	61~70	Product Design/ Academic Profession		~		~	~	$\checkmark$	~	$\checkmark$	~
Independent Director	Tsai Wu-Ying	Taiwan	Male	61~70	Business Administration		$\checkmark$							
Independent Director	Lei Shin-Jung	Taiwan	Female	41~50	Business Administration		$\checkmark$		$\checkmark$	$\checkmark$	$\checkmark$	$\checkmark$	$\checkmark$	$\checkmark$

Note 1: The Chairman Tseng Song-Zhu concurrently served as President, whose office was relieved on February 1, 2023.

Note 2: The Director Tseng Hui-Juan concurrently served as the Head of Finance Management Division of the Company and announced her retirement on December 31, 2022.

(2) Information of Directors, Independent Directors, President, Vice Presidents, Associate Managers, and Supervisors of Departments and Branches:

													1.	хртп 30, 2	020	
Title (Note 1)	Nationalit y	Name	Date Elected (Assumed)	Gender	Shares	ares Held Held by Spouse or ur		und	Shares Held under Nominees Main Experience (Education Background)		Roles Concurrently Taken in Other	Manag Spousal I Relation Degre	ship or nin 2 <sup>nd</sup>	ks (Note		
			()		Shares	Shareholdin g Ratio	Shares	Sharehold ing Ratio	Shares	Shareho Iding Ratio		Companies	Title	Name	Relatio n	3)
President (Note 4)	Taiwan	Tseng Song- Zhu	1994.09.01	Male	48,664,715	16.28%	8,900,819	2.98%	0	0%	13th MBA Program for Entrepreneur, National Chengchi University	Concurrently taking roles at affiliates of the Company. See P. 170 for details.	President (Note 4)	Tseng Shang- Yuan	Father -Son	
President (Note 4)	Taiwan	Tseng Shang- Yuan	2023.02.01	Male	7,606,000	2.54%	600,000	0.20%	0	0%	Master of Marketing Management, University of La Verne (California, US)	Concurrently taking roles at affiliates of the Company. See P. 170 for details.	President (Note 4)	Tseng Song- Zhu	Father -Son	
V i c e President	Taiwan	Zheng Wen- Xiang	1998.05.01	Male	366,240	0.12%	0	0%	0	0%	Graduated from Institute MBA, Dayeh University	<ol> <li>Spokesperson of the Company.</li> <li>Concurrently taking roles at affiliates of the Company. See P. 170 for details.</li> </ol>	None	None	None	
V i c e President	1 2111/201	Yuan Qi-Bin	2004.01.01	Male	140,184	0.05%	151	0.00%	0	0%	Graduated from Institute MBA, Dayeh University	None	None	None	None	

April 30, 2023

V i c e President	Taiwan	Lai Ru- Ding	2007.09.01	Male	133,763	0.04%	0	0%	0	0%	Graduated from Institute MBA, Dayeh University	Concurrently taking roles at affiliates of the Company. See P. 170 for details.	None	None	None
V i c e President	Taiwan	Tseng Ching- Cheng	2012.05.01	Male	108,789	0.04%	0	0%	0	0%	Graduated from Power Div., Mechanical Engineering Dept. 2-Year Program, Nanya Institute of Technology	None	None	None	None
Associate Manager	1 2134/21	Li Bo- Lin	2002.06.01	Male	23,938	0.01%	0	0%	0	0%	Graduated from Department of	None	None	None	None
Associate Manager	Taiwan	Lai Tong- Sha	2010.05.01	Male	3,042	0%	1,207	0.00%	0	0%	Graduated from Department of Mechanical	Concurrently taking roles at affiliates of the Company. See P. 170 for details.	None	None	None

Associate Manager	Taiwan	Chang Zheng- Yong	2010.05.01	Male	20,075	0.01%	0	0%	0	0%	Graduated from Department of English, National Chengchi University	None	None	None	None
Associate Manager		Wu Yu-Fan	2010.05.01	Male	1,000	0%	415	0.00%	0	0%	Industrial Design, Da Yeh University	None	None	None	None
Associate Manager	Taiwan	Wu Min- Fang	2012.09.01	Male	3,788	0%	0	0%	0	0%	Graduated from Department of Mechanics, Lunghwa Institution of Technology	None	None	None	None
Associate Manager	Taiwan	Chang Wen- Jie	2014.10.01	Male	11,000	0%	45	0.00%	0	0%	Graduated from Department of Industrial Management, National Cheng Kung University	Concurrently taking roles at affiliates of the Company. See P. 170 for details.	None	None	None
Associate Manager (Note 5)	Taiwan	Tang Jia- Hung	2016.08.16	Male	2,000	0%	0	0.00%	0	0%	Graduated from Department of Electrical Engineering, Shu-Te Institution of Technology	Concurrently taking roles at affiliates of the Company. See P. 170 for details.	None	None	None

Associate Manager	Taiwan	Tsai Wei- Sheng	2018.10.01	Male	2,100	0%	0	0%	0	0%	Graduated from Department of Industrial Engineering, Da Yeh University	Concurrently taking roles at affiliates of the Company. See P. 170 for details.	None	None	None	
Associate Manager	Latwan	Liu Ming- Gen	2021.09.01	Male	1,000	0%	105	0%	0	0%	Graduated from Department of Public Finance, Feng Chia University	Concurrently taking roles at affiliates of the Company. See P. 170 for details.	None	None	None	
Associate Manager (Note 6)	Taiwan	Shih Qi- Xiang	2022.06.01	Male	3,000	0%	0	0%	0	0%	National Chin- Yi University of Technology	(Note 6)	None	None	None	
Associate Manager (Note 7)	Taiwan	Shih Wen- Lin	2023.01.01	Male	2,000	0%	0	0%	0	0%	Graduated from Department of Mechanical Engineering, Kaohsiung Institute of Technology	None	None	None	None	

Note 1: The information herein shall encompass the disclosure of President, Vice President, Associate Manager, and Supervisors of Departments and Branches, as well as the roles at the level equivalent to President, Vice President or Associate Manager, regardless of the role.

Note 2: The title and responsible position of a certified public accountant firm or affiliate shall be specified if the experience related to the current position has been held during the previous disclosure period.

Note 3: Where the President or person of an equivalent post (the highest-level manager) of the Company concurrently serves as the Chairman, in spousal relationship, or is a relative within the first degree of kinship, the reason for, reasonableness, necessity thereof, and the measures adopted in response thereto (such as increasing the number of independent director seats, and more than half of all directors must not concurrently serve as employees or managers) must be disclosed:

The chairman of the Company is a relative of the 1st degree of kinship with the President to improve the operating efficiency and execution of decision-making; however, in order to implement corporate governance, the Company has established independent directors with number of seats on statutory basis to enhance the functions of the Board of Directors and strengthen the supervision function.

Concrete measures currently adopted by the Company are as follows:

(1) The current four independent directors have expertise in the fields of Financial Accounting, Product Design, Business Administration, and Information System, and can effectively play their supervisory functions.

(2) The Company has arranged directors' participations in professional courses of external organizations such as Taiwan Corporate Governance Association to enhance the effectiveness of the Board of Directors.

(3) Independent directors may fully discuss and make recommendations for the Board of Directors in various functional committees to implement corporate governance.

(4) More than half of the directors of the Board of Directors do not concurrently serve as employees or managers.

Note 4: Mr. Tseng Song-Zhu was relieved from the position of President on February 1, 2023, with Mr. Tseng Shang-Yuan assumed office as successor on the same date. Note 5: The Associate Manager Tang Jia-Hung announced his retirement on February 28, 2023.

Note 6: The Associate Manager Shih Qi-Xiang assumed office on June 1, 2022, and assumed the role of Vice President at MERIDA Bicycle (Shandong) Co., Ltd. from February 1, 2023.

Note 7: The Associate Manager Shih Wen-Lin assumed office on January 1, 2023.

(3) Compensations Paid to General Directors, Independent Directors, President and Vice Presidents, etc. in the Most Recent Year:

1. Compensations to General Directors and Independent Directors:

				Dire	ectors' C	ompens	ations			Proportion of		C	Compensa	tions Re	ceived b	y Concu	ırrent Er	nployee	S	Proportion of the Sum		ut of
Title	Name	Reward (A) (Note 2)		Pension(B)		Directors' Remuneration (C)(Note 3)		Exper Profes Practi Not	sional ce(D)(	the Sum of A to D on Profit after Tax (Note 10)		Salary, Bonus, and Special Allowances (E) (Note 5)		Pension(F)		Employees' Remuneration(G) (Note 6)				of A to G on Profit after Tax (Note 10)		Receipt of Compensation from Reinvestment Business out of Subsidiaries or the Parent Company (Note 11)
		any	r Financial de 7)	any	1 Financial te 7)	any	All Companies in Financial Report (Note 7)	The Company	1 Financial te 7)	any	1 Financial te 7)	The Company	t Financial te 7)	The Company	1 Financial te 7)	The Company		All Companies in Financial Report (Note 7)		any	Financial e 7)	isation from Re Parent Compe
		The Company	All Companies in Financial Report (Note 7)	The Company	All Companies in Financial Report (Note 7)	The Company			All Companies in Financial Report (Note 7)	The Company	All Companies in Financial Report (Note 7)		All Companies in Financial Report (Note 7)		All Companies in Financial Report (Note 7)	Cash Amount	Stock Amount	Cash Amount	Stock Amount	The Company	All Companies in Financial Report (Note 7)	Receipt of Compensation from Reinvestment B Subsidiaries or the Parent Company (Note 11)
Director	Tseng Song-Zhu	0	0	0	0	33,329	33,329	1,195	1,195	34,524 1.02%	34,524 1.02%	2,862	2,862	0	0	4,355	0	4,355	0	41,741 1.23%	41,741 1.23%	None
Director	Ding- Hung Investmen t Co., Ltd.	0	0	0	0	44,438	44,438	0	0	44,438 1.31%	44,438 1.31%	0	0	0	0	0	0	0	0	44,438 1.31%	44,438 1.31%	None
Director	Tseng Song-Ling																					
Director	Tseng-Lu Min-Hua	0	0	0	0	44,436	44,436	635	635	45,071 1.33%	45,071 1.33%	12,684	12,684	0	0	16,515	0	16,515	0	74,270 2.19%	74,270 2.19%	None
Director	Luo Cai- Ren																					

Unit: NT\$ thousand

	Ding- Hung Investmen t Co., Ltd. Rep.: Zheng Wen-																					
Director	Xiang Yuan Qi- Bin Lai Ru- Ding Tseng																					
	Ching- Cheng																					
D'	Ding- Sheng																					
Director	Investmen t Co., Ltd.																					
	Ding- Sheng Investmen																					
Director	t Co., Ltd. Rep.: Tseng Hui-Juan																					
Independ ent Director																						
Independ ent Director	Chen Jian- Nan	3,600	3,600	0	0	0	0	270	270	3,870 0.11%	3,870 0.11%	0	0	0	0	0	0	0	0	3,870 0.11%	3,870 0.11%	None
Independ ent Director	Tsai Wu- Ying																					

Indepen ent Directo	Lei Shin- Jung											
	<ol> <li>Please specify the payment policy, system, standards, and structure of independent directors' remuneration, as well as correlation with the amount of remuneration according to the responsibilities, risks, time invested and other factors:</li> </ol>											
In	The payment of the remuneration of independent directors of the Company pursuant to Article 34 "Regulations Governing Payment of Remunerations to Directors" of the Articles of Incorporation, along with the assessment of the Company's annual revenue, total assets and its responsibilities, risks, investment time, and other factors as well as reference to standards of the same industry and is approved by the Board of Directors to ensure the reasonableness of the salary.											
	emuneration received by the directors of the Company in the most recent year for the services (e.g. non-employee consultant for the Company/All Companies in Financial rt/Reinvestment Business, etc.) other than as disclosed in the above table: None.											

\*Please enter respective entries the information with respect to directors (who are non-independent general directors) and independent directors.

		Name o	of Director			
Brackets of Remuneration Received	Remunera	e First Four ition Items +C+D)	Sum of First Seven Remuneration Items (A+B+C+D+E+F+G)			
by Directors of the Company	The Company (Note 8)	All Companies in Financial Report (I) (Note 9)	The Company (Note 8)	All Companies in Financial Report (I) (Note 9)		
Lower than NT\$1,000,000	Chen Shui-Jin (Ind. Director), Chen Jian-Nan (Ind. Director), Tsai Wu- Ying (Ind. Director), and Lei Shin-Jung (Ind. Director)	Director), Chen Jian-Nan (Ind.	Chen Shui-Jin (Ind. Director), Chen Jian- Nan (Ind. Director), Tsai Wu-Ying (Ind. Director), and Lei Shin-Jung (Ind. Director)	Chen Shui-Jin (Ind. Director), Chen Jian- Nan (Ind. Director), Tsai Wu-Ying (Ind. Director), and Lei Shin-Jung (Ind. Director)		
NT\$1,000,000 (incl.) ~ NT\$2,000,000						
NT\$2,000,000 (incl.) ~ NT\$3,500,000			Tseng Hui-Juan	Tseng Hui-Juan		
NT\$3,500,000 (incl.) ~ NT\$5,000,000						
NT\$5,000,000 (incl.) ~ NT\$10,000,000			Zheng Wen-Xiang, Yuan Qi-Bin, Lai Ru- Ding, and Tseng Ching-Cheng	Zheng Wen-Xiang, Yuan Qi-Bin, Lai Ru- Ding, and Tseng Ching-Cheng		
NT\$10,000,000 (incl.) ~ NT\$15,000,000	Tseng Song-Ling, Tseng-Lu Min-Hua, Luo Cai-Ren, and Ding-Sheng Investment Co., Ltd.	Tseng Song-Ling, Tseng-Lu Min-Hua, Luo Cai-Ren, and Ding-Sheng Investment Co., Ltd.	Tseng Song-Ling, Tseng-Lu Min-Hua, Luo Cai-Ren, and Ding-Sheng Investment Co., Ltd.	Tseng Song-Ling, Tseng-Lu Min-Hua, Luo Cai-Ren, and Ding-Sheng Investment Co., Ltd.		
NT\$15,000,000 (incl.) ~ NT\$30,000,000						
NT\$30,000,000 (incl.) ~ NT\$50,000,000	Tseng Song-Zhu, and Ding-Hung Investment Co., Ltd.	Tseng Song-Zhu, and Ding-Hung Investment Co., Ltd.	Tseng Song-Zhu, and Ding-Hung Investment Co., Ltd.	Tseng Song-Zhu, and Ding-Hung Investment Co., Ltd.		
NT\$50,000,000 (incl.) ~ NT\$100,000,000						
NT\$100,000,000 and over						
Total	10	10	15	15		

#### Table of Remuneration Brackets

Note 1: The names of directors should be listed separately (A corporate shareholder shall be listed respectively by Name of Corporate Shareholder and its Representative) and the amounts paid should be disclosed in summaries. If a director is concurrently the President or a Vice President, this table and the following table **2.** shall be entered additionally.

Note 2: Refers to compensations (incl. Directors' Salary, Special Disbursement for Role, Severance Pay, Various Bonuses, Incentive, etc.) received by a director in the most recent year.

Note 3: Refers to the directors' remuneration distributed by the Board of Directors in the most recent year.

Note 4: Refers to expenses of professional practice (incl. Transportation Allowance, Special Allowance, Various Allowances, Dormitory, Company Car or Provisions of Other Physical Items) received by a director in the most recent year.

In the case of the provision of housing, motor vehicles and other means of transport or for personal expenses, the nature and cost of the assets, rent, fuel and other payments actually or at fair market prices provided shall be disclosed. In addition, if a driver has been assigned, please note the relevant compensation paid to the driver by the Company, which shall not be counted toward the remunerations. \*The Company assigns one Company Car for Chairman at the annual rent of NT\$1,160 Thousand.

Note 5: Refers to items including Salary, Special Disbursement for Role, Severance Pay, Various Bonuses, Incentive, Transportation Allowance,

Special Allowance, Various Allowances, Dormitory, Company Car or Provisions of Other Physical Items claimed by a director who concurrently serves as an employee (including concurrent roles of President, Vice President, other manager and employee) in the most recent year. In the case of the provision of housing, motor vehicles and other means of transport or for personal expenses, the nature and cost of the assets, rent, fuel and other payments actually or at fair market prices provided shall be disclosed. In addition, if a driver has been assigned, please note the relevant compensation paid to the driver by the Company, which shall not be counted toward the remunerations. In addition, salary expenses recognized under IFRS 2 "Share-based Payment" including acquisition of Employee Share Subscription Warrants, Restricted Stock Awards, and participation in shares subscriptions for cash capital increase shall be counted toward remunerations.

- Note 6: Where a director concurrently serves as an employee(Including President, Vice President, other manager and employee) and receives employee remuneration (including stock and cash) in the most recent year, the amount of employee remuneration distributed by the Board of Directors in the most recent year shall be disclosed; where the amount cannot be estimated, the proposed amount of distribution this year shall be calculated according to the proportion of the actual amount of distribution last year, and the part 3 of Appendix 1 shall be entered.
- Note 7: The total amount of various remunerations paid to directors of the Company (including the Company) in the consolidated report shall be disclosed.
- Note 8: The total amount of remuneration paid by the Company to each director shall be disclosed by the name of each director in the appropriate bracket.
- Note 9: The total amount of remuneration paid to each director of the Company by all companies (including the Company) in the consolidated report shall be disclosed, and the names of the directors shall be disclosed in the appropriate bracket.
- Note 10: After-tax net profit refers to the after-tax net profit as indicated in the Company's standalone or independent financial report for the most recent year.
- Note 11: a. This column shall clearly indicate the amount of remuneration received by a director of the Company in connection with the reinvestment business outside the subsidiaries or parent company (if none, please enter "None")
  - b. Where any director receives remuneration related to investments in a business other than a subsidiary or parent company, the remuneration received by the director the Company for investment in a business other than a subsidiary or parent company shall be incorporated into column I of the Table of Remuneration Brackets and the column name shall be changed to "Parent Company and All Re-investment Businesses".
  - c. Remuneration refers to the remuneration and compensations (including remuneration of employees, directors and supervisors) and expenses of professional practice paid to a director of the Company by serving as a director, independent director or manager of the reinvestment undertakings other than the subsidiaries of the Company or the parent company.
- \*The content of remunerations disclosed in this table is prepared under the concept in discrepancy from that of Income Tax Act; therefore, this table serves as information disclosure and may not be adopted as reference of taxation.

2. Compensations to the President and Vice Presidents: (in Summary with Disclosure of Names by Respective Brackets)

Unit:	NT\$	thousand
-------	------	----------

			ry (A) ote 2)	Pens	ion (B)	А	onus and Special Ilowance (C) Note 3)	Employ		uneration 4 D) te 4)	Amount	Items Profit	of Sum of A to D to after Tax (Note 8)	Remuneration Received from Reinvestment Business out of subsidies or from the Parent Company (Note 9)
Title	Name	pany	nies in Report 5)	pany	nies in Report 5)	npany	nies in Report 55)	The Co	ompany	All Cor in Fin Report		pany	nies in Report 2 5)	Remuneration Received from restment Business out of subs or from the Parent Company (Note 9)
		The Company	All Companies in Financial Report (Note 5)	The Company	All Companies in Financial Report (Note 5)	The Company	All Companies in Financial Report (Note 5)	Cash Amount	Stock Amount	Cash Amount	Stock Amount	The Company	All Companies in Financial Report (Note 5)	Remune Reinvestmen or from
President	Tseng Song- Zhu													
Vice President Vice President	Гseng Shang- Yuan Zheng Wen- Xiang	14 410	14 410		0	0	0	22.044		22.077	0	36,484	36,484	Neg
Vice President	Yuan Qi-Bin	14,418	14,418	0	0	0	0	22,066	0	22,066	0	1.08%	1.08%	None
Vice President	Lai Ru-Ding													
Vice President	Iseng Ching- Cheng													

\*Roles in equivalent level of President or Vice President [e.g. General Manager, CEO, Director (Officer) etc.] shall be disclosed, regardless of title.

	Names of President	and Vice Presidents
Brackets of Remuneration Received by the		All Companies in
President Vice Presidents of the Company	The Company (Note 6)	Financial Report (Note 7)
		(E)
Lower than NT\$1,000,000		
NT\$1,000,000 (incl.) ~ NT\$2,000,000		
NT\$2,000,000 (incl.) ~ NT\$3,500,000		
NT\$3,500,000 (incl.) ~ NT\$5,000,000		
	Tseng Song-Zhu, Tseng	Tseng Song-Zhu, Tseng
NT\$5,000,000 (incl.) ~ NT\$10,000,000	Shang-Yuan, Zheng Wen-	Shang-Yuan, Zheng Wen-
IN1\$5,000,000 (IICI.) IN1\$10,000,000	Xiang, Yuan Qi-Bin, Lai Ru-	Xiang, Yuan Qi-Bin, Lai Ru-
	Ding, Tseng Ching-Cheng	Ding, Tseng Ching-Cheng
NT\$10,000,000 (incl.) ~ NT\$15,000,000		
NT\$15,000,000 (incl.) ~ NT\$30,000,000		
NT\$30,000,000 (incl.) ~ NT\$50,000,000		
NT\$50,000,000 (incl.) ~ NT\$100,000,000		
NT\$100,000,000 and over		
Total	6	6

Note 1: The names of the president and vice presidents should be listed separately (A corporate shareholder shall be listed respectively by Name of Corporate Shareholder and its Representative) and the amounts paid should be disclosed in summaries. If a director is concurrently the president or a vice president, this table and the above table **1.** shall be entered additionally.

- Note 2: Salary, Special Disbursement for Role, and Severance Pay received by the president and vice presidents in the most recent year.
- Note 3: Enter the provision of Various Bonuses, Incentive, Transportation Allowance, Special Allowance, Various Allowances, Dormitory, Company Car and other physical items as well as the amount of other compensations received by the president and vice presidents in the most recent year. In the case of the provision of housing, motor vehicles and other means of transport or for personal expenses, the nature and cost of the assets, rent, fuel and other payments actually or at fair market prices provided shall be disclosed. In addition, if a driver has been assigned, please note the relevant compensation paid to the driver by the Company, which shall not be counted toward the remunerations. In addition, salary expenses recognized under IFRS 2 "Share-based Payment" including acquisition of Employee Share Subscription Warrants, Restricted Stock Awards, and participation in shares subscriptions for cash capital increase shall be counted toward remunerations.
- Note 4: Enter the amount of employees' remuneration (including stock and cash) approved by the Board of Directors to be distributed to the president and vice presidents in the most recent year. If the amount cannot be estimated, the proposed amount of this year will be calculated in proportion to the actual amount of distribution in the current year, and appended table 3 shall be entered otherwise. After-tax net profit refers to the after-tax net profit in the most recent year; where IFRS has been adopted, the after-tax profit shall refer to the after-tax net profit as indicated in the Company's standalone or independent financial report for the most recent year.
- Note 5: The total amount of various remunerations paid to the president and vice presidents of the Company (including the Company) in the consolidated report shall be disclosed.
- Note 6: The total amount of remuneration paid by the Company to the president and vice presidents shall be disclosed by the names of the president and vice presidents in the appropriate bracket.
- Note 7: The total amount of remuneration paid to the president and vice presidents of the Company by all companies (including the Company) in the consolidated report shall be disclosed, and the names of the president and vice presidents shall be disclosed in the

appropriate bracket.

- Note 8: After-tax net profit refers to the after-tax net profit in the most recent year; where IFRS has been adopted, the after-tax profit shall refer to the after-tax net profit as indicated in the Company's standalone or independent financial report for the most recent year.
- Note 9: a. This column shall clearly indicate the amount of remuneration received by the president or vice presidents of the Company in connection with the reinvestment business outside the subsidiaries or parent company (if none, please enter "None")
  - b. Where the president or a vice president receives remuneration related to investments in a business other than a subsidiary or parent company, the remuneration received by the president or a vice president the Company for investment in a business other than a subsidiary or parent company shall be incorporated into column E of the Table of Remuneration Brackets and the column name shall be changed to "Parent Company and All Re-investment Businesses".
  - c. Remuneration refers to the remuneration and compensations (including remuneration of employees, directors and supervisors) and expenses of professional practice paid to the president or a vice president of the Company by serving as a director, independent director or manager of the reinvestment undertakings other than the subsidiaries of the Company or the parent company.

\*The content of remunerations disclosed in this table is prepared under the concept in discrepancy from that of Income Tax Act; therefore, this table serves as information disclosure and may not be adopted as reference of taxation.

## 3. Names of Managers Engaged in Distribution of Employees' Remuneration and Distribution Status:

December 31, 2022 Unit: NT\$ thousand

	-				Unit: N	VT\$ thousand
	Title (Note 1)	Name (Note 1)	Stock Amount	Cash Amount	Total	Total Amount to Profit after Tax (%)
	President	Tseng Song- Zhu				
	Vice President	Tseng Shang- Yuan				
	Vice President	Zheng Wen- Xiang				
	Vice President	Yuan Qi- Bin				
	Vice President	Lai Ru- Ding				
	Vice President	Tseng Ching- Cheng				
Ma	Associate Manager (Note: 5)	ate er Lung-Jin				
Managers	Associate Manager	Li Bo-Lin	0	56,717	56,717	1.67%
S	Associate Manager	Lai Tong- Sha				
	Associate Manager	Chang Zheng- Yong				
	Associate	Wu Yu-				
	Manager	Fan				
	Associate	Wu Min-				
	Manager Associate	Fang Chang				
	Manager	Wen-Jie				
	Associate	Tang Jia-				
	Manager	Hung				
	Associate	Tsai Wei-				
	Manager	Sheng				
	Associate Manager	Liu Ming- Gen				
	Ŭ	Gen				

Associate	Shih Qi-		
Manager (Note: 6)	Xiang		

- Note 1: Independent names and titles should be disclosed; however, the distribution of profits can be disclosed by summary.
- Note 2: Refers to the amount of employee compensation (incl. stock and cash) approved by the Board of Directors to be distributed to managers in the most recent year. If the amount cannot be estimated, the proposed amount of this year will be calculated in proportion to the actual amount of distribution in the current year. After-tax net profit means the after-tax net profit of the most recent year; where IFRS has been applied, after-tax profit refers to the after-tax profit indicated in the most recent annual standalone or independent financial report.
- Note 3: Per 27 March 2003 Order Taiwan-Financial-Securities-III-Zi No. 0920001301 by the FSC, the scope of application for managers is as follows:
- (1) President and the role at equivalent level
- (2) Vice President and the role at equivalent level
- (3) Associate Manager and the role at equivalent level
- (4) Supervisor at Finance
- (5) Supervisor at Accounting
- (6) Other persons with rights to manage affairs for the Company or affix signing
- Note 4: Under the circumstances which the director, president or vice president of the Company receives employees' compensation (incl. stock and cash), this form shall be entered in addition to attached table **1**.
- Note 5: The Associate Manager announced Wang Lung-Jin announced his retirement on March 2, 2022  $\circ$
- Note 6: Associate Manager Shih Qi-Xiang assumed office on June 1, 2022.

- (4) Compare and describe the ratio of total remuneration to the Company's Directors, Independent Directors, President and Vice Presidents to net income by the Company and All Companies in the Consolidated Report in the most recent 2 years, and specify the Company's remuneration payment policy, standard and combination, and the relevance of procedure for determining remunerations to business performance and future risks:
  - 1. Analysis on the ratio of total remuneration to the Company's Directors, General Manager(s) and Assistant General Manager(s) to net income by the Company and All Companies in the Consolidated Report in the most recent 2 years:

Item/Year	2022	2021
Ratio of total remuneration to the Company's Directors, Independent Directors, President and Vice Presidents to net income	5.03%	5.05%

- 2. Policies, standards, and composition of remunerations paid, the process for determining remuneration, and its relevance with business performance and future risks:
  - (1) The payment of remuneration to directors of the Company shall be handled in accordance with Articles 32 and 34 of the Company's Articles of Incorporation. Regardless of the Company's operating profits or losses, the Company may provide remuneration to directors. The amount of remuneration shall be determined by the Board of Directors based on the director's level of participation in the Company's operations, contribution value, and the general level in the industry. In the case of company profits, apart from Independent Directors, an amount not exceeding 5% shall be allocated as director's compensation, with the actual allocation ratio being 2.6% per year. Therefore, Independent Directors of the Company receive a fixed remuneration on a monthly basis, and all Independent Directors do not receive variable remuneration, only reimbursement for actual attendance at meetings.

The payment of remuneration to directors of the Company shall be reviewed by the Remuneration Committee and submitted to the Board of Directors for approval, and reasonable remuneration shall be granted.

(2) The remuneration for the Company's supervisors (including the President and Vice President) mainly includes salaries, bonuses, and employee dividends, as well as allocations for retirement benefits and welfare benefits. The payment shall be handled in accordance with the Company's salary management regulations and related rules and regulations, taking into account the Company's operational performance, individual performance, achievement of strategic goals, and industry standards. After review by the Remuneration Committee and approval by the Board of Directors, reasonable remuneration shall be granted to motivate and retain talent and enhance the Company's competitiveness. In the event of significant risk events that could affect the Company's reputation, improper internal management, or misconduct by personnel, bonuses may be reduced or withheld.

## iii. Implementation of Corporate Governance

(1) Operation of Board of Directors:

The Board of Directors has convened <u>7 (A)</u> meetings in the most recent year, with the attendance by directors as follows:

Title	Name (Note 1)	Actual Attenda nce (B)	Frequen cy of Proxy Attenda nce	Attendance Rate (%) [B/A]	Remarks
Chair man	Tseng Song-Zhu	7	-	100%	
Director	Tseng Song-Ling	7	-	100%	
Director	Tseng-Lu Min- Hua	7	-	100%	
Director	Luo Cai-Ren	7		100%	
Director	Ding-Sheng Investment Co., Ltd. Rep.: Tseng Hui- Juan	7	-	100%	
Director	Ding-Hung Investment Co., Ltd. Rep.: Zheng Wen-Xiang	7	-	100%	
Director	Ding-Hung Investment Co., Ltd. Rep.: Yuan Qi- Bin	7	-	100%	
Director	Ding-Hung Investment Co., Ltd. Rep.: Lai Ru- Ding	6	1	86%	
Director	Ding-Hung Investment Co., Ltd. Rep.: Tseng Ching-Cheng	7	-	100%	
Indepen dent Director	Chen Shui-Jin	7	-	100%	
Indepen dent Director	Chen Jian-Nan	7	-	100%	

Indepen dent Te Director	sai Wu-Ying	7	-	100%	
Indepen dent Le Director	ei Shin-Jung	7	-	100%	

Other Mentionable Items:

I. If the operation of the board of directors is in any of the following circumstances, the date, duration, proposal contents, the opinions of all independent directors and the Company's handling of the opinions of independent directors shall be specified:

(1) Items specified in Article 14-3 of Securities Exchange Act. (Please refer to Pages 100 to 107).

(2) Other matters decided by the Board of Directors upon objection or reservation of independent directors and recorded or written statement other than foregoing matters: None.

2. Concerning implementation of recusals from proposals which a director is a stakeholder, Name of Directors, Proposals, Reason for Required Recusal and Participation in Voting shall be specified: None.

3. A TWSE/TPEx-listed company shall disclose information about the self-assessment (or peer review) of the Board of Directors, including the cycle, period, scope, method, and content of the evaluation, and enter the Implementation of the Board's Evaluation: Please refer to (2) Implementation Status of the Board of Directors

- Evaluations on Page 46. The objectives of strengthening the functions of the Board of
- 4. The objectives of strengthening the functions of the Board of Directors in the current and the most recent year (e.g. appointing an Audit Committee, enhancing transparency of information, etc.) and evaluation of implementation:
  - (1) The Company has adopted its "Regulations Governing Evaluation of Board of Directors Performances" and has performed performance appraisal according to applicable rules and regulations.
  - (2) The Company has appointed its independent director and has established an audit committee.
  - (3) Conducted in accordance with provisions under "Rules of Procedure for Board of Directors' Meetings" and "Audit Committee Charter".
- Note 1: Where a director or an independent director is a corporate shareholder Name of Corporate Shareholder and Name of Representative shall be disclosed.
- Note 2: (1) If a director or an independent director has resigned before the end of the year, the date of resignation shall be indicated in the remarks column. The actual attendance rate (%) shall be calculated by the number of meetings held by the Board of Directors throughout his/her term and his/her actual attendance.

(2) If there is a by-election of directors or independent directors, the new or incumbent directors and independent directors shall be listed, and the status the directors and independent directors being incumbent, new, or the date the director or independent director has been re-elected and the date of by-election shall be indicated in the remarks column. The actual attendance rate (%) shall be calculated by the number of meetings held by the Board of Directors throughout his/her term and his/her actual attendance.

(2) Implementation Status of Board of Directors Evaluation:

1. Internal Self-Evaluation of the Company-Board of Directors Performance Evaluation

(1) The performance evaluation results of the Board of Directors and its functional committees for the fiscal year 2022 of the Company were reported to the Remuneration Committee on March 30, 2023, and then submitted to the Board of Directors on March 30, 2023. The evaluation principles are as follows: Each sub-item under each evaluation item is presented in a 5-level rating scale, with the following explanations for the evaluation levels:

Figure 1: Very Poor (Strongly Disagree)

Figure 2: Poor (Disagree)

Figure 3: Moderate (Normal)

Figure 4: Good (Agree)

Figure 5: Excellent (Strongly Agree)

Please refer to the table below for the evaluation results. The overall performance of the Board of Directors, individual board members, and functional committees are all rated as "Excellent". The comprehensive results indicate that the Board of Directors and its functional committees are operating well and may effectively promote the Company's sustainable operations, social responsibility, risk management, and implement good corporate governance practices in compliance with relevant laws and regulations.

The cycle, period, scope, method, and content of the evaluations, and the implementations of the Board's Evaluation are as follows:

Evaluation Cycle	Period	Scope of Evaluation	Evaluation Method	Evaluation Items	Evaluation Result
(Note 1) Once a year	(Note 2) 2022.1.1- 2022.12.31	(Note 3) Board of Directors Performance Evaluation	Internal Self-	3. Composition and Structure of the	Weighted Average Score: 4.71
				of the Directors 5. Internal Control	

Once a year	2022.1.1- 2022.12.31	Directors Performance Evaluation	Self- Evaluation by directors	<ol> <li>Grasp over Company Goals and Tasks</li> <li>Awareness of Duties and Responsibilities of Directors</li> <li>Degree of Participation in Company Operations</li> <li>Management and Communications of Internal Relations</li> <li>Professionalism and Continuing Education of Directors</li> <li>Internal Control</li> </ol>
Once a year	2022.1.1- 2022.12.31	Audit Committee Performance Evaluation	Self- Evaluation by Audit Members	<ol> <li>Degree of Participation in Company Operations</li> <li>Awareness of Duties and Responsibilities of Audit Committee</li> <li>Enhancement of Decision-Making Quality by the Audit Committee</li> <li>Composition and Election of Members of the Audit Committee</li> <li>Internal Control</li> </ol>
Once a year	2022.1.1- 2022.12.31	Remuneration Committee Performance Evaluation	Self- Evaluation by Remuneratio n Members	<ol> <li>Degree of Participation in Company Operations</li> <li>Awareness of Duties and Responsibilities of Remuneration Committee</li> <li>Enhancement of Decision-Making Quality by the Remuneration Committee</li> <li>Composition and Election of Members of the Remuneration Committee</li> <li>Internal Control</li> </ol>

Note 1: Enter implementation cycle of the Board of Directors Evaluation e.g. Once a year.

- Note 2: Enter the period covered by the Board of Directors Evaluation e.g. The evaluation was made on the performance of Board of Directors from January 1 to December 31, 2019.
- Note 3: The scope of evaluation covers Board of Directors, individual directors and functional committees.
- Note 4: The methods of evaluation include Internal Self-Evaluation by the Board of Directors, self-evaluation by directors, peer evaluations, and performance evaluation through entrusted external professional institution, experts or through other manners.
- Note 5: By scope of evaluation, the evaluation items shall include at least the following items, varied by roles under evaluation:
  - (1) Performance Evaluation on Board of Directors: the items shall at least include Degree of Participation in Company Operations, Enhancement of Decision-Making Quality by the Board of Directors, Composition and Structure of the Board of Directors, Election and Continuing Education of Director, and Internal Control.
  - (2) Performance Evaluation on Individual Directors: the items shall at least include Grasp over Company Goals and Tasks, Awareness of Duties and Responsibilities of Directors, Degree of Participation in Company Operations, Management and Communications of Internal Relations, Professionalism and Continuing Education of Directors, and Internal Control.
  - (3) Performance Evaluation on the Functional Committees: the items shall at least include

Degree of Participation in Company Operations, Awareness of Duties and Responsibilities of Functional Committees, Enhancement of Decision-Making Quality by the Functional Committees, Composition and Election of Members of the Functional Committees, and Internal Control.

2. Implementation of evaluation via an external agency appointed by the Company-Performance Evaluation of the Board of Directors

- (1) The Company appointed an external assessment agency, the "Taiwan Corporate Governance Association," to conduct a performance evaluation of the Board of Directors based on eight aspects - composition of the Board of Directors, guidance provided by the Board of Directors, authorization granted by the Board of Directors, supervision of the Board of Directors, communication within the Board of Directors, internal control and risk management, self-discipline of the Board of Directors, and other factors such as Board of Directors meetings and support systems. The evaluation was conducted through openended questionnaires and video interviews to examine the operation of the Company's Board of Directors. A evaluation report was issued.
- (2) The external evaluation result of the Company's Board of Directors' performance was reported to the Remuneration Committee on March 30, 2023, and subsequently reported to the Board of Directors on the same day. Such result serves as a reference for continuously strengthening the functions of the Board of Directors and is disclosed on the Corporate Website for the reference of investors.

The cycl	e, period,	scope,	method,	and	items	of	the	evaluations,	and	the
impleme	tations of	the Board	l's Evaluat	ion by	y the ex	tern	al are	e as follows:		

Evaluation Cycle	Evaluation Period	Scope of Evaluation	Evaluation Method	Evaluation Items
An external Performance Evaluation is conducted once every three years	2021.10.1- 2022.9.30	Directors Performance Evaluation	evaluation on the Board of Directors was implemented by the external professional independent agency "Taiwan Corporate Governance Association" engaged by the	Eight aspects: Composition of, guidance provided by, authorization granted by, supervision of, communication within, internal control and risk management, and self- discipline of the Board of Directors as well as other factors such as Board of Directors meetings and support systems.

Result of External Evaluation on Performance of the Board of Directors:

- 1. General Rating of Evaluation Report:
  - (1) The Chairman of the Company values the expertise necessary for the Company's development and respects the opinions of the Board of Directors members. There is smooth communication between the Chairman and Directors, often through phone calls, to build consensus. Among the 13 directors on the Board of Directors, 3 are female Directors, demonstrating a focus on gender diversification, which is commendable.
  - (2) The election of independent directors in the Company is based on the expertise required during the operational development phase. Experts in relevant fields are selected to serve as Independent Directors. All independent directors contribute their strengths and actively participate in the operation of functional committees. The Company leverages the expertise of Independent Directors to fully fulfill the guidance and supervision functions of the functional committees.
  - (3) The Company's Board of Directors places emphasis on the longterm cultivation of talent. Senior managers are required to plan succession in advance, and the Chairman leads by example, declaring a ten-year transition plan for the President position. Specific actions include on-the-job training and experience transfer, tailored to the industry's characteristics, to comprehensively cultivate talent echelons for the Company's succession planning and sustainable development.
  - (4) The Board of Directors and the Remuneration Committee of the Company attach great importance to human capital. They have established the "Regulations governing Payment of Remunerations to Directors" and "Salary Management Regulations". The remuneration structure is transparent, publicly disclosed, and superior to industry standards. This effectively motivates middle and senior-level managers, laying the foundation for the Company's competitiveness and talent retention, which is commendable.
- 2. Suggestions raised in Evaluation Report:
  - (1) In the Board of Directors, although there are already 4 independent directors, it has not yet reached the quorum of one-third of all directors, and the proportion of 6 internal directors is relatively high. It is suggested that the Company consider reducing the number of director seats or the number of internal directors to achieve a more balanced separation of supervisory and management powers, and strengthen the supervisory function of the Board of Directors.
  - (2) The Company has begun planning for sustainable development and aims to deepen and institutionalize the promotion of

sustainability. It is suggested that the Company consider establishing a functional committee under the Board of Directors to oversee the formulation of sustainable development policies and concrete implementation plans, which will enhance the overall effectiveness of implementing corporate sustainability and social responsibility across departments, allowing sustainable business practices to be more effectively implemented.

- (3) While the Company values the management of business risks, there is a need to further establish the organization and strengthen related standard operating procedures. It is recommended that the Company establish a risk management organization and develop institutionalized regulations for risk management policies and procedures. This should include procedures for reporting significant ad-hoc information, and regularly report the results of risk control reviews to the Board of Directors, which will help Board of Directors members have a better understanding of overall risk management and strategic directions of the Company.
- (4) The Company values communication with stakeholders and provides channels for stakeholder contact and whistleblowing. It is recommended that the Company further enhance its whistleblower mechanism and strengthen its direct connection with independent directors (e.g. dedicated communication channels for Independent Directors on the official website or adjusting current communication channels to allow independent directors to directly receive whistleblower reports). In addition, it is suggested that the Company's corporate governance department regularly compile stakeholder opinions and report them to the Board of Directors.

- (3) Operation of the Audit Committee:
  - 1. The Company has established a four-member independent audit committee, including one female independent director, with the aim of overseeing the proper expression of the Company's statements, the selection (appointment) financial and independence and performance of the auditors, the effective implementation of the Company's internal controls, compliance with relevant laws and regulations, and the management of existing or potential risks. Please refer to the director's professional qualifications and independent director's independence information disclosure for the professional qualifications and experience of the audit committee members (please see Pages 20-26).
  - 2. The key areas of focus for the Audit Committee in the year 2022 include:

Annual standalone and consolidated financial statements, annual earnings distribution, annual audit plan formulation, internal control system, loan of funds by the Company and its subsidiaries, endorsements and guarantees by the Company for its subsidiaries, evaluation of the independence and suitability of the auditors, internal audit supervisor changes, self-assessment questionnaire for the performance evaluation of the Audit Committee, and compliance with regulations.

3. The Audit Committee has convened <u>5 (A)</u> meetings in the most recent year, with the attendance by independent directors as follows:

Title	Name	Actual Attendances (B)	Frequency of Proxy Attendance	Actual Attendance Rate (%) [B/A] (Notes 1 & 2)	Remarks
Independ ent Director	Chen Shui-Jin	5	-	100%	
Independ ent Director	Chen Jian- Nan	5	-	100%	
Independ ent Director	Tsai Wu- Ying	5	-	100%	
Independ ent Director	Lei Shin- Jung	5	-	100%	

Other Mentionable Items:

 Where there is any of the following circumstances in the operation of the audit committee, Date of Audit Committee Meeting, Period, Proposals Independent Director Objections, Reservations or Material Suggestions, Resolutions by the Audit Committee and Response by the Company shall be specified.

Date of Audit Committee Meeting	Proposals	Resolutions by the Audit Committee	Response by the Company
2022.01.25	<ol> <li>To review Loaning of Funds by the Company and its Subsidiaries.</li> <li>To review changes to internal audit supervisor of the Company.</li> </ol>	Adopted by all attending members (Independent Director Objections or Qualified Opinion: None)	Approved by all attending directors in the Board of Directors meeting on 2022.01.25.
2022.03.23	<ol> <li>To review the Company's 2021 Business Report.</li> <li>To review the Company's 2021 Standalone and Consolidated Financial Reports.</li> <li>To review the Company's 2021 Earnings Distribution.</li> <li>To review the Company's 2021 "Statement on Internal Control".</li> <li>To review Loaning of Funds by the Company and its Subsidiaries.</li> <li>To Evaluations on Independence and Suitability of the Attesting CPAs for the Company.</li> <li>To review Amendment to the Company's Handling Procedure for Acquisition or Disposal of Assets.</li> <li>To review 2022 Audit Fee of the Company.</li> </ol>	Adopted by all attending members (Independent Director Objections or Qualified Opinion: None)	Approved by all attending directors in the Board of Directors meeting on 2022.03.23.

(1) Matters as prescribed in Article 14-5 of the Securities and Exchange Act:

Date of Audit Committee Meeting	Proposals	Resolutions by the Audit Committee	Response by the Company
2022.05.10	<ol> <li>To review Q1 2022 Consolidated Financial Statements of the Company.</li> <li>To review the Company's Proposal of Endorsement and Guarantee to MERIDA Bicycle (CHINA) Co., Ltd.</li> <li>To review the Approval of Funds Loan by the Company.</li> </ol>	Adopted by all attending members (Independent Director Objections or Qualified Opinion: None)	Approved by all attending directors in the Board of Directors meeting on 2022.05.10.
2022.08.11	<ol> <li>To review the Company's Q2 2022 Consolidated Financial Statements of the Company.</li> <li>To review the Approval of Funds Loan by the Company.</li> </ol>	Adopted by all attending members (Independent Director Objections or Qualified Opinion: None)	Approved by all attending directors in the Board of Directors meeting on 2022.08.11.
2022.11.11	<ol> <li>To review the Company's Q3 2022 Consolidated Financial Statements of the Company.</li> <li>To review Loaning of Funds by the Company and its Subsidiaries.</li> <li>To review the Company's Promulgation of 2023 Audit Plan.</li> <li>To review the Company's Amendment to Operational Procedure for Management over Prevention of Insider Trading.</li> <li>To review the Company's Promulgation of Sustainability Report Preparation and Filing Procedure.</li> <li>To review the loans of MERIDA Bicycle (CHINA) Co., Ltd. under commission to MERIDA Bicycle (Jiangsu) Co., Ltd.</li> </ol>	Adopted by all attending members (Independent Director Objections or Qualified Opinion: None)	Approved by all attending directors in the Board of Directors meeting on 2022.11.11.
• •	er matters yet to be adopted by		
-	pproved by two-third of all direct nan foregoing matters: None.	ors through a	resolution othe

- 2. Concerning implementation of recusals from proposals which an independent director is a stakeholder, Name of Independent Directors, Proposals, Reason for Required Recusal and Participation in Voting: None.
- 3. Communications between Independent Directors and Internal Audit Supervisors and Accountants (shall include material matters, and

methods and results thereof concerning the Company's financial and business situations):								
Date of Communi cation Meeting	Proposals	Communic ation Method	Communicat ion Result					
2022.03.23	<ol> <li>Explanations on Scope of Annual Audit.</li> <li>Audit Results and Adjustments to the Company's 2021 Annual Financial Report.</li> <li>Additional explanations on audit procedure, where the adoption of reports by other CPAs has reached a certain proportion.</li> <li>Explanations concerning Suggestions of Information System Review.</li> <li>Updates on Recent Regulations- "Regulations Governing Establishment of Internal Control Systems by Public Companies";</li> <li>"Regulations Governing the Acquisition and Disposal of Assets by Public Companies";</li> <li>"Corporate Governance Best Practice Principles for TWSE/TPEx Listed Companies";</li> <li>"Promulgated Amendment to Article 172-2 of THE Company Act".</li> <li>Explanations on 2021 Key Audit Matters (KAM)</li> </ol>	Presentatio ns and Discussions	Acknowledg ed with no further opinions.					
2022.11.11	<ol> <li>Brief Introduction of Audit Team.</li> <li>Explanations on Merida Group Investment Framework.</li> <li>Review Results and Adjustments to the Company's Q3 2022 Financial Report.</li> <li>Explanations on the Scope and Manners Adopted in Audits to Merida Group by Deloitte.</li> <li>Evaluation in Matters of Fraud.</li> <li>Explanations on Identification of Significant Risks.</li> <li>Explanations on Key Audit Matters.</li> <li>Statement on CPA Independence.</li> <li>Reporting of Audit Quality Indicators (AQI).</li> <li>Explanations on 2022 Key Audit Matters (KAM)</li> </ol>	Presentatio ns and Discussions	Acknowledg ed with no further opinions.					

Note 1: If an independent director has resigned before the end of the year, the date of resignation shall be indicated in the remarks column. The actual attendance rate (%) shall be calculated by the number of meetings held by the Audit Committee throughout his/her term and his/her actual attendance.

Note 2: If there is a by-election of independent directors, the new or incumbent independent directors shall be listed, and the status the independent directors being incumbent, new, or the date the independent director has been re-elected and the date of by-election shall be indicated in the remarks column. The actual attendance rate (%) shall be calculated by the number of meetings held by the Audit Committee throughout his/her term and his/her actual attendance.

(4) Corporate Governance Implementation Status and Deviations from "the Corporate Governance Best-Practice Principles for TWSE/TPEx Listed Companies" and Reasons:

			Operation Status (Note 1)	Deviations from "the
Evaluation Items	Y	N	Abstract Illustration	Corporate Governance Best- Practice Principles for TWSE/TPEx Listed Companies" and Reasons
1. Does the Company establish and disclose the Corporate Governance Best-Practice Principles based on "Corporate Governance Best-Practice Principles for TWSE/TPEx Listed Companies"?			The Company has adopted its "Corporate Governance Best Practice Principles" and announced it on the official website.	
<ul> <li>2. Shareholding Structure &amp; Shareholders' Rights</li> <li>(1) Does the Company establish an internal operating procedure to deal with shareholders' suggestions, doubts, disputes and litigations, and implement based on the procedure?</li> <li>(2) Does the Company possess the list of its major shareholders as well as the ultimate owners of those shares?</li> <li>(3) Does the Company establish and execute the risk management and firewall system within its conglomerate structure?</li> </ul>	✓ ✓ ✓		<ol> <li>The Company has formulated the "Stock Affairs Management Regulations" and has appointed dedicated personnel to handle stock affairs in accordance with procedures.</li> <li>The Company may obtain the list of the actual controllers of the major shareholders and the ultimate controllers of the major shareholders at any time.</li> <li>The Company and its related enterprises are clearly delineated. In addition to establishing relevant operational procedures, the audit personnel also conduct regular audits.</li> </ol>	None

			Operation Status (Note 1)	Deviations from "the
Evaluation Items	Y	N	Abstract Illustration	Corporate Governance Best- Practice Principles for TWSE/TPEx Listed Companies" and Reasons
(4) Does the Company establish internal rules against insiders trading with undisclosed information?			(4) The Company has established the "Operational Procedure for Management over Prevention of Insider Trading" and conducts related educational and advocacy activities on an annual basis. The Company has set forth regulations related to preventing insider trading in the "Corporate Governance Best Practice Principles" to safeguard shareholder rights, ensure equal treatment of shareholders, and prohibit insiders from trading securities based on undisclosed information in the market. The regulations include trading control measures for insiders from the day they become aware of the Company's financial reports or related performance information, including (but not limited to) Directors not being allowed to trade their stocks during a closed period of thirty days before the announcement of annual financial reports and fifteen days before the announcement of quarterly financial reports.	

			Operation Status (Note 1)	Deviations from "the
Evaluation Items	Y	N	Abstract Illustration	Corporate Governance Best- Practice Principles for TWSE/TPEx Listed Companies" and Reasons
<ul> <li>3. Composition and Duties of Board of Directors</li> <li>(1) Does the Board of Directors formulate diversity policies and specific management goals and implement them?</li> </ul>	✓		(1) The Company has provided in its "Corporate Governance Best Practice Principles" that the composition of the Board of Directors shall consider diversity, with appropriate diversity policy for its own operation, operation type and development needs formulated. The Board of Directors of the Company includes 3 female directors and 4 independent directors, and the directors are equipped with expertise in the bicycle industry, financial accounting, product design, business administration, and information systems. For details on the implementation of the Board of Directors diversity policy, please refer to Pages 25-26.	
(2) In addition to the Remuneration Committee and the Audit Committee assigned in accordance with the law, does the Company voluntarily set up other types of functional committees?		•	(2) The Company has established its Remuneration Committee and Audit Committee whose conducts are performed pursuant to provisions in "Remuneration Committee Charter" and "Audit Committee Charter".	compensation management rules, important policies and

			Operation Status (Note 1)	Deviations from "the
Evaluation Items	Y	N	Abstract Illustration	Corporate Governance Best- Practice Principles for TWSE/TPEx Listed Companies" and Reasons
<ul> <li>(3) Does the Company adopt its Regulations Governing Evaluation of Board of Directors Performances and evaluation methods thereof, conduct performance evaluations annually and on a regular basis, and submit the results of performance evaluations to the Board of Directors, which is further applied as references in determining remuneration of independent director and nomination and term renewal?</li> <li>(4) Does the Company regularly evaluate the independence of the CPA?</li> </ul>			<ul> <li>(3) The Company has adopted its "Regulations Governing Evaluation of Board of Directors Performances" and conducted performance evaluation on an annual basis, with results of such evaluation (see Pages 46-50) submitted to the Board of Directors, which will be further applied as references in determining remuneration of independent director and nomination and term renewal.</li> <li>(4) The Company evaluates the independence of CPA and submits the result of such evaluation to the Board of Directors. For status of evaluation, please refer to Pages 111-113.</li> </ul>	examined by Remuneration Committee and Audit Committee and submitted to the Board of Directors for resolution before implementation by the management team. No difficulty has been met in the process. (3) None (4) None
4. Does the TWSE/TPEx Listed Company assign a competent and appropriate number of corporate governance personnel, and appoint a Governance Manager who is responsible for corporate governance-related matters (including but not limited to providing the directors and independent director with the information required for			<ol> <li>The appointment of the Company's Governance Manager is adopted by the Board of Directors and announced on the Corporate Website.</li> <li>In accordance with provisions in Article 3-1 of the Corporate Governance Best Practice Principles for TWSE/TPEx Listed Companies, duties of the Company's</li> </ol>	None

			Operation Status (Note 1)	Deviations from "the
Evaluation Items	Y	N	Abstract Illustration	Corporate Governance Best- Practice Principles for TWSE/TPEx Listed Companies" and Reasons
practicing business conducts, assisting the directors and independent directors in complying with applicable laws and regulations, handling matters relating to board meetings and shareholders meetings according to laws, and producing minutes of board meetings and shareholders meetings, etc.)?			<ul> <li>Governance Manager include the following matters:</li> <li>1. Handling Company registrations and change registrations.</li> <li>2. Handling matters relating to board meetings and shareholders meetings according to laws and assisting the Company in complying with laws and regulations concerning the Board of Directors and shareholders' meetings.</li> <li>3. Producing minutes of board meetings and shareholders meetings.</li> <li>4. Providing directors with information required for practicing business conducts as well as latest regulatory developments with respect to company management for assisting directors' compliance with the law.</li> <li>5. Matters with respect to relationship with the investors.</li> <li>6. Other matters set out in the Articles or Incorporation or contracts.</li> </ul>	
5. Does the Company establish a	$\checkmark$		The Corporate Website has a dedicated	None

			Operation Status (Note 1)	Deviations from "the
Evaluation Items	Y	N	Abstract Illustration	Corporate Governance Best- Practice Principles for TWSE/TPEx Listed Companies" and Reasons
communication channel and build a designated section on its website for stakeholders (including but not limited to shareholders, employees, customers, and suppliers), as well as handle all the issues they care for in terms of corporate social responsibilities?			"Stakeholders" section and has a dedicated department to appropriately respond to comments and feedback from stakeholders.	
6. Does the Company appoint a professional shareholder service agency to deal with shareholder affairs?			To protect the rights of shareholders in participating in shareholders' meetings, the Company has appointed an independent and professional share registrar to handle matters related to shareholders' meetings.	
<ul> <li>7. Information Disclosure <ul> <li>(1) Does the Company have a corporate website to disclose both financial standings and the status of corporate governance?</li> </ul> </li> <li>(2) Does the Company have other information disclosure channels (e.g. building an English website, appointing designated people to handle information collection and disclosure, creating a spokesman system, webcasting investor conferences)?</li> </ul>	✓		<ol> <li>The Corporate Website has an "Investor Information" section to disclose financial operations and corporate governance information.</li> <li>The Company has established an English website and assigned a dedicated person to collect and disclose information on both the Chinese and English websites. The Company holds timely press conferences, and in accordance with Company policies</li> </ol>	

			Operation Status (Note 1)	Deviations from "the
Evaluation Items	Y	N	Abstract Illustration	Corporate Governance Best- Practice Principles for TWSE/TPEx Listed Companies" and Reasons
			and needs, designates a spokesperson to communicate with the public, ensuring the implementation of the spokesperson system (the process of press conferences is uploaded to the TWSE website as required)	
(3) Does the Company announce and report annual financial statements within two months after the end of each fiscal year, and announce and report Q1, Q2, and Q3 financial statements, as well as monthly operation results, before the prescribed time limit		~	(3) The Company complies with laws and regulations by announcing and reporting quarterly financial reports within the specified deadlines.	5
8. Is there any other important information to facilitate a better understanding of the Company's corporate governance practices (e.g., including but not limited to employee rights, employee wellness, investor relations, supplier relations, rights of stakeholders, directors' and supervisors' training records, the implementation of risk management policies and risk evaluation measures, the implementation of customer relations			<ol> <li>Employee Benefits and Employee Care Please refer to Section v on page 141 for Labor Relations.</li> <li>Investor Relations: The Company has established a spokesperson system responsible for interacting with the investing public. The Chinese and English websites have designated individuals in charge of information collection disclosure, and handling.</li> </ol>	None

				Operation Status (Note 1)	Deviations from "the
Evaluation Items	Y	N		Abstract Illustration	Corporate Governance Best- Practice Principles for TWSE/TPEx Listed Companies" and Reasons
policies, and purchasing insurance for directors and independent directors)?			<ul><li>3.</li><li>4.</li><li>5.</li><li>6.</li></ul>	Supplier Relations: The Company has always maintained a good relationship with its suppliers. Rights of Stakeholders: Stakeholders have the right to communicate and provide suggestions to relevant personnel of the Company to safeguard their legitimate rights and interests. Continuing Education for Directors and Independent Directors: The Company's directors and independent directors fulfill the required hours of continuing education in accordance with the "Directions for the Implementation of Continuing Education for Directors and Supervisors of TWSE Listed and TPEx Listed Companies." For information on the continuing education status of directors and independent directors, please refer to MOPS. Execution of Risk Management Policies and Risk Measurement Standards: The Company has established various	

			Operation Status (Note 1)	Deviations from "the
Evaluation Items		N	Abstract Illustration	Corporate Governance Best- Practice Principles for TWSE/TPEx Listed Companies" and Reasons
			<ul> <li>management regulations as guidelines for departments to implement and cooperates with internal audits for risk management and assessment.</li> <li>7. Implementation of Customer Policy: The Company has a customer service center hotline and discloses relevant company information on the Corporate Website at all times to provide channels for consumers to contact and access information.</li> <li>8. Director and Independent Director Liability Insurance: The Company has insured liability insurance for Directors and key employees.</li> </ul>	

			Operation Status (Note 1)	Deviations from "the			
Evaluation Items		N	Abstract Illustration	Corporate Governance Best- Practice Principles for TWSE/TPEx Listed Companies" and Reasons			
System released by the Corporate Governance	9. Please explain the improvements which have been made in accordance with the results of the Corporate Governance Evaluation System released by the Corporate Governance Center, Taiwan Stock Exchange, and provide the priority enhancement measure (No need to enter if the item is not included as company under evaluation):						
<ul> <li>(1) The Company uploads the English version of the annual report and annual financial report seven days prior to the shareholders' meeting.</li> <li>(2) The Company uploads the shareholders' meeting manual and supplemental materials 30 days prior to the regular shareholders' meeting.</li> <li>(3) The Company uploads the annual report 18 days prior to the regular shareholders' meeting.</li> <li>(4) The Company is invited to hold three corporate briefings within the same year, with a minimum interval of three months</li> </ul>							
between the first and last briefings. (5) The Company has adopted its "Regulations Governing Evaluation of Board of Directors Performances", effective from 2020.							
2. Where not improved, the Company shall propose matters for reinforcement and measures in priority:							
<ul> <li>(1) The Company uploads its English translation of Annual Report 16 days prior to the shareholders' meeting.</li> <li>(2) The Company prepares and discloses interim financial reports in English.</li> </ul>							
Note 1: Please specify in Abstract Illustrations no matter if a	a "Y"	or "I	N″ is ticked.				

- (5) Composition, Duties and Operations of the Company's Remuneration Committee:
  - 1. Composition of the Remuneration Committee:
    - (1) The Company's 5<sup>th</sup> Remuneration Committee is composed of Mr. Chen Jian-Nan, Mr. Chen Shui-Ji, and Mr. Lin Fu-Xing through engagement, as adopted through resolution on August 4, 2021 in the Company's 5<sup>th</sup> Board of Directors in 2021, with the term from August 4, 2021 to August 3, 2024, whose expiration date coincides with that of the incumbent Board of Directors.
    - (2) The first meeting of the 5<sup>th</sup> Remuneration Committee was held on August 23, 2021, and the convener Chen Jian-Nan has been elected from among the attending Remuneration Committee members.
    - (3) Information of Remuneration Committee members:

April 30, 2023

			-	April 30, 2023
Identity (Note 1)	Criteria	Professional Qualifications and Experience (Note 2)	Independence Criteria (Note 3)	Number of Other Public Companies in Which the Individual is Concurrently Serving as a Remuneration Committee Member
Independent Director (Convenor)	Chen Jian-Nan	The Company's Remuneration Committee member Chen Jian- Nan is an independent director. For his/her Professional Qualifications and Experience, please refer to Page 20 "Disclosure on Professional Qualifications of Directors and Independence of Independent Directors". Has qualification as an associate professor from related departments in universities and colleges and is equipped with work experience and skills related to product design and academic profession as required in businesses of the Company. Does not meet any of the circumstances prescribed in subparagraphs of Article 30 of the Company Act.(Note 5).	All members in the Remuneration Committee meet the following criteria: 1. Complies with provisions under Article 14-6 of the Securities and Exchange Act promulgated by the Financial Supervisory Commission as well as Regulations Governing the Appointment and Exercise of Powers by the Remuneration Committee of a Company Whose Stock is Listed on the Taiwan Stock Exchange or the Taipei Exchange (Note 4).	0

	The Company's Remunaration	2 Doos not hold only	
	1 2	5	
	-		
	-	1 5	
		-	
	1 1	,	
	8	-	
	Professional Qualifications of	minor children.	
	Directors and Independence of		
Chan	Independent Directors".	3. Has not received any	
	Has obtained certification as CPA	amount of	3
Shui-Jin	and is equipped with work	compensation for	
	experience, professional know-	provision or services	
	how and skills related to finance	concerning commerce,	
		law, finance,	
	0 1	accounting, or others to	
		0	
		affiliates in the most	
		recent two years.	
		5	
	attorney at law and is equipped		
	with work experience, professional		
	know-how and skills related to		
Lin Fu-	laws as required in businesses of		0
Xing	-		0
0			
	1 0 1		
	Chen Shui-Jin Lin Fu- Xing	Committee member Chen Shui-Jin is an independent director. For his/her Professional Qualifications and Experience, please refer to Page 20 "Disclosure on Professional Qualifications of Directors and Independence of Independent Directors". Has obtained certification as CPA and is equipped with work experience, professional know- how and skills related to finance and accounting as required in businesses of the Company. Does not meet any of the circumstances prescribed in subparagraphs of Article 30 of the Company Act (Note 5). Has obtained qualification as an attorney at law and is equipped with work experience, professional know-how and skills related to laws as required in businesses of	Chen Shui-Jin Lin Fu- Lin Fu-

Note 1: Please specify the years of working experiences, professional qualifications and experience, and independence criteria of the Remuneration Committee members in the table. Where a member is an independent director, reference to Page 15 appended table 1 Information of Directors and Supervisors (1) can be specified in the Remarks column. For identity, please enter Independent Director or Others (Add note if the member is a convener).

- Note 2: Professional Qualifications and Experience: Please specify Professional Qualifications and Experience of each Remuneration Committee member.
- Note 3: Compliance with Independence Criteria: specify the compliance of salary and Remuneration Committee members with Independence Criteria, which is composed of whether the independent director including the independent director himself/herself, his/her spouse, or relatives within 2nd degree of kinship serves as director, independent director or employee of the Company or its affiliates; number of the Company's shares held by the member, together with those held by the member's spouse or relatives within 2nd degree of kinship (or under the names of other parties) as well as their ratios; whether the member serves as director, independent director or employee of the Company or a company with special relations with the Company (refer to Article 6, Paragraph 1, Subparagraphs 5~8 of "Regulations Governing the Appointment and Exercise of Powers by the Remuneration Committee of a Company Whose Stock is Listed on the Taiwan Stock Exchange or the Taipei Exchange"); amount of compensation received for provision or services concerning commerce, law, finance, accounting, or others to the Company or its affiliates in the most recent two years.
- Note 4: During the two years before being elected or during the term of office, a member may not have been or be any of the following:
  - 1. An employee of the Company or any of its affiliates.
  - 2. A director or independent director of the Company or any of its affiliates; provided, this does not apply when an independent director concurrently serves as the same role assigned in the Company or its parent company, subsidiaries or subsidiaries of the same parent company in accordance with the Act or laws or regulations in the country of incorporation)
  - 3. A natural-person shareholder who holds shares, together with those held by the person's spouse, minor children, or held by the person under others' names, in an aggregate of one percent or more of the total number of outstanding shares of the Company or ranking in the top 10 in holdings.

- 4. A spouse, relative within the second degree of kinship, or lineal relative within the third degree of kinship, of a manager entered in (1) or any of the persons in the (2) and (3).
- 5. A director, independent director, or employee of a corporate shareholder that directly holds five percent or more of the total number of outstanding shares of the Company, or that ranks among the top five in shareholdings, or that designates its representative to serve as a director or supervisor of the Company under Article 27, paragraph 1 or 2 of the Company Act; provided, this does not apply when an independent director concurrently serves as the same role assigned in the Company or its parent company, subsidiaries or subsidiaries of the same parent company in accordance with the Act or laws or regulations in the country of incorporation)
- 6. If a majority of the Company's director seats or voting shares and those of any other company are controlled by the same person: a director, independent director, or employee of that other company; provided, this does not apply when an independent director concurrently serves as the same role assigned in the Company or its parent company, subsidiaries or subsidiaries of the same parent company in accordance with the Act or laws or regulations in the country of incorporation.
- 7. If the chairperson, president, or person holding an equivalent position of the Company and a person in any of those positions at another company or institution are the same person or are spouses: a director (or governor), supervisor, or employee of that other company or institution; provided, this does not apply when an independent director concurrently serves as the same role assigned in the Company or its parent company, subsidiaries or subsidiaries of the same parent company in accordance with the Act or laws or regulations in the country of incorporation.
- 8. A director (or governor), supervisor, or shareholder holding five percent or more of the shares, of a specified company or institution that has a financial or business relationship with the Company; provided, this does not apply when the specific company or institution holds more than 20 percent but fewer than 50 percent of the Company's outstanding shares, and when an independent director concurrently serves as the same role assigned in the Company or its parent company, subsidiaries or subsidiaries of the same parent company in accordance with the Act or laws or regulations in the country of incorporation.
- 9. A professional individual who, or an owner, partner, director, supervisor, or officer of a sole proprietorship, partnership, company, or institution that, provides auditing services to the Company or any affiliate of the Company, or that provides commercial, legal, financial, accounting or related services to the Company or any affiliate of the Company for which the provider in the past 2 years has received cumulative compensation exceeding NT\$500,000, or a spouse thereof; provided, this restriction does not apply to a member of the remuneration committee, public tender offer review committee, or special committee for merger/consolidation and acquisition, who exercises powers pursuant to the Act or to the Business Mergers and Acquisitions Act or related laws or regulations.
- Note 5: A person who is under any of the following circumstances shall not act as a manager of a company. If he has been appointed as such, he shall certainly be discharged:
  - 1.Having committed an offence as specified in the Statute for Prevention of Organizational Crimes and subsequently convicted of a crime, and has not started serving the sentence, has not completed serving the sentence, or five years have not elapsed since completion of serving the sentence, expiration of the probation, or pardon;
  - 2.Having committed the offence in terms of fraud, breach of trust or misappropriation and subsequently convicted with imprisonment for a term of more than one year, and has not started serving the sentence, has not completed serving the sentence, or two years have not elapsed since completion of serving the sentence, expiration of the probation, or pardon;
  - 3.Having committed the offense as specified in the Anti-corruption Act and subsequently convicted of a crime, and has not started serving the sentence, has not completed serving the sentence, or two years have not elapsed since completion of serving the sentence, expiration of the probation, or pardon;
  - 4. Having been adjudicated bankrupt or adjudicated of the commencement of liquidation process by a court, and having not been reinstated to his rights and privileges;
  - 5. Having been dishonored for unlawful use of credit instruments, and the term of such sanction has not expired yet; or
  - 6. Having no or only limited disposing capacity.
  - 7. Having been adjudicated of the commencement of assistantship and such assistantship has not yet been revoked.
    - 2. Duties of the Remuneration Committee:

Duties of the Remuneration Committee encompasses, with their professional and impartial status, evaluations on policies of remunerations paid to the Company's directors, managers, etc., as well as proposal to the Board of Directors as reference in the decision-making process. The duties are as follows:

- (1) Review on the charter and proposal of amendment suggestions thereof on a regular basis.
- (2) Promulgation and regular review on the policy, system, standard and structure of remunerations to the Company's directors and managers.
- (3) Evaluation of the attainment of performance goals for directors and managers of the Company on a regular basis, with re-examinations on the contents and amounts of remunerations received by respective role.
- 3. Remuneration Committee Operation Status:
  - (1) The term of this Remuneration Committee: from August 4, 2021 to August 3, 2024, whose expiration date coincides with that of the incumbent Board of Directors.
  - (2) The Remuneration Committee have convened <u>3</u> (A) meetings in 2022, with the attendance by members as follows:

Title	Name	Actual Attendance (B)	Frequency of Proxy Attendance	Actual Attendance Rate (%) [B/A]	Remarks
Convenor	Chen Jian- Nan	3	-	100%	
Member	Chen Shui- Jin	3	-	100%	
Member	Lin Fu-Xing	3	-	100%	

Other Mentionable Items:

- 1. Where the Board of Directors does not adopt or amend suggestions by the Remuneration Committee, Date of Board of Directors Meeting, Period, Proposals, Board of Directors Resolutions, and Response by the Company shall be specified (if the remuneration adopted by Board of Directors is more preferable than suggestions by Remuneration Committee, the deviation and reason for such preferable proposal shall be specified): None.
- 2. With respect to resolutions made in a Remuneration Committee meeting, if there are opinions expressing objections or reservations from members that were included in records or stated in writing, Date of Remuneration Committee Meeting, Period, Proposals, Opinions from All Members and Handling of Opinions from the members shall be specified: None.
- 3. Reasons for Discussions in Remuneration Committee and Resolutions thereof, and Response by the Company:

Date of			
Remunerati on Committee Meeting	Proposals	Remuneratio n Committee Resolutions	Response by the Company
2022.01.25	<ol> <li>To review the Company's Distribution of 2021 Year- end Bonus for Employees.</li> <li>To review the Company's Proposal of Employee Salary Adjustment.</li> </ol>	Adopted by all attending members	Approved by all attending directors in the Board of Directors meeting on 2022.01.25.
2022.03.23	<ol> <li>To review the Company's 2021 Performance Evaluation Results for the Board of Directors and Individual Directors</li> <li>Evaluation Result.</li> <li>To review the Company's Distribution of 2021 Employees and Directors' Remunerations.</li> <li>To review the Company's 2022 Proposal of Employee Salary Adjustment.</li> </ol>	Adopted by all attending members	Approved by all attending directors in the Board of Directors meeting on 2022.03.23.
2022.09.01	<ol> <li>To review the Company's Distribution of 2021 Directors' Remunerations</li> <li>To review the Company's Distribution of 2021 Employees' Remunerations.</li> </ol>	Adopted by all attending members	Approved by all attending directors in the Board of Directors meeting on 2022.09.01.

Notes: 1. If a Remuneration Committee member has resigned before the end of the year, the date of resignation shall be indicated in the remarks column. The actual attendance rate (%) shall be calculated by the number of meetings held by the Remuneration Committee throughout his/her term and his/her actual attendance.

2. If there is a by-election of Remuneration Committee members, the new or incumbent members shall be listed, and the status the Remuneration Committee members being incumbent, new, or the date the member has been re-elected and the date of by-election shall be indicated in the remarks column. The actual attendance rate (%) shall be calculated by the number of meetings held by the Remuneration Committee throughout his/her term and his/her actual attendance.

## (6) Status in the Implementation of Sustainable Development and Deviation from Sustainable Development Best Practice Principles for TWSE/TPEx Listed Companies and Reasons for Deviations:

			Deviation from	
Items of Promotion	Y	N	Implementation Status (Note 1) Abstract Illustration	Sustainable Development Best Practice Principles for TWSE/TPEx Listed Companies and Reasons for Deviations
<ol> <li>Does the Company promote governance structure for sustainable development and establish a dedicated (concurrent) unit for promoting sustainable development, with corresponding handling by senior management under authorization of the Board of Directors? If so, please describe the status of supervision by the Board of Directors.</li> </ol>	✓		<ol> <li>To implement and promote sustainable development, the Company established the "MERIDA ESG Promotion Committee" in 2022 to drive corporate governance, risk management, corporate social responsibility, climate change strategies, environmental protection, and other related initiatives. The Committee aims to stay informed about global sustainable development trends, focus on sustainable issues such as corporate governance, environmental protection, and social responsibility, align with operational development goals, and set strategic sustainable directions and project implementations.</li> <li>The Chairman serves as the highest management representative of the "MERIDA ESG Promotion Committee" and oversees the supervision of sustainable development policies and specific implementation plans. The Chairman leads the various subcommittees of the committee to enhance the overall effectiveness</li> </ol>	None

			Implementation Status (Note 1)	Deviation from
Items of Promotion	Y	N	Abstract Illustration	Sustainable Development Best Practice Principles for TWSE/TPEx Listed Companies and Reasons for Deviations
			<ul> <li>among departments, ensuring the effective implementation of various sustainability initiatives. The President serves as the Chairman of the committee and the Chairman acts as the advisory member and supervisor of the implementation progress.</li> <li>3. The Committee's subcommittee members regularly analyze and review performance and progress towards goals, and hold ad-hoc discussions on significant topics. Each relevant subcommittee of the ESG Promotion Committee reports on the sustainability promotion plan and performance achievements to the Board of Directors at least once a year. The Board of Directors supervises the implementation of various plans. The preparation of the Sustainability Report is the responsibility of the Company's management, who must exercise due care and ensure the quality of the Sustainability Report. After the completion of the Sustainability Report, it is submitted to the Board of Directors for review before being published.</li> </ul>	
2. Does the Company assess ESG risks associated	$\checkmark$		1. The Company has adopted its "Sustainable	None

			Implementation Status (Note 1)	Deviation from
Items of Promotion		N	Abstract Illustration	Sustainable Development Best Practice Principles for TWSE/TPEx Listed Companies and Reasons for Deviations
with its operations based on the principle of materiality, and establish related risk management policies or strategies? (Note 2)			<ul> <li>Development Best Practice Principles" and announced them on the Corporate Website to manage issues related to corporate governance, risk management, corporate social responsibility, climate change strategies, and environmental protection, furthermore fulfilling the goals of corporate social responsibility and sustainable development.</li> <li>2. The Company has established an internal control system focusing on domestic and international developments. It reviews and improves the Company's risk management processes to enhance the effectiveness of risk management. The internal control system follows a policy of preventive measures to minimize losses caused by risks. Relevant departments are also vigilant in identifying risk factors and taking appropriate response measures and improvement actions to adapt to the constantly changing market environment and achieve the Company's sustainable business objectives. Based on such, the Company assesses and manages potential risks related to operational, environmental,</li> </ul>	

			Implementation Status (Note 1)	Deviation from
Items of Promotion	Y	N	Abstract Illustration	Sustainable Development Best Practice Principles for TWSE/TPEx Listed Companies and Reasons for Deviations
			social, and corporate governance issues, with the assessment boundaries primarily focused on the Taiwan headquarters. Please refer to Note 3 for more information.	
<ul> <li>3. Environmental Issues <ul> <li>(1) Does the Company establish proper environmental management systems based on the characteristics of their industries?</li> </ul> </li> <li>(2) Does the Company endeavor to utilize all resources more efficiently and use renewable materials which have low impact on the environment?</li> </ul>	~		<ol> <li>The Company has adopted relevant operational procedures for air pollution, wastewater, and waste treatment in accordance with legal regulations.</li> <li>The Company is committed to responding to the national energy conservation goals. By continuously investing in energy-saving measures and replacing energy-consuming equipment, the Company ensures the optimal use of energy. Furthermore, it actively implements comprehensive energy audits to ensure that every case of energy consumption achieves optimal efficiency. In the future, through energy platform management, the Company will further explore opportunities for energy conservation and carbon</li> </ol>	None

			Deviation from	
Items of Promotion	Y	N	Abstract Illustration	Sustainable Development Best Practice Principles for TWSE/TPEx Listed Companies and Reasons for Deviations
			reduction to contribute to our environmental protection business. The Company plans to introduce the ISO 50001 energy management system in the future to actively identify and manage related risks in future energy supply, monitor and supervise energy use to improve any improper practices. In addition, the Company will reduce energy consumption and expenditures, lower carbon emissions, and achieve the government's carbon reduction targets by improving overall performance. The unit product energy consumption intensity in 2022 decreased by 2.25% compared to 2021, with a total electricity savings of 66,547 kW h, equivalent to a reduction of 33.87 metric tons of CO2e emissions. The energy, Ministry of Economic Affairs is to achieve annual electricity saving rate and average annual electricity saving rate of 1% or more from 2015 to 2024. The Company achieved an electricity saving	

			Deviation from	
Items of Promotion	Y	N	Implementation Status (Note 1) Abstract Illustration	Sustainable Development Best Practice Principles for TWSE/TPEx Listed Companies and Reasons for Deviations
			rate of 1.8% in 2022, exceeding the regulatory target. In addition, the Company's raw materials include aluminum, rubber, and paper, among which the main sources of aluminum are Taiwanese and Chinese manufacturers, with a proportion of approximately 10% to 15% of recycled materials used; rubber is primarily from Taiwanese, Chinese, and Vietnamese manufacturers, with a proportion of approximately 20% of recycled materials used; paper is primarily from Taiwanese manufacturers, with a proportion of approximately 85% to 90% of recycled materials used. Regarding the packaging of external boxes delivered by suppliers, the Company has provided guidance to several major suppliers to use reusable containers to reduce the waste of paper packaging materials provided during delivery. For example, EPE bags and bubble bags are reused in packaging frame assembly products, achieving cost savings in	

			Implementation Status (Note 1)	Deviation from
Items of Promotion	Y	N	Abstract Illustration	Sustainable Development Best Practice Principles for TWSE/TPEx Listed Companies and Reasons for Deviations
(3) Does the Company evaluate the potential risks and opportunities in climate change with regard to the present and future of its business, and take appropriate action to counter climate change issues?	x (3)		<ul> <li>packaging materials and achieving the sustainable value of recycling.</li> <li>(3) In addition to controlling operational and governance-related risks through internal control and internal audit systems, The Company also followed the Task Force on Climate-related Financial Disclosures (TCFD) framework in 2022 to identify the risks and opportunities related to climate-related financial aspects. It has set relevant measures and response strategies to mitigate potential financial losses caused by risks. The Company applies the climate risk and opportunity matrix to incorporate sustainable business strategies such as energy conservation, carbon reduction, and water saving into its business planning. The goal is to turn crises into opportunities and create greater benefits for the Company. For the process and measures taken to identify potential risks and opportunities related to climate change in 2022, please refer to Note 4.</li> </ul>	

			Implementation Status (Note 1)	Deviation from
Items of Promotion	Y	N	Abstract Illustration	Sustainable Development Best Practice Principles for TWSE/TPEx Listed Companies and Reasons for Deviations
(4) Does the Company take inventory of its greenhouse gas emissions, water consumption, and total weight of waste in the last two years, and implement policies on energy efficiency and carbon dioxide reduction, greenhouse gas reduction, water reduction, or waste management?	<ul> <li>Image: A start of the start of</li></ul>		(4) The Company has compiled the GHG emissions, water consumption, and total waste weight for the past two years and has formulated relevant implementation policies for energy conservation and carbon reduction, greenhouse gas reduction, water reduction, or other waste management. Please refer to pages 137-141 for information on iv. Environmental Protection Expenditure.	
<ul> <li>4. Social Issues</li> <li>(1) Does the Company formulate appropriate management policies and procedures according to relevant regulations and the International Bill of Human Rights?</li> </ul>	<b>~</b>		(1) The Company considers its employees to be an important factor in its stable development. It strictly adheres to labor and human rights regulations, treats all employees fairly and with respect, and is committed to creating a friendly workplace. Therefore, The Company has adopted the "Work Rules", " Measures Governing Management of Sexual Harassment Prevention at Workplaces" and other related management regulations for employee appointments, retirements, and more, in accordance with relevant	None

			Implementation Status (Note 1)	Deviation from
Items of Promotion		N	Abstract Illustration	Sustainable Development Best Practice Principles for TWSE/TPEx Listed Companies and Reasons for Deviations
<ul> <li>(2) Does the Company have reasonable employee benefit measures (including salaries, leave, and other benefits), and do business performance or results reflect on employee salaries?</li> <li>(3) Does the Company provide a healthy and safe working environment and organize training on health and safety for its employees on a regular basis?</li> </ul>	✓		<ul> <li>labor laws, to safeguard employee rights.</li> <li>(2) The Company has adopted and implemented reasonable employee welfare measures. Please refer to page 141 for information on v. Labor Relations.</li> <li>(3) 1. The Company adopts a systematic management approach to implement employee safety and health management throughout the entire plant. For high-risk operations in the painting process and robot process, industrial safety (hygiene) professionals are invited to conduct on-site inspections to understand hazard identification and risk assessment. Relevant process safety improvements and operation permits are implemented to strengthen operational risk control and effectively prevent any occupational accidents.</li> <li>2. To maintain employee health, the Company provides annual employee physical examinations.</li> </ul>	

			Deviation from	
Items of Promotion	Y	N	Implementation Status (Note 1) Abstract Illustration	Sustainable Development Best Practice Principles for TWSE/TPEx Listed Companies and Reasons for Deviations
			Twooccupationalhealthservicenursesareadditionallyappointedinaccordancewithregulations,andmonthlyon-siteservicesareprovidedbyphysicianswithprofessionalqualificationsinoccupationalmedicineincludinghealtheducationandmedicalconsultationsforemployees.3.In 2022, The Company experienced a total of fiveoccupationalinjuriesinvolvingemployeesandnon-employees,primarilyduetounclearequipmentsignageandnon-employees, andnon-employees, primarilyduetounclearequipmentsignageandincorrecttoolusagebyoperators.The Company tookimmediateactions,suchasremakingequipmentsignage,implementingtoolmaintenanceandoperationtrainingmeasures,andcontinuouslytrackingandprovidingfollow-upmedicalcompensation.4.In2022,theCompanyconductedaseriesofoccupationalsafetyandhealth-relatededucationandtrainingconductedaseriesofofNumberTraining Cost (in NT\$)forNuf\$forforfor	

			Implementation S	e 1)	Deviation from	
Items of Promotion	Y	N	Abstrac	t Illustratio	n	Sustainable Development Best Practice Principles for TWSE/TPEx Listed Companies and Reasons for Deviations
				Trainees		
			Fire Safety Drills	80	0	
			Retraining for Occupatuonal Safety Manager (Management Specialist)	6	10,400	
			Retraining for First-Aid Staff	20	42,000	
			Retraining for Supervisors Engaged in Operations of Hazardous Substances	7	10,500	
			Retraining for Forklift Operators	62	20,000	
(4) Does the Company provide its employees with career development and training sessions?			professional capal learning system a culture of proacti assistance from Company has o education system	es for the bilities. It p and environ ve learning supervisc established n, such as	t development and e improvement of provides a systematic nment to promote a g by employees and ors. Therefore, the a comprehensive s training for new needs and budge	

			Implementation Status (Note 1)	Deviation from
Items of Promotion	Y	N	Abstract Illustration	Sustainable Development Best Practice Principles for TWSE/TPEx Listed Companies and Reasons for Deviations
(5) Do the Company's products and services comply with relevant laws and international standards in relation to customer health and safety, customer privacy, and marketing and labeling of products and services, and are relevant consumer protection and grievance procedure policies implemented?			<ul> <li>surveys, and professional skills training. The Company also provides trainer training and on-the-job training programs to meet the needs of both the Company and individuals' development.</li> <li>2. The supervisors in various responsible units of the Company may also arrange for its employees (subordinates) to participate in courses offered by external professional training institutions based on their needs to enhance their professional development and market competitiveness.</li> <li>(5) The Company ensures that its products fully comply with various international and domestic standards and regulations, such as ISO 4210 Cycles – Safety requirements for bicycles, ISO 8098 Cycles (Safety requirements for bicycles for young children), CPSC 1512 U.S. Requirements for Bicycles, EN15194 European Union Bicycle Standards, JIS Japanese Industrial Standard, CNS 15138 Method</li> </ul>	

			Implementation Status (Note 1)	Deviation from
Items of Promotion	Y	N	Abstract Illustration	Sustainable Development Best Practice Principles for TWSE/TPEx Listed Companies and Reasons for Deviations
			of test for determination of phthalates plasticizers in plastic products - Part 1: Gas chromatography/mass spectrometry, CNS 13371 Eye Protection (for Protective helmets for drivers and passengers of motorcycle and mopeds), CNS 15557 Lighting Equipment for Bicycles, CNS 14976 Safety requirements for bicycles for young children., CNS 15289 Determination of the aromaticity of oil in vulcanized rubber compounds, CNS 4797 Safety of toys, and standards from the Bureau of Standards, Metrology, and Inspection of the Ministry of Economic Affairs. The Company discloses relevant service information and labeling on products, user manuals, and websites. For internal processes and supplier products and processes, testing and inspection are conducted according to relevant regulatory requirements, and supporting test reports are provided. Regular or random sampling inspections and audits are performed. If any non-	

			Implementation Status (Note 1)	Deviation from
Items of Promotion	Y	N	Abstract Illustration	Sustainable Development Best Practice Principles for TWSE/TPEx Listed Companies and Reasons for Deviations
			compliant results are found, immediate improvement is requested, and continuous monitoring or shortening of the audit period is implemented. In 2022, The Company had no violations of product health and safety, labeling and marketing communication regulations, and there were no incidents of recalls or CPSC enforcement notifications. The Company performs evaluations on its suppliers and signs transaction contracts with suppliers, whose provision enables the Company to terminate or cancel the contract terms at any time in the event of violation against customer needs or relevant regulations and international standards of exporting countries, as the endeavor of environmental protection, occupational safety and health or compliance with labor rights and other issues. Suppliers comply with the terms of the contracts and shows benign cooperation. In 2022, there is no leakage of customer data, infringement	

		Implementation Status (Note 1) Deviation from				
Items of Promotion		N	Abstract Illustration	Sustainable Development Best Practice Principles for TWSE/TPEx Listed Companies and Reasons for Deviations		
(6) Does the Company implement supplier management policies, requiring suppliers to observe relevant regulations on environmental protection, occupational health and safety, or labor and human rights? If so, describe the results.			<ul> <li>of customer privacy or customer complaint.</li> <li>(6) 1. The Company establishes long-term and stable partnerships with suppliers and is committed to jointly fulfilling social responsibilities. The Company has planned to gradually implement relevant evaluation measures for suppliers on environmental and social responsibility issues. It is expected that any violations of the supplier code of conduct will be categorized and reviewed based on the level of the violation. For all noncompliance cases, we will issue a Corrective Action Plan to the suppliers for filling out and reviewing, and request them to make improvements within a certain period of time.</li> <li>2. When conducting internal assessments of newly developed suppliers, The Company also gives priority to evaluating suppliers who have signed ESG-related reports. The evaluation includes assessing their supply capabilities, quality control, and development technology to facilitate future</li> </ul>			

			Implementation Status (Note 1)	Deviation from
Items of Promotion		N	Abstract Illustration	Sustainable Development Best Practice Principles for TWSE/TPEx Listed Companies and Reasons for Deviations
			cooperation. Currently, for the social responsibility aspect of suppliers, an item regarding the implementation of ESG has been added to the latest version of the supplier profile form. If a supplier implements ESG, they will be required to provide relevant evidence, and if verified, they will be included in the list of preferred suppliers for adoption.	
5. Does the Company reference internationally accepted reporting standards or guidelines, and prepared reports that disclose non- financial information of the Company, such as corporate social responsibility reports? Do the reports above obtain assurance from a third- party verification unit?			1. The Company follows the GRI Sustainability Reporting Standards issued by the Global Reporting Initiative (GRI) in accordance with the GRI 2021 Guidelines. It adheres to the 8 reporting principles of accuracy, balance, clarity, comparability, completeness, sustainability context, timeliness, and verifiability. It also aligns with the Sustainability Accounting Standards Board (SASB) standards for the Toys & Sporting Goods industry and corresponds to the United Nations Sustainable Development Goals (SDGs) and the disclosure of climate-related information for listed companies. The Company prepares its Sustainability	None

			Implementation Status (Note 1)	Deviation from	
Items of Promotion	Y	N	Abstract Illustration	Sustainable Development Best Practice Principles for TWSE/TPEx Listed Companies and Reasons for	
			Report accordingly and plans to issue it regularly every	Deviations	
			<ul> <li>year.</li> <li>2. Although the Company's 2022 Sustainability Report has not been externally verified by a third-party entity, it ensures the accuracy of all disclosed information through rigorous internal controls and auditing mechanisms. In the future, the Company will continue to communicate its corporate social responsibility and sustainable business achievements to stakeholders through the publication of reports on an annual basis.</li> </ul>		
such principles based on the Sustainable Develo	opr est P	nent Pract	and the sustainable development principles, if the Compan Best Practice Principles for TWSE/TPEx Listed Companies ice Principles" has been disclosed on the Company's wel ples.	:	
<ul> <li>7. Other useful information for explaining the status of corporate social responsibility practices:</li> <li>The Company has, in maintaining rights of consumers, set up its website in Chinese and English, and has furnished its customer service hotline for collection of various types of information and services thereof by dedicated personnel.</li> </ul>					
1	-		aborate on the important policies, strategies, measures and their imple		

case "N" is ticked at the Implementation Status, please explain the deviation and reasons for such deviation at the "Deviation from Sustainable Development Best Practice Principles for TWSE/TPEx Listed Companies and Reasons for Deviations" column, with additional descriptions on the plans pertaining to relevant policies, strategies and measures in the future.

Note 2: Materiality principle refers to the topics with respect to the environment, society and corporate governance which has material influence on the investors and other stakeholders of the Company.

Note 3: The Company assesses and takes risk mana	gement measures regarding o	nerational environmental soci	al and corporate	vovernance issues as follows.
TNOIC 5. THE Company assesses and takes lisk man	igenieni measures regarante o		al, and corporate j	

1 2	0	Scopes of Risk Control
Туре	Potential Risks	Countermeasures
Information Security Risks Management	<ol> <li>Equipment affected by force majeure disasters such as earthquakes, fires, etc.</li> <li>Data infected by viruses</li> <li>Data theft</li> <li>Subjected to hacker attacks</li> </ol>	<ol> <li>The Company establishes its Information Security Management System (ISMS) to reduce enterprise security threats from system, technical, and procedural perspectives, and to create confidential information protection services that meet customer requirements.</li> <li>The Company establishes environmental control and disaster prevention measures, as well as off-site data backup for equipment rooms.</li> <li>The Company installs antivirus software to applicable devices and regularly update versions and virus definitions.</li> <li>The Company implements access control devices and personnel management for equipment rooms and manage user data permissions to ensure data confidentiality.</li> <li>Timely update and regular inventory of software, hardware, and user devices for auditing purposes are made.</li> <li>The Company enhances awareness of malicious attacks on emails, software, files, etc. of its employees, and improves their awareness of information security.</li> </ol>
Financial Risks	<ol> <li>Exchange rate and interest rate risks</li> <li>Credit risk</li> <li>Liquidity risk</li> </ol>	<ol> <li>Mitigating risks through timely application of derivative financial instruments, such as forward foreign exchange contracts to hedge against exchange rate risks arising from imports and exports.</li> <li>Signing fixed-rate loan agreements with banks to reduce interest rate fluctuations over the loan period, or opt for short-term loans that can be renegotiated quickly in case of interest rate changes.</li> <li>Monitoring financial status of customers and conducting aging analysis to avoid financial losses caused by customer defaults on contractual obligations.</li> <li>Maintaining sufficient cash and cash equivalents to support the Group's operations and mitigate the impact of cash flow fluctuations; the Company's management supervises the utilization of bank financing facilities and ensures compliance with contract terms.</li> </ol>
Risks from Management of Intellectual Property Rights	Infringement of intellectual properties (e.g. trademarks, patents, or copyrights)	<ol> <li>Signing of licensing agreement is required when granting others the rights of intellectual property.</li> <li>When intellectual property rights are unlawfully infringed, legal personnel of the Company shall proactively work with relevant departments and attorneys at law to take effective protective measures.</li> </ol>

Note 4: The Company recognizes the potential risks and opportunities associated with climate change, both in the present and the future. The processes									
and response measures it undertakes are as follows:									
			0. 1						

Step 1:	Step 2:	Step 3:	Step 4:
Background Information	Evaluating Scopes of Risks	Analyses on Risks and	Setting of Management
Collection	and Operations	Operation Impacts	Measures and Goals
Based on the suggestions			After identifying the risks
from climate-related			and opportunities,
financial disclosure reports		By evaluating the financial	discussions are conducted
and guides on relevant	Based on the scope of	impacts and likelihood of	to explore possible
topics and processes by	covered risks, the	each risk and opportunity	strategies to mitigate the
external experts, the	Company decides to focus	and scoring them	financial impacts of the
Company, after learning	on considering and	accordingly, discussions	risks and set goals for their
the meanings of individual	assessing the risks to	and deliberations are held	achievement; feasible
risks and opportunities,	MERIDA's Headquarters	with senior management	approaches for realizing
conducts data collection	in Taiwan from 2022	and external consultants.	the opportunity are also
and scenario setting	onwards.	Ultimately, three risks and	discussed, and data
(physical risk RCP8.5,	onwards.	one opportunity are	gathering and
NDC scenario, transition		identified.	implementation plans are
risks SSP1-2.6, and SSP5			expected to begin in the
baseline scenario).			coming years.

		MERIDA INDUSTRY CO., LTD. Risk Id	dentification Results			
Risk Type	Risk Topics	Risk Description	Relevant Countermeasures			
	Regulations-Raising the Price for GHG Emission	The Company primarily manufactures generic bicycles and electrical power assist bicycles and actively promotes GHG reduction to align with national policies. Many countries are also implementing carbon taxes or carbon fee systems, progressively increasing the carbon tax rates in stages, which will significantly increase production costs and reduce competitiveness for industries with high carbon emissions or high electricity consumption.	<ul> <li>In the future, the Company will actively comply with international greenhouse gas regulations and calculate emissions according to the reporting formats and cycles specified by each country. The calculated emissions will be reported to the government after verification by third-party verification organizations (related third-party verification fees for carbon inventory: approximately NT\$300,000 per year).</li> <li>The Company has progressively promoted the adoption of ISO 14001 Environmental Management System, ISO 14064-1 Greenhouse Gas Inventory (implemented), and ISO 50001 Energy Management System to establish control over GHG emissions within the Group. The one-time cost of system implementation is estimated to be NT\$600,000, and the cost for periodic ISO system verification is NT\$900,000 per .</li> </ul>			
Transformation Risks	Regulations - 2050 Net-Zero Emission Control 2050	In April 2022, the Taiwanese government renamed the amendment to the "Greenhouse Gas Reduction and Management Act" as the "Climate Change Response Act" and formulated a 2050 net- zero emissions policy. It cannot be ruled out that the government may gradually expand the tax scope to include other industries in the future and take economic measures to achieve net-zero emissions.	<ul> <li>To meet the greenhouse gas reduction and net-zero emissions goals by 2050, the Group has planned to purchase Renewable Energy Certificates (RECs) to offset its carbon emissions from electricity consumption. Based on Taiwan's Nationally Determined Contributions (NDC) target (with baseline year of 2022), a 25% reduction in emissions (2,500 tons) is required by 2030, and a 100% reduction (10,000 tons) is required by 2050. The Company intends to acquire RECs (at approx. NT\$2,500 for each 1,000 kW h consumed) to curb carbon emission from electricity usage.</li> <li>The Company anticipates spending NT\$12.5 Million yuan on RECs in 2030 and NT\$50 Million yuan in 2050.</li> </ul>			
	Market - Changes in Customer Behaviors	Customer requests to reduce the carbon footprint of our main products. Where such request involves the main or auxiliary materials, the Company may respond by replacing them with qualified suppliers or using recycled aluminum materials, and	<ul> <li>Regarding the use of recycled aluminum for the frame by the Company, further discussions with the customers are needed to ensure that the strength meets the specifications. The Company's R&amp;D department will continue to monitor the industrial applications of composite low-carbon materials.</li> <li>The Company intends to prepare a list of material</li> </ul>			

		may diminish the risks of customer order redirecting due failure to achieve to in the future. MERIDA INDUSTRY CO., LTD. Opportunit	substitutions for both main and auxiliary materials and maintain information exchange with suppliers to obtain market updates early and take pre-emptive preparations. y Identification Results
Opportunity Type	Opportunity Topic	Opportunity Description	Relevant Countermeasures
Products and Services	Increased sales of electrical power assist bicycles	Energy conservation and carbon reduction are the trend adopted in various nations, and the electrical power assist bicycles as replacement of transportation running on fossil fuel is the future trend. Electrical power assist bicycles are low-carbon products with promising market prospects as well as opportunities to continuously expand market share, effectively boosting the Company's revenue.	<ul> <li>Continue to develop new the electrical power assist bicycles.</li> <li>Collaborating with customers to develop reduced-plastic packaging, making electrical power assist bicycles even more low-carbon.</li> <li>Providing sales and maintenance training to dealers and bike shops for electrical power assist bicycles.</li> <li>A growth in sales within a short period of time is less feasible due to the higher inventory in the 2023 bicycle industry; however, after inventory clearance in 2024, the electrical power assist bicycles may achieve an annual growth by 5% and more in the Company's projection.</li> </ul>

(7) Implementation of Ethical Corporate Management and its Deviations from the "Ethical Corporate Management Best Practice Principles for TWSE/GTSM Listed Companies" and Reasons:

			Implementation Status (Note 1)	Deviations from the
Evaluation Items	Y	N	Abstract Illustration	"Ethical Corporate Management Best Practice Principles for TWSE/GTSM Listed Companies" and Reasons
<ol> <li>Establishment of ethical corporate management policies and programs</li> <li>Does the Company have a Board-approved ethical corporate management policy and stated in its regulations and external correspondence the ethical corporate management policy and practices, as well as the active commitment of the Board of Directors and management towards enforcement of such policy?</li> <li>Does the Company have mechanisms in place to assess the risk of unethical conduct, and perform</li> </ol>	✓ ✓		<ol> <li>(1) 1. The Company has adopted its "Ethical Corporate Management Best Practice Principles" following approval by the Board of Directors and has disclosed such adoption on the Corporate Website.</li> <li>2. Business philosophy of the Company's: creating unlimited competitiveness and giving back to the corporates and the community through business core of honesty and prudence, and the enthusiasm of mutual assistance.</li> <li>3. The Company is committed to deepening a culture of integrity in its business operations and establishing a sound and well-developed framework for proper commercial operations.</li> <li>(2) The Company requires its directors, managers, employees, and appointees to</li> </ol>	None

			Implementation Status (Note 1)	Deviations from the
Evaluation Items	Y	Ν	Abstract Illustration	"Ethical Corporate Management Best Practice Principles for TWSE/GTSM Listed Companies" and Reasons
<ul> <li>regular analysis and assessment of business activities with higher risk of unethical conduct within the scope of business? Does the Company implement programs to prevent unethical conduct based on the above and ensure the programs cover at least the matters described in Paragraph 2, Article 7 of the Ethical Corporate Management Best Practice Principles for TWSE/TPEx Listed Companies?</li> <li>(3) Does the Company provide clearly the operating procedures, code of conduct, disciplinary actions, and appeal procedures in the programs against unethical conduct? Does the Company enforce the programs above effectively and perform regular reviews and amendments?</li> </ul>	V		<ul> <li>comply with the subparagraphs under Paragraph 2, Article 7 of the Ethical Corporate Management Best Practice Principles for TWSE/TPEx Listed Companies. Furthermore, the Company establishes effective accounting and internal control systems to manage daily business operations, which is supported by the implementation of audit systems to ensure the implementation of mechanisms for assessing unethical conducts.</li> <li>(3) Although the Company has not adopted a dedicated chapter on preventing unethical conducts, yet relevant management regulations governing various operating activities in conjunction with periodic verification over the implementation of relevant systems by the audit personnel are in place to ensure the implementation of ethical corporate management without concerns.</li> </ul>	

			Implementation Status (Note 1)	Deviations from the
Evaluation Items		N	Abstract Illustration	"Ethical Corporate Management Best Practice Principles for TWSE/GTSM Listed Companies" and Reasons
<ul> <li>2. Fulfilling Operations Integrity Policy</li> <li>(1) Does the Company evaluate business partners' ethical records and include ethics-related clauses in business contracts?</li> </ul>			(1) Prior to transactions, the Company evaluates the integrity records of counterparties. All transactional activities must be conducted in accordance with the Company's relevant management regulations. Meanwhile. internal audit personnel periodically audit various transactional matters to prevent unlawful behavior.	
(2) Does the Company have a unit responsible for ethical corporate management on a full-time basis under the Board of Directors which reports the ethical corporate management policy and programs against unethical conduct regularly (at least once a year) to the Board of Directors while overseeing such operations?		<b>~</b>	(2) The Company has not yet established a dedicated unit responsible for promoting corporate ethical management. But each department is responsible for reviewing and fulfilling the Company's responsibilities in terms of corporate ethical management. Internal audit personnel also conduct periodic audits of various transactional matters, with the results regularly reported to the Audit Committee and the Board of Directors.	

	Implementation Status (Note 1)			Deviations from the
Evaluation Items	Y	N	Abstract Illustration	"Ethical Corporate Management Best Practice Principles for TWSE/GTSM Listed Companies" and Reasons
(3) Does the Company establish policies to prevent conflicts of interest and provide appropriate communication channels, and implement it?			(3) The Company's "Rules of Procedure for Board of Directors' Meetings", "Operational Procedure for Management over Prevention of Insider Trading", "Ethical Corporate Management Best Practice Principles", "Code of Ethical Conducts" and other management regulations clearly stipulate principles for directors, managers, and employees to avoid conflicts of interest. Internal audit personnel are also engaged for irregular audits.	
<ul> <li>(4) Does the Company have effective accounting and internal control systems in place to implement ethical corporate management? Does the internal audit unit follow the results of unethical conduct risk assessments and devise audit plans to audit the systems accordingly to prevent unethical conduct, or hire outside accountants to perform the audits?</li> <li>(5) Does the Company regularly hold internal and</li> </ul>			<ul> <li>(4) To ensure the implementation of ethical business practices, the Company has established effective accounting and internal control systems. Internal audit personnel regularly verify compliance with these systems and report their discovery to the Board of Directors.</li> <li>(5) The Company regularly provides information on corporate governance and</li> </ul>	

			Implementation Status (Note 1)	Deviations from the
Evaluation Items	Y	N	Abstract Illustration	"Ethical Corporate Management Best Practice Principles for TWSE/GTSM Listed Companies" and Reasons
external educational trainings on operational integrity?			ethical business practices training courses, notifying directors, members of the Audit Committee, internal personnel, and relevant management units to arrange participation in a timely manner.	
<ul> <li>3. Implementation Status Operation of the Integrity Channel</li> <li>(1) Does the Company establish both a reward/punishment system and an integrity hotline? Can the accused be reached by an appropriate person for follow-up?</li> <li>(2) Does the Company have in place standard operating procedures for investigating accusation cases, as well as follow-up actions and relevant</li> </ul>	✓		<ul> <li>(1) Employees of the Company may file their grievances through reporting to unit supervisors as well as a designated reporting channel mailbox and telephone number publicly disclosed on the Corporate Website. The grievances are further managed and handled by dedicated personnel.</li> <li>(2) When the responsible unit for handling reports accepts the information provided by the whistleblower, they will assign</li> </ul>	None
post-investigation confidentiality measures?			dedicated personnel to investigate and handle the matter. The investigation process, handling procedures, and the	

			Implementation Status (Note 1)	Deviations from the			
Evaluation Items	Y	N	Abstract Illustration	"Ethical Corporate Management Best Practice Principles for TWSE/GTSM Listed Companies" and Reasons			
(3) Does the Company provide proper whistleblower protection?	✓		identity of the parties involved will be held confidential throughout, and whistleblowers will not be subject to any improper dispositions. (3) Same as above.				
<ul> <li>4. Strengthening Information Disclosure</li> <li>(1) Does the Company disclose its ethical corporate management policies and the results of its implementation on the Company's website and MOPS?</li> </ul>			(1) The Company has adopted its Ethical Corporate Management Best Practice Principles and disclosed them on the Corporate Website.				
<ul> <li>5. If the Company has established the ethical corporate management policies based on the Ethical Corporate Management Best-Practice Principles for TWSE/TPEx Listed Companies, please describe any discrepancy between the policies and their implementation: None.</li> </ul>							
6. Other important information to facilitate a better understanding of the Company's ethical corporate management policies (e.g., review and amend its policies): Procurement and sales units of the Company organize procurement and sales meetings inviting vendors and customers to discuss various topics with a view to avoid unethical conducts.							

Note 1: Please specify in Abstract Illustrations no matter if a "Y" or "N" is ticked.

(8) Where Corporate Governance Principles and relevant regulations have been adopted, the Company shall disclose the matters for inquiry of such regulations:

Relevant information has been disclosed on the Corporate Website at https://www.merida.tw.

(9) Other important information sufficient to improve understanding of implementation status for corporate governance may be disclosed altogether:

Information with respect to finance and business of the Company is disclosed on the Corporate Website at an appropriate manner, and is disclosed on "MOPS" on regular or irregular bases in accordance with regulations by the competent authority.

(10) Disclosures Required for the Implementation of the Internal Control System:

1. Internal Control Statement:

## MERIDA INDUSTRY CO., LTD. Statement on Internal Control

Date: March 30, 2023

The Company hereby releases this Statement concerning the results of self-inspection on the Company's internal control system made in 2022:

- 1. The Company is fully aware that establishing, operating, and maintaining an internal control system are the responsibility of its Board of Directors and management. The Company has established such a system aimed at providing reasonable assurance of the achievement of objectives in the effectiveness and efficiency of operations (including profits, performance, and safeguard of asset security), the reliability, timeliness, and transparency of reporting, and compliance with applicable norms and applicable laws, regulations, and bylaws.
- 2. An internal control system has inherent limitations. No matter how perfectly designed, an effective internal control system can provide only reasonable assurance of accomplishing the three objectives mentioned above. Furthermore, the effectiveness of an internal control system may change along with changes in environment or circumstances. The internal control system of the Company contains self-monitoring mechanisms, however, and the Company takes corrective actions as soon as a deficiency is identified.
- 3. The Company judges the design and operating effectiveness of its internal control system based on the criteria provided in the Regulations Governing the Establishment of Internal Control Systems by Service Enterprises in Securities and Futures Markets (hereinbelow, the "Regulations"). The internal control system judgment criteria adopted by the Regulations divide internal control into five elements based on the process of management control: 1. control environment 2. risk assessment 3. control activities 4. information and communications 5. monitoring activities. Each element further contains several items. Please refer to the Regulations for details.
- 4. The Company has assessed the design and operating effectiveness of its internal control system according to the aforesaid criteria.
- 5. Based on the findings of the assessment mentioned in the preceding paragraph, the Company believes that as of December 31, 2022 Note 2 its internal control system (including its supervision and management of subsidiaries and its overall implementation of information security), encompassing internal controls for understanding the degree of achievement of operational effectiveness and efficiency objectives, the reliability, timeliness, and transparency of reporting, and compliance with applicable norms and applicable laws, regulations, and bylaws, is effectively designed and operating, and reasonably assures the achievement of the above-stated objectives.

- 6. This Statement will become a major part of the content of the Company's Annual Report and Prospectus and will be made public. Any falsehood, concealment, or other illegality in the content made public will entail legal liability under Articles 20, 32, 171, and 174 of the Securities and Exchange Act.
- 7. This Statement has been passed by the Board of Directors Meeting of the Company held on March 30, 2023, where none of the <u>12</u> attending directors expressed dissenting opinions, and the remainder all affirmed the content of this Statement.

MERIDA INDUSTRY CO., LTD. Chairman: Tseng Song-Zhu President: Tseng Shang-Yuan

Note 2: The date of the statement is the fiscal year end date.

2. Review on Internal Control System by Entrusted Auditors: Not Applicable.

Note 1: If during the fiscal year there has existed any material deficiency in the design and operation of the internal control system of the securities or futures industry service enterprise, an explanatory section shall be added after paragraph 4 of the Statement on Internal Control, listing and explaining any material deficiencies found in the self-assessment, and the corrective actions and status of corrections taken by the company up to the balance sheet date.

- (11) If, in the Most Recent Year and up to the Date of Publication of the Annual Report, the Company and its internal personnel have been punished according to law, or the Company has punished its internal personnel for violating the internal control system regulations, whose result may have a material impact on shareholders' rights and interests or securities prices, the punishment content, main deficiencies and improvement status shall be specified: None.
- (12) Major Resolutions of Shareholders' Meeting and Board Meetings in the Most Recent Year and up to the Date of Publication of the Annual Report:
  - 1. Regular Shareholders' Meeting: Convened on June 23, 2022.
    - (1) Important Resolutions and Implementation Status Thereof:
      - A. To ratify the Company's 2021 Business Report and Standalone and Consolidated Financial Statements Implementation Status: announced on MOPS following

resolution by the Shareholders' Meeting.

- B. To ratify the Company's 2021 Earnings Distribution
  - Implementation Status: Per 2021 Earnings Distribution, a cash dividend at NT\$8.0 will be distributed for per share held. According to the resolutions by the 2<sup>nd</sup> Board of Directors meeting in 2022, the reference date for distribution is set to August 17, 2022, with distributions set to be completed by September 5, 2022.
- C. To adopt the amendments to the Company's Articles of Incorporation
  - Implementation Status: the proposed item has amended following resolution by the Shareholders' Meeting and then disclosed on the Corporate Website, with relevant matters handled in accordance with the amended procedure(s).
- D. To adopt the amendments to the Company's Rules of Procedure for Shareholders' Meeting
  - Implementation Status: the proposed item has amended following resolution by the Shareholders' Meeting and then disclosed on the Corporate Website, with relevant matters handled in accordance with the amended procedure(s).
- E. To adopt the amendments to the Company's Handling Procedure for Acquisition or Disposal of Assets
  - Implementation Status: the proposed item has amended following resolution by the Shareholders' Meeting and then disclosed on the Corporate Website, with relevant matters handled in

- 2. Board of Directors:
  - (1) The 1<sup>st</sup> Board of Directors meeting in 2022 on January 25, 2022:
    - A. To report the Status of the Company's Internal Audit
    - B. The Company's 2021 Year-End Bonus Distribution to Employees

Resolution: approved and adopted by all attending directors and independent directors.

- C. The Company's Proposal of Employee Salary Adjustment
- Resolution: approved and adopted by all attending directors and independent directors.
- D. To review the Company's Loan of Funds
  - Resolution: approved and adopted by all attending directors and independent directors.
- E. Amendment to the Company's Corporate Social Responsibilities Best Practice Principles
  - Resolution: approved and adopted by all attending directors and independent directors.
- F. Amendment to the Company's Corporate Governance Best Practice Principles
  - Resolution: approved and adopted by all attending directors and independent directors.
- G. Amendment to the Company's Audit Committee Charter Resolution: approved and adopted by all attending directors and independent directors.
- H. Change in Internal Audit Supervisors of the Company
  - Resolution: approved and adopted by all attending directors and independent directors.
- I. Changes in Personnel Appointed to Investee Company of the Company

Resolution: approved and adopted by all attending directors and independent directors.

J. The Company's Proposal to add banks as counterparties for business dealing

- (2) The 2<sup>nd</sup> Board of Directors meeting in 2022 on March 23, 2022:
  - A. To report the Status of the Company's Internal Audit
  - B. To report the Results of 2021 Evaluations on Performance of the Board of Directors
  - C. The Company's 2021 Business Report
  - D. To report the Company's 2022 Business Plans

- E. To report the Overview of Reinvestment Businesses by the Company
- F. Status Report of the Group Operations by Region
- G. The Company's 2021 Distribution of Employees and Directors' Remunerations

Resolution: approved and adopted by all attending directors and independent directors.

H. To ratify the Company's 2021 Business Report

Resolution: approved and adopted by all attending directors and independent directors.

I. To ratify the Company's 2021 Standalone and Consolidated Financial Statements

Resolution: approved and adopted by all attending directors and independent directors.

J. To ratify the Company's 2021 Earnings Distribution

Resolution: approved and adopted by all attending directors and independent directors.

K. To review the Company's 2021 "Statement on Internal Control"

Resolution: approved and adopted by all attending directors and independent directors.

- L. Amendment to the Company's Articles of Incorporation
  - Resolution: approved and adopted by all attending directors and independent directors.
- M. Amendment to the Company's Rules of Procedure for Shareholders' Meeting

Resolution: approved and adopted by all attending directors and independent directors.

N. To review the Company's Loan of Funds

Resolution: approved and adopted by all attending directors and independent directors.

O. To review the Company's 2022 Adjustments to Employees' Salaries

Resolution: approved and adopted by all attending directors and independent directors.

P. Evaluations on Independence and Suitability of the Attesting CPAs for the Company

Resolution: approved and adopted by all attending directors and independent directors.

Q. Amendment to the Company's Handling Procedure for Acquisition or Disposal of Assets

Resolution: approved and adopted by all attending directors and independent directors.

R. To review the Company's 2022 Audit Fees for Attesting CPAs

Resolution: approved and adopted by all attending

directors and independent directors.

- S. Date, Location, Agenda and Relevant Matters for the Company's 2022 Regular Shareholders' Meeting
  - Resolution: approved and adopted by all attending directors and independent directors.
- T. Acceptance of Shareholders' Proposal, Location and Relevant Maters for the Company's 2022 Regular Shareholders' Meeting
  - Resolution: approved and adopted by all attending directors and independent directors.
- (3) The 3<sup>rd</sup> Board of Directors meeting in 2022 on May 10, 2022:
  - A. To report the Status of the Company's Internal Audit
  - B. The Company has completed GHG Inventory and Verification Report by prescribed timeframe
  - C. To report the Status of the Company's Reinvestment Businesses in Q1 2022
  - D. To ratify the Company's Consolidated Financial Statements in Q1 2022
    - Resolution: approved and adopted by all attending directors and independent directors.
  - E. The Company's Proposal of Endorsement and Guarantee to MERIDA Bicycle (CHINA) Co., Ltd.

Resolution: approved and adopted by all attending directors and independent directors.

- F. To review the Company's Loan of Funds
  - Resolution: approved and adopted by all attending directors and independent directors.
- G. Discussions on the new Information Security Officer of the Company
  - Resolution: approved and adopted by all attending directors and independent directors.
- H. Changes in Personnel of the Company

Resolution: approved and adopted by all attending directors and independent directors.

- (4) The 4<sup>th</sup> Board of Directors meeting in 2022 on June 23, 2022:
  - A. To adopt schedules for operations relating to the Company's distribution of 2021 earnings in cash dividend for ordinary shares

- (5) The 5<sup>th</sup> Board of Directors meeting in 2022 on August 11, 2022:A. To report the Status of the Company's Internal Audit
  - B. The Company has completed GHG Inventory and Verification Report by prescribed timeframe
  - C. To report the Status of the Company's Reinvestment Businesses in Q2 2022

E. To ratify the Company's Consolidated Financial Statements in Q2 2022

Resolution: approved and adopted by all attending directors and independent directors.

F. To review the Loan of Funds by the Company and its Subsidiaries

Resolution: approved and adopted by all attending directors and independent directors.

- (6) The 6<sup>th</sup> Board of Directors meeting in 2022 on September 1, 2022:
  - A. To report the Status of the Company's Internal Audit
  - B. To review the Loan of Funds by the Company and its Subsidiaries
    - Resolution: approved and adopted by all attending directors and independent directors.
  - C. The Company's 2021 Distribution of Directors' Remunerations

Resolution: approved and adopted by all attending directors and independent directors.

D. The Company's 2021 Distribution of Employees' Remunerations

Resolution: approved and adopted by all attending directors and independent directors.

E. Amendment to the Company's Rules of Procedure for Board of Directors' Meetings

Resolution: approved and adopted by all attending directors and independent directors.

- (7) The 7<sup>th</sup> Board of Directors meeting in 2022 on November 11, 2022:
  - A. To report the Status of the Company's Internal Audit
  - B. To report the Company's Insuring of "Liability Insurance for Directors and Managers"
  - C. The Company has completed GHG Inventory and Verification Report by prescribed timeframe
  - D. To report the Status of the Company's Reinvestment Businesses in Q3 2022
  - E. To ratify the Company's Consolidated Financial Statements in Q3 2022

Resolution: approved and adopted by all attending directors and independent directors.

F. To review the Loan of Funds by the Company and its Subsidiaries

Resolution: approved and adopted by all attending directors and independent directors.

G. Promulgation of the Company's 2023 Audit Plan Resolution: approved and adopted by all attending directors and independent directors.

H. Amendment to the Company's Corporate Governance Best Practice Principles

Resolution: approved and adopted by all attending directors and independent directors.

I. Amendment to the Company's Operational Procedure for Management over Prevention of Insider Trading Resolution: approved and adopted by all attending

directors and independent directors.

J. Promulgation of the Company's Sustainability Report Preparation and Filing Procedure

Resolution: approved and adopted by all attending directors and independent directors.

K. The loans of MERIDA Bicycle (CHINA) Co., Ltd. under commission to MERIDA Bicycle (Jiangsu) Co., Ltd.

Resolution: approved and adopted by all attending directors and independent directors.

- (8) The 1<sup>st</sup> Board of Directors meeting in 2023 on January 13, 2023:
  - A. To report the Status of the Company's Internal Audit
  - B. The Company has completed GHG Inventory and Verification Report by prescribed timeframe
  - C. The Company's 2022 Year-End Bonus Distribution to Employees

Resolution: approved and adopted by all attending directors and independent directors.

- D. The Company's Proposal of Employee Salary Adjustment Resolution: approved and adopted by all attending directors and independent directors.
- E. To review the Company's Loan of Funds

Resolution: approved and adopted by all attending directors and independent directors.

F. Amendment to the Company's Corporate Governance Best Practice Principles

Resolution: approved and adopted by all attending directors and independent directors.

G. Amendment to the Company's Sustainable Development Best Practice Principles

Resolution: approved and adopted by all attending directors and independent directors.

H. Changes in Personnel of the Company (I)

- I. Changes in Personnel of the Company (II)
  - Resolution: approved and adopted by all attending directors and independent directors.

(9) The 2<sup>nd</sup> Board of Directors meeting in 2023 on March 15, 2023:
 A. To report the Overview of Reinvestment Businesses by the

- B. To ratify the Company's Self-assessed Consolidated Financial Statements in 2022
  - Resolution: approved and adopted by all attending directors and independent directors.
- C. Amendment to the Company's Articles of Incorporation Resolution: approved and adopted by all attending directors and independent directors.
- D. Date, Location, Agenda and Relevant Matters for the Company's 2023 Regular Shareholders' Meeting
  - Resolution: approved and adopted by all attending directors and independent directors.
- E. Acceptance of Shareholders' Proposal, Location and Relevant Maters for the Company's 2023 Regular Shareholders' Meeting
  - Resolution: approved and adopted by all attending directors and independent directors.
- (10) Board of Directors: The 3<sup>rd</sup> Board of Directors meeting in 2023 on March 30, 2023:
  - A. To report the Status of the Company's Internal Audit
  - B. To report the Results of Evaluations on Performance of the Board of Directors in 2022
  - C. The Company's 2022 Business Report
  - D. To report the Company's 2023 Business Plans
  - E. To report the Overview of Reinvestment Businesses by the Company
  - F. The Company's 2022 Distribution of Employees and Directors' Remunerations

Resolution: approved and adopted by all attending directors and independent directors.

- G. To ratify the Company's 2022 Business Report
- Resolution: approved and adopted by all attending directors and independent directors.
- H. To ratify the Company's 2022 Standalone and Consolidated Financial Statements

Resolution: approved and adopted by all attending directors and independent directors.

- I. To ratify the Company's 2022 Earnings Distribution
  - Resolution: approved and adopted by all attending directors and independent directors.
- J. To review the Company's 2022 "Statement on Internal Control"

A. To report the Overview of Reinvestment Businesses by the Company

K. To review the Loan of Funds by the Company and its Subsidiaries

Resolution: approved and adopted by all attending directors and independent directors.

L. To review the Company's 2023 Adjustments to Employees' Salaries

Resolution: approved and adopted by all attending directors and independent directors.

M. Evaluations on Independence and Suitability of the Attesting CPAs for the Company

Resolution: approved and adopted by all attending directors and independent directors.

N. Proposal for Pre-emptive Approval of Non-Assurance Services to the Company and its Subsidiaries by the Attesting CPA, the Affiliating Accounting Firm and their Affiliated Enterprises

Resolution: approved and adopted by all attending directors and independent directors.

O. To review the Company's 2023 Audit Fees for Attesting CPAs

Resolution: approved and adopted by all attending directors and independent directors.

- P. Replacement of the Attesting CPAs for the Company Resolution: approved and adopted by all attending directors and independent directors.
- Q. Credit by ING Bank N.V. to Reinvestment Businesses of the Company

Resolution: approved and adopted by all attending directors and independent directors.

(13) Major Issues of Record or Written Statements Made by Any Director or Supervisor Dissenting to Important Resolutions Passed by the Board of Directors in the Most Recent Year and up to the Date of Publication of the Annual Report: None. (14) Resignation or Dismissal of the Company's Key Individuals including the Chairman, President, Accounting Manager, Finance Manager, Internal Audit Supervisor, and R&D Supervisor:

June 1, 2023

				,	
Title	Name Date of Assumption Date of Discharge		Data of Discharge	Reason for	
THE	Inallie	Date of Assumption	Date of Discharge	Resignation/Discharge	
Associato	Mana			Adjustment to Duties	
Associate	0		March 2, 2022	of Internal Audit	
Manager	Lung-Jin			Supervisor	
Carrian				Adjustment to Duties	
Senior	Shih Miao-	March 2, 2022		of Internal Audit	
Specialist	ĸu			Supervisor	
President	Tseng		Echrycery 1 2022	Adjustment to Duties	
President	Song-Zhu		February 1, 2023	of President	
D	Tseng	E-1		Adjustment to Duties	
President	Shang-Yuan	February 1, 2023		of President	
Note Relev	Note: Relevant Personnel of the Company refers to the Chairman President Accounting				

Note: Relevant Personnel of the Company refers to the Chairman, President, Accounting Manager, Finance Manager, Internal Audit Supervisor, R&D Supervisor, etc.

## iv. Information Regarding the Company's Audit Fee

#### (1) CPA Audit Fee Information

CPA Professional Charges for the services to the Company has been reviewed and adopted by the Audit Committee and then submitted to the Board of Directors for approval

Unit: NT\$ thousand

Accounting Firm	Name of CPA	Period Covered by CPA's Audit	Audit Fee	Non- Audit Fee	Total	Remarks
Deloitte & Touche Taiwan	Shu-Chin Chiang Done-Yuin Tseng	2022/1/1~ 2022/12/31	5,520		5,520	
Deloitte & Touche Taiwan	Kang Yu- Yeh			2,942	2,942	Audit Fees on Tax Compliance Audit, Business Tax Direct Deduction Method, Master File, Country-by-Country Report, Transfer Pricing Report, etc.

Note: If there is any replacement of accountants or accounting firms in the Company this year, please indicate the period of audit and the reasons for replacement in the Remarks column, and disclose in order the information of professional charge payments on audit services and nonaudit services. For charges on non-auditing services, please append notes on the description of services.

- (2) Where a replacement of accounting firm is made and the audit fee paid in the year of replacement is less than the audit fee in the previous year, the amount and reasons for the audit fee before and after the replacement shall be disclosed:
- (3) Where audit fees have decreased by more than 10% compared with the previous year, the amount, proportion and reasons for the decrease in audit fees shall be disclosed: None.

# v. Replacement of CPAs

(1) Regarding the former CPA:

Replacement Date	Adopted through resolution in the 3rd Board of Directors Meeting in 2023 held on March 30, 2023				
Replacement reasons and explanations	Adju	stment of interna	al duties of the accounting firm		
Describe subother the	 Statı	Parties Is	СРА	The Company	
Describe whether the Company terminated or the CPA did not accept	<b>* *</b>		Notified by the accounting firm through letter to the		
the appointment	`	tinued) pintment	Company		
Other issues (except for unqualified issues) in the audit reports within the last two years	Not	Applicable			
		Not Applicable	Accounting principractices	ples or	
Differences with the	Yes	Not Applicable	Disclosure of Fina Statements	ncial	
Company		Not Applicable	Audit scope or ste	ps	
1 5		Not Applicable	Others		
	No				
	Spec	ify Details:			
Other Revealed Matters (Matters to be disclosed under items 1-4 through 1-7, Subparagraph 6, Article 10 of these Regulations by the former CPA)	Not	Applicable			

(2) Regarding the successor CPA:

Name of accounting firm	Deloitte & Touche Taiwan
Name of CPA	Wu Shao-Jun, Done-Yuin Tseng
	Adopted through resolution in the 3rd Board of Directors Meeting in 2023 held on March 30, 2023

Consultation results and opinions on accounting treatments or principles with respect to specified transactions and the company's financial reports that the CPA might issue prior to the engagement.	Not Applicable
Succeeding CPA's written opinion of disagreement toward the former CPA	Not Applicable

(3) Response in accordance with matters under items 1 and 2-3, Subparagraph 6, Article 10 of these Regulations by the former CPA: Not Applicable.

# vi. Evaluation Report on Independence and Suitability of the Company's CPAs

The evaluation on the independence and suitability of the attesting CPAs for the Company in accordance with Article 29 of the "Corporate Governance Best Practice Principles for TWSE/TPEx Listed Companies" and with reference of Code of Professional Ethics of CPAs in the Republic of China is as follows: (reported to the Company's 3<sup>rd</sup> Board of Directors meeting in 2023)

Evaluation on Independence and Suitability of CPAs of MERIDA INDUSTRY

<u>CO., LTD.</u>

# 1. Independence Evaluation

Date of Evaluation: 2023/3/30

				Evaluatio	on Result
Item	Indicator	Yes		Meets independence	Does not meet independence
1	The CPA of the Company holds shares of the Company.		$\checkmark$	$\checkmark$	
2	The CPA of the Company is engaged in loan of money from the Company.		$\checkmark$	$\checkmark$	
3	The CPA of the Company is engaged in joint investment or revenue sharing with the Company.		$\checkmark$	$\checkmark$	
4	The CPA of the Company is employed by the Company two years prior to the start of auditing and attesting or within one year from the date of dismissal.		$\checkmark$	$\checkmark$	

5	The CPA of the Company takes concurrent role of the Company with regular works of and receives regular pays from the Company e.g. person in charge, director, supervisor, manager or employee.		$\checkmark$	$\checkmark$	
6	The CPA of the Company is a spouse, lineal relative, lineal relative by marriage or collateral relatives by blood with a management personnel of the Company.		$\checkmark$	$\checkmark$	
7	The CPA of the Company has the management capacity which may influence decision-making of the Company.		$\checkmark$	$\checkmark$	
8	The CPA of the Company directly or indirectly implies any form of relationship or use inducements to solicit business.		$\checkmark$	$\checkmark$	
9	The CPA of the Company receives commissions related to the Company's business.			$\checkmark$	
10	The CPA of the Company enters into prior agreement with the Company regarding the amount or method of payment of fees.			$\checkmark$	
11	The CPA of the Company bases the fees for services on achieving a specific finding or result.		$\checkmark$	$\checkmark$	
12	The CPA of the Company keeps entrusted matters confidential and does not disclose them without the consent of the Company, except as required by professional standards or legal regulations.	$\checkmark$		$\checkmark$	
13	The CPA of the Company shall not have any detrimental intentions towards the Company or third parties using any secrets obtained in the course of their business.	$\checkmark$		$\checkmark$	
14	The proportion of non-audit services provided by the Company's accounting firm will affect affect independence.		$\checkmark$	$\checkmark$	
15	The cumulative years of providing audit services by a CPA of the Company may affect independence.		$\checkmark$	$\checkmark$	

# 2. Suitability Evaluation

Acresta	Aspects Specific Indicators Meaning of Indicator		V	NT	Evaluatio	on Result
Aspects	Specific Indicators	Meaning of Indicator	Y	Ν	Criteria met	Criteria not met
	CPA Qualifications	Is the CPA of the Company qualified to perform accounting services?	$\checkmark$		$\checkmark$	
	Knowledge of Related Industry	Does the CPA of the Company possess relevant industry knowledge to facilitate the conduct of audit work?	$\checkmark$		$\checkmark$	
Professionalism	Foundations for Execution of Financial Statement Audit Tasks	Do the CPAs perform financial statement audits in accordance with the "Generally Accepted Auditing Standards" and the "Regulations Governing Auditing and Attestation of Financial Statements by Certified Public Accountant"?			V	
	Auditing Experience	Do the CPAs and audit staff have sufficient audit experience to perform audit work?	$\checkmark$		$\checkmark$	
	Training Hours	Have the CPAs and audit statt received adequate education and training to acquire professional knowledge and skills?	$\checkmark$		$\checkmark$	
	Turnover	Does the accounting firm maintain a sufficient number of experienced personnel?	$\checkmark$		$\checkmark$	
	Professional Support	Does the accounting firm have an adequate number of non-audit professionals, including computer auditors and valuation experts, to support the audit team?	$\checkmark$		V	
	CPA Burden	Are the number of audit engagements and the hours devoted to audit work by the CPAs excessive?		$\checkmark$	$\checkmark$	
		Is the allocation of resources by the audit team appropriate at each stage of the audit?	$\checkmark$		$\checkmark$	
Quality Control	Status of Engagement Quality Control Recheck (EQCR)	Is the EQCR devoting sufficient time to perform the review of audit engagements?	$\checkmark$		$\checkmark$	
	Support	Does the accounting firm have sufficient quality control resources, including risk management and professional advisors, to support the audit team?	$\checkmark$		$\checkmark$	
Supervision	Unconformities in External Examinations and Dispositions	Is the accounting firm's quality control and execution of audit	$\checkmark$		$\checkmark$	
	Submission of Letter by Competent Authority for Improvement	control and execution of audif engagements in compliance with relevant laws and standards?			$\checkmark$	
Ability for Innovation		Does the accounting firm demonstrate a commitment to enhancing audit quality, including the adoption or planning of initiatives to improve audit quality?			$\checkmark$	

vii. Engagement with CPA Firm of the Company's Auditing and Attesting CPA or its Related Business by Chairman, President and the Manager in Charge of Finance or Accounting in the Most Recent Year: Not Applicable.

## viii. Changes in Share Ownership Transfer and Pledge of Shares by Directors, Independent Directors, Managers and Shareholders with Shareholding over 10% in the Most Recent Year and up to the Date of Publication of the Annual Report

	1			Unit.	Snares
		20	22	As of Apr	il 30, 2023
	Name	Increase	Increase	Increase	Increase
		(Decrease)	(Decrease)	(Decrease)	(Decrease)
Title (Note 1)		• • • •	in Number	```	`` /
		of Shares	of Shares	of Shares	of Shares
		Held	Pledged	Held	Pledged
Chairman and	ToopaCopa	Tielu	Tieugeu	Tielu	Tleugeu
President	Tseng Song- Zhu (Note 3)	0	0	0	0
riesident	, , ,				
Director	Tseng Song-	0	0	0	0
	Ling Teap a Lu				
Director	Tseng-Lu Min-Hua	270,000	0	30,000	0
Diversion		0	0	0	0
Director	Luo Cai-Ren	0	0	0	0
	Ding-Sheng				
	Investment				
Director	Co., Ltd.	0	0	0	0
	Rep.:				
	Tseng Hui-				
	Juan				
	Ding-Hung				
	Investment				
	Co., Ltd.				
	Rep.:		0	0	
Director	Zheng Wen-	0			0
2	Xiang				-
	Yuan Qi-Bin				
	Lai Ru-Ding				
	Tseng Ching-				
	Cheng				
Independent	Chen Shui-	0	0	0	0
Director	Jin	Ŭ	Ű	Ű	Ű
Independent	Chen Jian-	0	0	0	0
Director	Nan	Ŭ			
Independent	Tsai Wu-	0	0	0	0
Director	Ying	Ű	Ű	Ű	0
Independent	Lei Shin-	0	0	0	0
Director	Jung	0	0	0	0
President	Tseng				
	Shang-Yuan	0	0	0	0
	(Note 3)				
Vice President	Zheng Wen-	0	0	0	0
	Xiang	0	0	0	0
Vice President	Yuan Qi-Bin	0	0	0	0

 (1) Changes in Equity for Directors, Independent Directors, Manager and Major Shareholders: Unit: Shares

Vice President	Lai Ru-Ding	0	0	0	0
Vice President	Tseng Ching- Cheng	0	0	0	0
Associate Manager	Wang Lung- Jin (Note 4)	0	0	0	0
Associate Manager	Li Bo-Lin	0	0	0	0
Associate Manager	Lai Tong- Sha	0	0	0	0
Associate Manager	Chang Zheng-Yong	0	0	0	0
Associate Manager	Wu Yu-Fan	9	0	0	0
Associate Manager	Wu Min- Fang	0	0	0	0
Associate Manager	Chang Wen- Jie	0	0	0	0
Associate Manager	Tang Jia- Hung (Note 5)	0	0	0	0
Associate Manager	Tsai Wei- Sheng	0	0	0	0
Associate Manager	Liu Ming- Gen	0	0	0	0
Associate Manager	Shih Qi- Xiang (Note 6)	0	0	0	0
Associate Manager	Shih Wen- Lin (Note 7)	0	0	0	0
Major Shareholder	Tseng Song- Zhu	0	0	0	0

Note 1: Shareholders holding more than 10 percent of the total shares of the Company shall be designated as major shareholder and shall be listed separately.

Note 2: The following table shall be entered where the counterparty of equity transfer or pledge is a related party.

Note 3: The President Tseng Song-Zhu was relieved office on February 1, 2023, and the successor President Tseng Shang-Yuan assumed office on February 1, 2023.

Note 4: The Associate Manager Wang Lung-Jin announced his retirement on March 2, 2022.

Note 5: The Associate Manager Tang Jia-Hung announced his retirement on February 28, 2023.

Note 6: The Associate Manager Shih Qi-Xiang assumed office on June 1, 2022.

Note 7: The Associate Manager Shih Wen-Lin assumed office on January 1, 2023.

- (2) Information of Equity Transfers by Directors, Independent Directors, Managers and Major Shareholders: None.
- (3) Information of Equity Pledge by Directors, Independent Directors, Managers and Major Shareholders: None.

ix. Relationship among the Top	p Ten Shareholders:
--------------------------------	---------------------

April 30, 2023 Unit	: Shares
---------------------	----------

							-		
Name (Note 1)	Shares Held by the Shareholder		Number of Shares Held by Spouse or Minor Children		Total of Shares Held under Nominees		Other Top 10 Major Shareholder(s) having a spousal relationship or 2nd Degree of Kinship, and the Title/Name and Relations. (Note 3)		Remar ks
	Shares	Shar ehol ding Ratio (%)	Shares	Shar ehol ding Ratio (%)	Shar es	Shar ehol ding Ratio (%)	Title (or Name)	Relations	
Tseng Song- Zhu	48,664,715	16.28	8,900,819	2.98	0	0	Tseng-Lu Min-Hua Tseng Shang-Yuan	Married Couple Father- Son	
Cathay Life Insurance Co., Ltd.	23,684,414	7.92	0	0	0	0	None	None	
JPMorgan Chase Bank N.A., Taipei Branch Custodian - Schroder International Selection Fund- Asia Absolute Return Investment Account	10,368,000	3.47	0	0	0	0	None	None	
Chunghwa Post Co., Ltd.	10,254,100	3.43	0	0	0	0	None	None	
Tseng-Lu Min- Hua	8,900,819	2.98	48,664,715	16.28	0	0	Tseng Song-Zhu Tseng Shang-Yuan	Married Couple Mother- Son	
Fubon Life Insurance Co., Ltd.	7,930,000	2.65	0	0	0	0	None	None	
Tseng Shang- Yuan	7,606,000	2.54	600,000	0.20	0	0	Tseng Song-Zhu Tseng-Lu Min-Hua	Father- Son Mother- Son	
Ding-Sheng	7,314,925	2.45	0	0	0	0	None	None	

Investment Co., Ltd.									
Citibank (Taiwan) Custodian- Netherlands Pension Funds Investment Account	6,810,000	2.28	0	0	0	0	None	None	
Tseng Song- Ling	5,692,934	1.90	0	0	0	0	None	None	

Note 1: Full list of top 10 shareholders shall be disclosed. Name of Corporate Shareholder and Name of Representative shall be listed separately where the shareholder is a corporate shareholder.

Note 2: The calculation of shareholding ratio shall be made in separation by number of shares held under own name, number of shares held by spouse or minor children, or number of shares held under the name of other parties.

Note 3: Shareholders listed above includes legal persons and natural persons, whose relationships shall be disclosed in accordance with Regulations Governing the Preparation of Financial Reports by Securities Issuers.

## x. Shares held by Directors, Independent Directors, Managers, and Enterprises directly or indirectly Controlled by the Company in the Same Reinvestment Business

			М	arch 31, 20	23 Unit: S	Shares, %
Reinvestment Business (Note)	Investment by the Company		Investments by Directors, Independent Directors, Managers or Businesses the Company has Direct/Indirect Control Over		Comprehensive Investments	
	Number of Shares	Shareholdin g Ratio	Number of Shares	Shareholdi ng Ratio	Number of Shares	Shareholdi ng Ratio
MERIDA BICYCLES Ltd.	481,763	_	0		481,763	
MERIDA NORGE AS	198,000	75.00	0	0%	198,000	75.00
MERIDA International (B.V.I) Ltd.	42,500,000	100.00	0	0%	42,500,000	100.00
MERIDA BENELUX B.V.	766,126	60.00	0	0%	766,126	60.00
(DE) MERIDA & CENTURION GERMANY GmbH	No outstandin g shares	51.00	0	0%	No outstanding shares	51.00
MERIDA POLSKA SP.ZO.O	100	74.07	0	0%	100	74.07
(US) Specialized Bike Components, Inc.	3,409,982	35.39	0	0%	3,409,982	35.39
MERIDA SLOVAKIA S.R.O.	No outstandin g shares	30.00	0	0%	No outstanding shares	30.00
MERIDA CZECH S.R.O.	No outstandin g shares	45.00	0	0%	No outstanding shares	45.00
SAIL+SURF PRODUKTIONS- UND HANDELSGESELLSCHAFT M.B.H.	No outstandin g shares	40.00	0	0%	No outstanding shares	40.00
MERIDA BIKES SWE S.A.	448	36.36	0	0%	448	36.36
MERIDA JAPAN CO., LTD.	1,800	90.00	0	0%	1,800	90.00
MERIDA ITALY S.R.L.	559,050	27.27	0	0%	559,050	27.27
MERIDA KOREA INC.	76,560	40.00	0	0%	76,560	40.00
WideDoctor (International) Enterprise Co., Ltd.	690,000	25.56	0	0%	690,000	25.56

Note: Long-term investments under equity method by the Company.

### **IV. Fundraising Status**

## i. Implementations of Capital and Shares, Corporate Bonds, Preferred Shares, Global Depositary Receipts, Employee Share Subscription Warrants, Restricted Stock Awards and M&A (incl. Merger, Acquisition and Demerger)

-						<b>O</b> III. 119, 0		
	P	Authorized Capital Paid-in Capital		n Capital	Remarks			
Year & Month	Par Value (NT\$)	Shares	Amount	Shares	Amount	Source of Capital	Capital Increa sed by Assets Other than Cash	Oth ers
2014. 9	10	350,000,000	3,500,000,000	298,983,800	2,989,838,000	Capitalization of Retained Earnings NT\$142,373,240 Effective Date of FSC: 16 July 2014 Letter No.: 16 July 2014 Letter Financial- Supervisory- Securities- Corporate- 1030027086 Effective date of MoEA: 3 September, 2014 Letter No.: 3 September 2014 MoEA-Shou- Shang-Zi-No. 10301182700	None	Non e

## (1). 1 Source of Capital:

Unit: NT\$, Shares

Note 1: Information for the year ending on the date of annual report publication shall be provided.

Note 2: The date and letter number of effective (approval) shall be indicated in the capital increase.

Note 3: Where shares are issued for less than par value, they shall be designated in a prominent manner.

Note 4: Where the share contribution is made by monetary claims or technologies shall be specified, and the types and amounts of the contribution shall be noted.

Note 5: Private placement shall be designated in a prominent manner.

#### 2. Type of Share:

	Unit: Shares						
Turno of							
Type of Share	Outstanding Shares (Note)	No Outstanding Shares	Total	Remarks			
Ordinary Shares	298,983,800	51,016,200	350,000,000	TWSE Listed			

Note: Please indicate whether the stock is of TWSE/TPEx Listed Companies (where it is restricted to TWSE or TPEx Listed traders shall be noted).

# (2) Shareholder Composition:

		-			Ap	ril 30, 2023
Shareholder Composition Quantity	Governmi	Financial Institutions	Other Legal Persons	Domestic Natural Persons	Foreign Institutions & Natural Persons	Total
Number of Shareholders	3	14	312	37,227	339	37,895
Shareholding (shares)	2,308,450	48,627,005	14,467,252	126,753,860	106,827,233	298,983,800
Shareholding Percentage	0.77%	16.26%	4.84%	42.40%	35.73%	100.00%

Note: TWSE (TPEx) primary listing companies and emerging stocks on the TPEx companies shall be disclosed the shareholding ratio from the investment of Mainland Area enterprise; "Mainland Area enterprise" means a juristic person, group, or other institution of the Mainland Area, or a company in which the same have invested in a third jurisdiction in accordance with Article 3 of the Regulations Governing Permission for People from the Mainland Area to Invest in Taiwan.

# (3) Distribution of Equity:

1.Ordinary Shares:

			April 30, 2023
Shareholding Bracket	Number of Shareholde rs	Total Shares Held	Shareholdin g Ratio (%)
1 to 999	29,340	1,690,224	0.57%
1,000 to 5,000	7,232	13,140,460	4.40%
5,001 to 10,000	625	4,678,369	1.56%
10,001 to 15,000	177	2,251,119	0.75%
15,001 to 20,000	104	1,895,320	0.63%
20,001 to 30,000	89	2,223,024	0.74%
30,001 to 40,000	50	1,767,572	0.59%
40,001 to 50,000	21	947,762	0.32%
50,001 to 100,000	72	5,253,782	1.76%
100,001 to 200,000	45	6,396,540	2.14%
200,001 to 400,000	48	13,606,699	4.55%
400,001 to 600,000	18	8,698,454	2.91%
600,001 to 800,000	12	8,565,899	2.87%
800,001 to 1,000,000	15	13,846,171	4.63%
1,000,001 and Over	47	214,022,405	71.58%
Total	37,895	298,983,800	100.00%

2. Preferred Shares: None.

(4) List of Major Shareholders:

April 30, 2023

Shares Name of Major Shareholders	Shares Held	Shareholding Ratio (%)
Tseng Song-Zhu	48,664,715	16.28%
Cathay Life Insurance Company, Ltd.	23,684,414	7.92%

				Uı	nit: NT\$
	Ye	ar	2021	2022	As of March 31,
Items			2021	2022	2023 (Note 8)
	Highest		368.00	334.00	193.00
Price	Lowest		233.00	162.50	157.00
per Share (Note1)	Average		302.87	231.25	176.70
(10001)	Before Dis	stribution	59.38	68.85	70.37
Net Wort per Share (Note2)	Before Distribution After Distribution		51.38	2022 Earnings Distribution pending resolution by the Shareholders' Meeting	-
	Number o Average S	of Weighted- Shares	298,983,800	298,983,800	298,983,800
EPS (Note3)	EPS	Before Retrospective Adjustment After	15.55	11.34	1.89
		Retrospective Adjustment	-	-	-
Divide nd per	Cash Dividend	Preferred Shares Ordinary Shares	NT 8/Share	2022 Earnings Distribution pending resolution by the Shareholders' Meeting	-
Share	Stock	From Earnings	-	-	-
	Dividends Distribution	From Capital Surplus	-	-	-
	Preferred	ve Undistributed Shares Dividend vusand, (Note4))	-	-	-
	Price-Earn	nings Ratio (Note5)	19.48	20.39	-
ROI Analys	Price-Divi 6)	idend Ratio (Note	37.86	2022 Earnings Distribution pending resolution by the Shareholders' Meeting	-
is	Dividend	Yield (Note7)	2.64%	2022 Earnings Distribution pending resolution by the Shareholders' Meeting	-

(5) Market Price, Net Worth, Earnings, and Dividends per Share in the Last Two Years:

\* If there is a transfer of earnings or capital surplus into equity allotment, the market

price and cash dividend adjusted retrospectively according to the number of shares issued shall be disclosed.

Note 1: Highest and lowest market prices of ordinary shares in each year shall be listed, and the average market prices of each year shall be calculated according to the turnover value and volume of each year.

Note 2: Please enter the column by referring to the number of shares issued at the end of the year and the distribution according to the resolution of the Board of Directors of the current year or shareholders' meeting of the following year.

Note 3: If there is a need for retrospective adjustment due to bonus share issuance, the EPS before and after adjustment shall be listed.

Note 4: Where it is provided in the condition of issuance for equity securities that the dividends undistributed for the said year may be cumulated and distributed at the year with earnings, the cumulative undistributed dividends up to the current year shall be disclosed separately.

Note 5: Price-Earnings Ratio=Average Closing Price of the Year/EPS.

Note 6: Price-Dividend Ratio=Average Closing Price of the Year/Cash Dividend per Share.

Note 7: Dividend Yield=Cash Dividend per Share/Average Closing Price of the Year.

Note 8: Net Worth per Share and EPS shall contain the data audited (checked) by the accountant in the most recent quarter up to the date of publication of the annual report; the remaining columns shall be entered in with the data of the year up to the date of annual report publication.

(6) Dividend Policy of the Company and its Implementation

1. Dividend Policy:

After closing of accounts, if there are earnings, the Company shall first pay the tax, make up the losses for the preceding years, and set aside a legal reserve of 10% of the net profit. Where such legal reserve amounts to the total paid-in capital, this provision shall not apply. Aside from the aforesaid legal reserve, the Company may set aside another sum as special reserve or revert such sum in accordance with relevant laws and regulations; if there are still earnings after the aforesaid distribution, a proposal for distribution of shareholders' dividend and bonuses may be proposed by the Board of Directors and submit to the shareholders' meeting for resolution and distribution.

The total shareholders' dividend shall be between 10 and 80 percent of the earnings distributable for the year, among which the cash dividend shall not be fewer than 10 percent of the total shareholders' dividend.

2. Proposal for Dividend Distribution presented in this Shareholders' Meeting:

Regarding the Company's 2022 Earnings Distribution, it is proposed to distribute from the distributable earnings of 2022 based on the current outstanding shares of 298,983,800 shares. The distribution per share is calculated at NT\$7, rounded down to the NT\$, resulting in a total of NT\$2,092,886,600. The distribution will be made entirely in cash. Fractional shares less than NT\$1 will be transferred to Employee Welfare Committee of the Company. The specific ex-dividend date and distribution details will be determined by the Board of Directors under authorization after resolved at the Company's Regular Shareholders' Meeting.

3. Explanations on Significant Changes Anticipated: None.

(7) Effect upon business performance and earnings per share of any stock dividend distribution proposed or adopted at the most recent shareholders' meeting:

Not applicable as the earnings distribution proposed to this Shareholders' Meeting will involve only the distribution of cash dividend and will be of no concern of stock dividend distribution, and the Company did not disclose its financial forecast for the year 2023.

(8) Compensations of Employees and Directors:

1. Percentage or Scope of Compensations of Employees and Directors under the Company's Articles of Incorporation:

Where there is a profit for the Company in a fiscal year, a portion no less than 5% of the profit shall be distributed as employees' compensation and a portion no higher than 5% shall be distributed as directors' compensation. However, the cumulative losses of the Company shall have been covered first.

Where the Company distributes employees' compensations, such distribution may be made in stock or cash, whilst the distribution of directors' compensations may only be made in cash. Such distribution may be made after a resolution has been adopted by a majority vote at a meeting of the Board of Directors attended by two-thirds of the total number of directors; and in addition thereto a report of such distribution shall be submitted to the shareholders' meeting.

Parties entitled to receive Employees' Compensations may include employees may include the employees of subsidiaries of the Company meeting certain specific requirements adopted by the Board of Directors under authorization.

- 2. Estimation basis for employees and directors 'compensations in the current period; calculation basis for shares distributed as employees' compensation, and Accounting handling for deviations of actual distribution amount from estimates:
  - (1) Estimation basis for employees and directors 'compensations in the current period: In accordance with Article 32 of the Company's Articles of Incorporation and resolutions in the 3<sup>rd</sup> Board of Directors meeting in 2023, the Company's pretax profit prior to deductions of employees and directors' compensations is NT\$4,700,148,185. 6.0% of the profit as the employees' compensation at NT\$282,008,891 and 2.6% of the profit as the directors' compensation at NT\$122,203,853 to be distributed fully in cash have been proposed.
  - (2) Calculation basis for shares distributed as employees' compensation: Not applicable as the 2022 employees' compensation is fully estimated in cash.
  - (3) Accounting handling for deviations of actual distribution amount from estimates: When there is a significant change in the amount of distributions approved by the Board of Directors prior to the release date of the Standalone financial report for the current year, the adjustment to the previously recorded expenses for the year will be made. If there are further changes in the amount after the release date of the standalone financial report for the current year, they will be accounted for based on accounting estimates and adjusted in the upcoming year.
- 3. Distribution of Compensation adopted by the Board of Directors:

- (1) Amounts of Employees' Compensation and Directors and Independent Directors' Compensation distributed in cash or stock:
  - A. Employees' Compensation: NT\$282,008,891.
  - B. Directors' Compensation: NT\$122,203,853.
  - C. All made in cash.
- (2) The proportions of employees' compensation made in cash to after-tax profits of the current standalone or individual financial reports and total employees' compensation: Not applicable as the 2022 employees' compensation is fully estimated in cash by the Board of Directors.
- 4. Actual distribution of the employees' and directors and independent directors' compensations in the preceding year (incl. number of shares, amount and stock price distributed):
  - (1) Employees' Compensation: NT\$386,700,080, all made in cash.
  - (2) Directors' and Independent Directors' Compensation: NT\$167,570,035.
  - (3) The actual amounts distributed as employees' and directors and independent directors' compensations are consistent with the recognized amounts.
- (9) Implementation Status of Buyback of Company Shares by the Company: None.
- (10) Implementation Status of Corporate Bonds: None.
- (11) Implementation Status of Preferred Shares: None.
- (12) Implementation Status of Global Depository Receipt (GDR): None.
- (13) Implementation Status of Employee Stock Warrant: None.
- (14) Implementation Status of Restricted Stock Awards and Merger (incl. merger, acquisition and demerger): None.

#### ii. Capital Utilization Plans and their Implementations:

Outstanding or recently completed securities issuances or private placements with unrealized implementation status within the past three years as of March 31, 2023: None.

#### **V.** Operation Overview

#### i. Scope of Business

(1) Business Activities:

- 1. Scope of Business:
  - (1) Manufacturing, assembly, and trading of bicycles and their components as well as outsourcing.
  - (2) Manufacturing, assembly, and trading of motorized bicycles and their components.
  - (3) Manufacturing, assembly, and trading of electrical bicycles and their components.
  - (4) Importing, exporting, and trading of speedometers.
  - (5) Manufacturing, assembly, and trading of fitness bikes and their components.
  - (6) Import and export business related to the aforementioned products and equipment.
  - (7) Commissioning construction firms for the rental and sale of public housing and commercial buildings.
  - (8) C805050 Industrial Plastic Products Manufacturing.
  - (9) CC01080 Electronics Components Manufacturing.
  - (10) CC01050 Data Storage Media Units Manufacturing.
  - (11) CA01990 Other Non-ferrous Metal Basic Industries (zinc, aluminum, magnesium, copper, titanium alloy smelting and forging, die-casting, extrusion, drawing).
  - (12) CA02990 Other Fabricated Metal Products Manufacturing Not Elsewhere Classified (zinc, aluminum, magnesium, copper, titanium alloy smelting and forging, die-casting, extrusion, drawing).
  - (13) ZZ99999 All business activities that are not prohibited or restricted by law, except those that are subject to special approval.

2. Proportions in Operations by the Company's 2023 Main Products:

Items	Proportion
	(%)
Complete Bicycle	91.71%
Bicycle Frames and	
Parts and	8.29%
Components	

- 3. New Products under Development Plan:
  - (1) Premium Electrical Assisted Urban Bike [eFloat City]

The "Premium Electrical Assisted Urban Bike" features a BOSCH Perf. LINE mid-drive motor with a high torque of up to 75N/m, assistance up to a speed of 25km/h and

delivery of smooth and powerful performance with quiet operation. The bike is equipped with a high-capacity 750Wh battery, covering a maximum mileage of up to 120km. The integrated downtube provides high rigidity and incorporates an Energy Cradle design to accommodate the battery. The special flip-up battery cover design allows the battery to be completely hidden and securely fixed inside the frame, while enabling easy and quick battery replacement.

This bike is equipped with the MIK HD rack integrated with a SPANNINGA rear light. It also features a special headset and fully hidden internal cable routing through the head tube, rendering a sleek and refined overall design. With its power-assist functionality, this bike is suitable for various purposes such as daily commuting, grocery runs, and recreational rides in urban areas or open countryside. The spacious low-step design makes it easy for riders to mount and dismount, catering to a wide range of riders.

(2) Lightweight Multi-Purpose Crossover Bike [SILEX CF]

The "Lightweight Multi-Purpose Crossover Bike" is a versatile crossover bike that combines the maneuverability and comfort of an MTB with the speed advantage of a road bike. With its 45C wide tires, it allows users to conquer a variety of off-road terrains. Plus, the bike is designed with a special frame geometry that enables riders to engage in not only regular on-road commuting but also off-road gravel adventures.

The frame is made of high modulus carbon fiber composite material, making it lightweight yet robust. The integration of a special headset system hides all the cables inside the frame, resulting in a clean and refined appearance while providing protection against water and mud from the outside. Plus, the hidden seat clamp design optimizes both aesthetics and integration into the frame. The unique Fidlock attachment on the downtube, along with a magnetic water bottle, enhances the bike's modern look. The "Multi-Purpose Crossover Bike" is suitable for leisure sports activities and caters to riders who seek challenges and enjoy adventurous riding experiences.

(2) Overview of the Group's Industries:

- 1. Interrelationship between Upstream, Midstream, and Downstream in the Industry:
  - (1) Upstream/Raw Materials: Iron materials, aluminum materials, carbon fiber yarn, etc.

- (2) Midstream/Components including structural systems, handling systems, suspension systems, braking systems, etc.: Frames, front forks, handlebars, hub, tires, brakes, derailleurs, etc.
- (3) Downstream/Complete Bicycles: Bicycle and component assembly, sales, and after-sales services to consumers.
- 2. Product Competition:

With retrospect to 2022, the overall export scale of the Taiwan bicycle industry, including both electric and traditional bicycles, showed significant growth. Despite the ongoing disruptions in the global supply chain due to the post-COVID-19 variables causing imbalances in supply and demand, the industry demonstrated a remarkable export scale. Even amidst the current challenges of inventory adjustments and order fluctuations, the global trend towards energy conservation and carbon reduction continues to drive demand for high-end electrical bicycles and bicycles for transportation and leisure activities, which bodes well for the sustained long-term growth of the industry.

(3) Technology and R&D Overview:

1. Contributions to R&D in the Most Recent Year and up to the Date of Publication of the Annual Report:

	Unit: NT\$
2022	As of 2023/3/31
59,439,139	28,926,429

- 2. Successfully Developed Technology or Product:
  - (1) "Road Bike SCULTURA 5 TEAM" was awarded "TAIPEI CYCLE d&i Gold Award", top accolade in the Taipei Cycle Show 2022.
  - (2) "MTB Full Suspension ONE-SIXTY" was awarded "TAIPEI CYCLE d&i Gold Award", top accolade in the Taipei Cycle Show 2023 and "Gear of the Year 2022" by international mountain bike press Pinkbike.
  - (3) "Road Race SCULTURA TEAM" was awarded "BIKE OF THE YEAR 2022" by international press BikeRadar and Silver Award in the 31st (2023) Taiwan Excellence Award.
  - (4) "Trail Bike BIG TRAIL 600" was cited as the "Best Mountain Bike of 2022" by the international press MBR.
  - (5) "eONE-SIXTY 975" was rated top in the "BEST IN TEST 2022", the electric assisted mountain bike test organized by professional press E-Mountainbike Magazine.

(4) Long- and Short-term Business Development Plans:

1. Short-term Plans:

In anticipation of the steady demand for high-end bicycles in China in 2023, the Group will adjust manpower, production lines, and supply sources to enhance overall production capacity to meet the demands of new orders.

2. Mid-to-long Term Plans:

With the demand scale and trends for premium bicycles (incl. high-end road bikes, mountain bikes, urban and touring bikes, and electrical bicycles) in the global bicycle market for the next 5-10 years projected, the Group will align its broad brand to cater to the needs of the mid to high-end market, meanwhile adjusting the development, manufacturing, and sales services of its product lines accordingly. Additionally, the Group will seize opportunities to invest in brands and distribution channels in emerging markets, aiming to maintain its market share and achieve stable growth in the global high-end bicycle market.

#### ii. Market and Production & Promotion Overview

- (1) Market Analysis:
  - 1. Sales Information by Region:

Region	Percenta
	ge (%)
Europe	50.66%
America	30.37%
Others	18.97%

2. Market Share:

Comparing the statistics issued by Taiwan Bicycle Association (TBA), it is found that the Company's exports of bicycles from its Taiwan Plant in 2022 accounted for approximately 14% and 20% of the total number and value of bicycles exported by the Taiwan bicycle industry, respectively. In addition, the Company's exports of electrical bicycles in 2022 accounted for approx. 32% and 41% of the total number and value of electrical bicycles exported by the Taiwan bicycle industry, respectively. The exports of electrical bicycles from the Company's Taiwan Plant in 2022 contributed to approximately 43% and 59% of the total sales volume and value (including bicycles) for the year, respectively.

3. Future Supply and Demand Status and Growth of the Market and the Company's Competitive Niche:

(1) As sales of leisure and sports bicycles are easily affected by weather conditions at the appropriate markets, plus the growth in sales price and volume is correlational to consumer purchasing power and market maturity

(saturation), mature markets (e.g. Europe, the United States) yield high-priced consumption and have an annual growth momentum of approximately 0-10% in terms of price and volume; emerging markets (e.g. Mainland China, Latin America, Asia, Africa, Eastern Europe, etc.) are experiencing significant growth in overall economy and improving living national income, standards and purchasing power, which may be translated to, relatively late inception of sales and low market penetration for midto high-end bicycles and electrical bicycles, indicating potential for significant growth in the upcoming years under favorable supply and demand conditions.

(2) The Company, influenced by the fluctuating market demand and intense industry competition, adheres to its positioning in the global mid- to high-end bicycle market with its broad range of proprietary brands under the Group. Furthermore, the Company continues to innovate and develop products that are environmentally friendly and have a long product life cycle. By leveraging the best product performance and sports marketing endorsements, the Company enhances brand and product image, ensuring its position as a major supplier of high-end bicycles and electrical bicycles in the global market. In addition, the Company aims to become the leading brand for high-end (geared) bicycles in the Mainland China market.

4. Favorable and Unfavorable Factors in the Development Outlook and Responses:

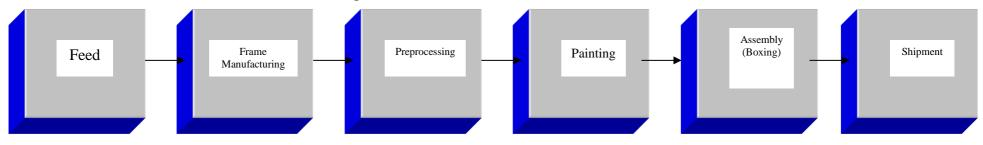
- (1) Favorable Factors and Responses: Due to the long-standing focus on the global mid- to high-end bicycle market brand positioning, product development, through production, channel layout, and sales, the Company has established a clear presence in the global market, with its multiple brands receiving support and recognition by customers in major markets, enjoying a certain level of brand awareness and market share; building upon this benign and solid foundation, the Company will strive to create demand, lead product development and innovation, enhance production management and technology, and continue expanding brand marketing services production capacity, and channel distribution to achieve sustainable growth.
- (2) Unfavorable Factors and Responses: Global uncertainties such as weather conditions, political and economic factors, and environmental challenges (e.g. COVID-19 pandemic) as well as unfriendly competition within the industry (e.g.

counterfeiting, illicit transshipment, price disruption) pose threats to product, supply, and marketing in the market. The unstable fluctuations in major international currencies (e.g., USD to JPY, NT\$, etc.) also present uncertainties in costs and returns. When identifying adverse factors that affect production, sales, and profitability, the Company's operational departments integrate the Group's resources, supply chain, strategic alliance brands, and channel partners to proactively respond to and mitigate risks. By effectively utilizing resources and opportunities, The Company aims to transform risks and threats into maximum operational benefits. (2) Important Usage and Procedure of Manufacturing Process of Main Products:

1. Main Product(s): Bicycle.

2. Usage: Means of transportation, Leisure and sports.

3. The Procedure of Manufacturing Process is as follows:



# (3) Supply Status of Main Raw Materials:

Main Raw Materials	Source	Supply Status
Frame Components	Multiple Foreign and Domestic Vendors	Good
Fork Components	Multiple Foreign and Domestic Vendors	Good
Motor Assembly for Electrical Bicycles	Multiple Foreign and Domestic Vendors	Good
Brake Components	Multiple Foreign and Domestic Vendors	Good
Battery Packs	Multiple Foreign and Domestic Vendors	Good
Gear Components	Multiple Foreign and Domestic Vendors	Good
Tires	Multiple Foreign and Domestic Vendors	Good
Suspension Components	Multiple Foreign and Domestic Vendors	Good
Hub	Multiple Foreign and Domestic Vendors	Good
Flywheel Kit	Multiple Foreign and Domestic Vendors	Good

(4) Name of Suppliers (Customers) Engaged in Supply (Sales) Accounting for over 10% of Total Supplies (Sales) in Any of the Last Two Year:

#### Information on Major Suppliers for the Most Recent 2 Fiscal Years

#### Unit: NT\$ thousand

	2021				2022			2023 up to the Preceding Quarter (Note 2)				
Item	Name	Amount	Percentage of Annual Net Purchase (%)	Relationship with the Issuer	Name	Amount	Percentage of Annual Net Purchase (%)	Relationship with the Issuer	Name	Amount	Proportion to Net Purchase for the Year up to the Preceding Quarter (%)	Relationship with the Issuer
1	M3002	3,709,515	14.35	Non-related Party	M3002	4,828,368	16.11	Non- related Party	M3001	1,060,942	16.42	Non-related Party
2	M3001	3,375,510	13.05	Non-related Party	-	-	-	-	M3002	969,337	15.00	Non-related Party
3	Other	18,774,997	72.60	-	Other	25,142,102	83.89	-	Other	4,430,739	68.58	-
	Net Purchase	25,860,022	100.00		Net Purchase	29,970,470	100.00		Net Purchase	6,461,018	100.00	

Note 1: List all suppliers accounting for 10 percent or more of the Company's total procurement amount in the 2 most recent fiscal years and the amounts bought from each and the percentage of total procurement accounted for by each. If the company is prohibited by contract from revealing the name of a supplier, or a trading counterparty is an individual person who is not a related party, it may use a code in place of the actual name

Note 2: If, up to the date of publication of the annual report for a TWSE or TPEx listed or Emerging Stock company, there is any financial data audited and attested or reviewed by a CPA for the most recent period, it shall also be disclosed.

Information on Major Customers for the Most Recent 2 Fiscal Years

Unit: NT\$ thousand

		2021			2022			2023 up to the Preceding Quarter (Note 2)				
Item	Name	Amount	Percentage of Annual Net Sales (%)	Relationship with the Issuer	Name	Amount	Percentage of Annual Net Sales(%)	Relationship with the Issuer	Name	Amount	Proportion to Net Sales for the Year as of the Preceding Quarter (%)	Relationship with the
1	0301	18,246,993	62.08	Investee Company Evaluating Item Price using Equity Method	0301	25,310,245	68.40	Investee Company Evaluating Item Price using Equity Method	0301	5,055,423	60.28	Investee Company Evaluating Item Price using Equity Method
2	Other	11,144,190	37.92	-	Other	11,692,837	31.60	-	Other	3,331,158	39.72	-
	Net Sales	29,391,183	100.00		Net Sales	37,003,082	100.00		Net Sales	8,386,581	100.00	

Note 1: List all customers accounting for 10 percent or more of the Company's total sales amount in the 2 most recent fiscal years and the amounts sold to each and the percentage of total sales accounted for by each. If the company is prohibited by contract from revealing the name of a customer, or a trading counterparty is an individual person who is not a related party, it may use a code in place of the actual name

Note 2: If, up to the date of publication of the annual report for a TWSE or TPEx listed or Emerging Stock company, there is any financial data audited and attested or reviewed by a CPA for the most recent period, it shall also be disclosed.

(5) Production in the Most Recent Two Years:

Year		2021		2022			
Main	Production	Production	Production	Production	Production	Production	
Products	Capacity	Volume	Value	Capacity	Volume	Value	
Bicycles		809,114	10,910,825		870,908	11,541,438	
Electrical	1,940,000	256,410	11,203,047	1,940,000	346,197	15,427,338	
Bicycles		230,410	11,203,047		340,197	13,427,338	
Frame &							
Parts and	-	-	1,116,252	-	-	1,624,910	
Components							
Total	1,940,000	1,065,524	23,230,124	1,940,000	1,217,105	28,593,686	

Unit: Units/NT\$ thousand

Note 1: Production Capacity refers to the amount of production that the Company may produce under normal operation using existing production equipment after measuring factors such as necessary shutdown and holidays.

Note 2: If the production of each product is substitutable, the production capacity may be calculated altogether, with notes appended for descriptions.

-					l	Jnit: Unit	s/NT\$ the	ousand
Sales \Year		2	2021		2022			
Volume	Domes	tic Sales	Expo	rt Sales	Domes	tic Sales	Expo	rt Sales
Main Products (Sectors)	Product ion Volume	Output	Productio n Volume	Output	Producti on Volume	Output	Productio n Volume	Output
Bicycles	19,935	179,007	861,572	14,805,252	20,751	213,174	944,060	14,643,909
Electrical Bicycles	633	39,679	253,717	12,075,360	8,250	37,667	333,545	19,236,126
Frame & Parts and Components	-	21,965	-	2,511,226	-	55,013	-	3,008,600
Service Revenue	-	2,078	-	-	-	-	-	12,941
Return and Discount of Sales	-	(4,149)	-	(239,235)	-	(8,173)	-	(196,175)
Total	20,568	238,580	1,115,289	29,152,603	29,001	297,681	1,277,605	36,705,401

#### (6) Shipments and Sales in the Most Recent Two Years

#### iii. Human Resources

	Year	2021	2022	As of April 30, 2023
ц	Supervisor	167	164	166
No. of Employees	Staff	692	718	712
. of oyee	Employee	1,877	2,169	2,229
S	Total	2,736	3,051	3,107
Avera	ge Age	40	41	40

Averag	Average Years of Service		9.74	9.55
Dist	PhD	0	0	0
Distribution Qualific	Master	3%	3%	3%
of	University/College/ Junior College	24%	22%	22%
Academic ons%	Senior High	37%	34%	33%
emic	Below Senior High	36%	41%	42%

#### iv. Environmental Protection Expenditure

- (1) Disclose the losses suffered by the Company resulting from violations against environmental pollution in the most recent year and up to the date of publication of the annual report (including compensation and violations against environmental protection laws and regulations, per environmental protection audit result, and date of disposition, disposition document number, articles the Company has violated against, contents of violated laws and regulations, and content of disposition shall be disclosed), and disclose the estimated amount and response measures that may occur at present and in the future. If it cannot be reasonably estimated, facts preventing the reasonable estimations shall be explained:
  - 1. Violations Against Environmental Protection Laws and Regulations

Date		Disposition Document No.	Articles the Company has violated Against	Contents of Violated Laws and Regulations	Content of Disposition
2022.0	7.25	Government- Authority- Environmental- Water-Zi-No. 111-0282881	Article 24, Subparagraph 8 of the "Establishment and Management Measures for the Dedicated Unit or Personnel in Wastewater Treatment", and Article 21, Paragraph 2 of the Water Pollution Control Act	Failure to appoint the designated personnel responsible for wastewater treatment to also fulfill the role of designated personnel for other regulations, apart from environmental regulations, as required.	NT\$ 10,000

- (1) Compensations: None.
- (2) Environmental Protection Audit Results:

(3) The estimated amount and response measures that may occur at present and in the future due to environmental pollution: On July 22, 2022, the Company have completed application for changes to dedicated personnel and proxies via the internet, which later received approval following review by the Department of Environmental Protection on July 27, 2022 for compliance; in addition, the fines have been paid up prior to the prescribed deadline.

- 2. Violations against Occupational Safety and Health Act
  - (1) Compensation: None.
  - (2) Result of Environmental Protection Audit:

Date of Disposition	Disposition Document No.	Articles the Company has violated Against	Contents of Violated Laws and Regulations	Content of Disposition
2022-03-14	Labor- Occupation- Authorization- Zi-No. 1110201296	Article 177, Paragraph 1, Subparagraph 3 of the Regulations for the Occupational Safety and Health Equipment and Measures, and Article 6, Paragraph 1 of the Occupational Safety and Health Act.	Engaging workers in painting operations involving flammable liquid coatings, which poses a risk of explosion and fire, yet electrical equipment with explosion-proof structures such as sockets is not installed	NT\$ 60,000

(3) The estimated amount and response measures that may occur at present and in the future due to violations against occupational safety and health laws and regulations:

On April 30, 2022, the Company has completed the improvement based on unconformities discovered in the inspections; in addition, the fines have been paid up prior to the prescribed deadline.

- (2) Future Countermeasures and Possible Expenditure:
  - 1. The Company aims to achieve environmental protection with zero pollution and workplace safety with zero accidents. In various manufacturing processes, efforts are made to replace high-pollution materials with low-pollution alternatives, comply with environmental regulations, and obtain environmental permits to ensure compliance with environmental emission standards and reduce environmental pollution. Improvements are made in machinery, equipment, and environmental safety to safeguard the well-being of workers and prevent accidents and injuries.
  - 2. Measures for environmental protection and occupational health and safety include:
    - (1) Providing environmental and occupational health and safety education and training for new employees to enhance their awareness of operational safety and eco-friendly production.

- (2) Implementing efficient wastewater treatment and improving the quality of effluent. Establishing records of raw materials and wastewater discharge permits to effectively control the water quality entering the wastewater treatment facility. Using process acid and alkaline wastewater as adjusting agents to reduce the use of wastewater additives.
- (3) Setting up dedicated areas for resource recycling, improving waste storage areas, implementing waste classification, and reducing waste generation.
- (4) Conducting regular environmental and occupational safety monitoring, including outsourced monitoring of water quality (effluent, drinking water), exhaust gases, and waste. Monitoring noise, dust, and organic solvents in the operation area.
- (5) Occupational Safety and Health Management Committee meetings are held quarterly to review self-inspections, safety and health audits, preventive measures for machinery, equipment, materials, and hazards, occupational accident investigation reports, health management, occupational disease prevention, and health promotion.
- (6) Establishing dedicated departments for environmental protection and occupational health and safety management according to industry scale, with an Occupational Safety and Health Office and relevant personnel responsible for environmental protection and occupational health and safety. Occupational nurses and on-site medical services are also provided to promote employee health management and health promotion. Lactation rooms are set up in the plants to create a breastfeeding-friendly workplace.

(7) Implementing various energy-saving policies

Energy-efficient LED lighting fixtures for new installations and replacements.

Purchases of variable frequency and energy-efficient air conditioning units are prioritized. A mechanism limiting the running of air conditioning units only when indoor temperatures reach  $28^{\circ}$ C or higher.

New air compressors shall be of variable frequency energy-saving type. The operators are required to check the equipment and pipelines daily for any air leaks.

Dry-type dust collectors as dust control equipment at grinding operation area replaced with wet-type dust collectors to reduce suspended particulate matter emissions.

(8) GHG Inventory

The Company recognizes climate change as the biggest factor affecting sustainable development and actively implements sustainable business practices. To respond to effects of climate change and proactively fulfill sustainable development, the Company conducts greenhouse gas inventories on a regular basis. In 2022, direct greenhouse gas emissions were mainly from the use of liquefied petroleum gas and diesel, while indirect emissions were mainly from purchased electricity, employee commuting, and business travel. The total greenhouse gas emissions in 2022 were 9,978.4785 metric tons of CO2e, with an emission intensity of 0.3121. Compared to 2021, where greenhouse gas emissions were 8,402.1548 metric tons of CO2e with an emission intensity of 0.3585, there was a 13% decrease in greenhouse gas emission intensity. (Please refer to the table below for greenhouse gas emission statistics)

Item	2020	2021	2022
Scope 1: Direct GHG Emission (tons CO <sub>2</sub> e)	1,782.3923	1,937.8548	1,499.1016
Scope 2: Indirect GHG Emission (tons CO <sub>2</sub> e)	5,679.8288	6,464.3000	6,586.1856
Scope 3: Other Indirect Emission Sources (tons CO <sub>2</sub> e)			1,893.1913
Total Emission=Scope 1+Scope 2+ Scope 3 (tons CO <sub>2</sub> e)	7,462.2211	8,402.1548	9,978.4785
GHG Emission Intensity (tons CO <sub>2</sub> e/NT\$ millions)	0.3689	0.3585	0.3121

Note:

1. Emission factors are calculated based on the latest data announced by the Bureau of Energy, Ministry of Economic Affairs (Version 6.0.4 of the IPCC Sixth Assessment Report).

2. The emission factor for purchased electricity refers to the emission factor announced by the Bureau of Energy, Ministry of Economic Affairs. The emission factors for electricity in  $2020 = 0.502 \text{ kg CO}_{2e}/\text{kWh}$ ; for  $2021 \text{ and } 2022 = 0.509 \text{ kg CO}_{2e}/\text{kWh}$ . 3. Greenhouse gas emission intensity = Total emissions (metric tons of CO<sub>2</sub>e) / Revenue (in NT\$ millions).

4. The data for 2020 and 2021 were internally calculated by the Company, only including Scope 1 and Scope 2 emissions. In 2022, assistance from the relevant authorities is requested to conduct a comprehensive and scrutinized greenhouse gas inventory including Scope 1, Scope 2, and Scope 3 emissions. Scope 3 emissions include emissions from employee commuting, water usage, waste disposal and transportation, and other emissions.

(3) Energy-Saving and Environmental Protection Policies:

- 1. Dedicated bicycle parking areas are constructed in the plant areas to encourage employees to commute by bike instead of motorcycles or cars, reducing carbon emissions.
- 2. With carbon footprint mark-certified bicycle products, the Company intends to convey carbon footprint information to consumers through carbon labeling, providing purchasing references and encouraging changes in consumption behavior and lifestyle to collectively reduce vehicle emissions.
- 3. Digitized production process instructions to encourage employees to reduce printing, use double-sided or multi-page printing functions, and place paper recycling bins near photocopiers (printers) to reduce paper usage and minimize impact on trees and the environment.
- 4. The Company has organized large-scale cycling events for multiple years, promoting energy-saving, carbon reduction, and environmentally friendly cycling activities, and encouraging the use of bicycles for short-distance commuting.
- 5. The Company incorporates environmental protection concepts and cultivates children's interest and passion for bicycles from a young age. In addition, the Company organizes special bicycle DIY summer camps to provide children with more professional knowledge about bicycles.
- 6. The Company fostered air quality purification zone in Changhua

County with an area of 1.62 hectares, manage and care for plantings and overall environmental cleanliness. Utilizing the physiological characteristics of plants to absorb pollutants, the dust and suspended particles can be reduced and air quality can be purified, fulfilling corporate social responsibility and obligations.

- 7. The Company controls and regulate air pollution from heavy oil used in boilers, specifically targeting nitrogen oxides (NOx) and sulfur oxides (SOx). Also, the Company switches to low-pollution fuel liquefied petroleum gas to avoid environmental impacts in the surrounding area.
- 8. Recyclable waste materials such as scrap iron, aluminum, plastic, and paper are sorted and placed in centralized collection areas. Regular outsourcing is carried out for resource recycling. In 2022, the total weight of recyclable waste was 2,112 metric tons, an increase of 17% compared to 1,812 metric tons in 2021. Additionally, the total weight of non-recyclable waste in 2022 was 221 metric tons, a decrease of 26% compared to 297 metric tons in 2021.
- 9. The total volume of wastewater discharged in 2022 was 81,441 cubic meters, an increase of 22% compared to 66,952 cubic meters in 2021.

10. The water consumption in 2022 was 120,728 cubic meters, a 1.8% increase compared to 118,641 cubic meters in 2021.

#### v. Labor Relations

- (1) Employee Welfare Measures, Training and Development, Retirement System, Labor-Management Agreements, Employee Rights Protection Measures, and Implementation Status:
  - 1. Measures for Employee Welfare:
    - (1) Annual year-end bonuses are distributed before the Chinese New Year. The bonus is based on the wages for 60 days of service, with actual amount determined based on the Company's performance.
    - (2) Bonuses are also distributed before the Dragon Boat Festival and Mid-Autumn Festival, with actual amount determined based on the Company's performance.
    - (3) Monthly and yearly sales achievements and value creation are rewarded with bonuses.
    - (4) If there is profit for the Company in a fiscal year, a proportion no less than 5% shall be set aside as employee compensation.
    - (5) An Employee Welfare Committee is established to organize various employee activities and trips.
    - (6) Employees are granted holidays in accordance with the "Labor Standards Act" and "Regulations on National Holidays and Festivals".
  - 2. Continuing Education and Training:
    - (1) Education and training management regulations and on-the-job training management policies are established in line with the

company's development goals and the purpose of lifelong learning for employees. Talents at various levels are cultivated, and employees' knowledge and skills are enhanced to improve work efficiency.

- (2) Employee education and training at the Company include orientation training for new employees, in-house education and training, and external education and training.
- (3) On-the-job training opportunities at the Company include sponsored training and self-funded training.
- 3. Retirement System and Implementation Status:
  - (1) The Company follows the "Labor Pension Act" for the retirement pension system, which is a government-managed defined contribution retirement plan. The Company contributes amount equivalent to 6% of the employee's monthly salary to the individual account under custody of the Bureau of Labor Insurance.
  - (2) The Company also has a retirement pension system in compliance with the "Labor Standards Act", which is a defined benefit retirement plan. The payment of retirement pensions to employees is based on their years of service and the average salary over the six months prior to the approved retirement date. The Company contributes the amount equivalent to 6% of the employee's monthly salary to the employee pension, which is deposited in a special account at the Bank of Taiwan in the name of the Labor Retirement Reserve Supervisory Committee. The Bureau of Labor Funds, under the Ministry of Labor, invests the plan assets in domestic and foreign equity securities, debt securities, and bank deposits. According to the regulations for the management and utilization of labor retirement funds, the minimum annual return distributed shall not be lower than the interest rate for a two-year fixed deposit in the local bank.
  - (3) The Company estimates the retirement pension amount for employees who meet the retirement conditions under Article 53 or Article 54, Paragraph 1, of the Labor Standards Act for the next year and contributes the retirement pensions in full by the end of March of the following year.
  - (4) The Company also sets aside an additional retirement fund based on 4% of the remuneration of appointed managers each month in accordance with the Regulations governing Retirement of Staff.
  - (5) With respect to MERIDA's reinvestment businesses, MERIDA & CENTURION GERMANY GmbH, MERIDA BENELUX B.V., MERIDA POLSKA SP.ZO.O, MERIDA BICYCLES Ltd., MERIDA NORGE AS and MERIDA JAPAN CO., LTD. have not adopted their regulations governing retirements, with payments of pensions and various insurance premiums pursuant to local laws and regulations. MERIDA Bicycle

(CHINA) Co., Ltd., MERIDA Bicycle (Shandong) Co., Ltd. and MERIDA Bicycle (Jiangsu) Co., Ltd. contribute endowment insurance premiums for its local employees on a monthly basis pursuant to local government regulations and entrust the agencies of authority in respective local governments for overall arrangement and payment of pensions for retired employees, which are both defined contribution plans.

MERIDA International (B.V.I) Ltd., MERIDA Industry (H.K.) Co. Ltd. and MERIDA International (SAMOA) Ltd. are holdings companies, so the regulations and systems with respect to retirement are not necessary.

- 4. Other Important Employee-Employer Agreements: None.
- 5. Measures for Protecting Rights of Employees:
  - (1) A Union is established to maintain rights and interests of the employees.
  - (2) Labor meetings are held in accordance with applicable regulations to strengthen employer-employee relationship.
  - In accordance with the "Labor Standards Act", "Employment (3) Service Act", "Act of Gender Equality in Employment", "Sexual Harassment Prevention Act", and related laws, the Company has adopted its "Work Rules" as guidelines for the rights and obligations of both labor and management, which has obtained approval from the competent authority for implementation. The Company has also formulated relevant management regulations such as the "Labor Retirement Management Regulations", "Staff Retirement Management Regulations", and "Workplace Sexual Prevention, Complaint, Harassment and Disciplinary Management Regulations" to safeguard employee rights.
- (2) Disclose the losses suffered by the Company resulting from labor disputes in the most recent year and up to the date of publication of the annual report: None.
- (3) The estimated loss the Company may suffer at present and in the future due to labor dispute: None.

#### vi. Information and Communications Security Management

(1) Information and Communications Security Management Strategies and Frameworks

To ensure the confidentiality of the Company's trade secrets and compliance with the Personal Data Protection Act, the Company continues to strengthen information security protection capabilities and perform overall information security awareness facilitation from personnel to the organization in order to comply with domestic and foreign information security laws and regulations.

(1) Information Security Organization

Manager of the Company's President Office concurrently serves as Information Security Officer The units under his/her supervision and his/her responsibilities and duties include:

- 1) Information Security Audit Unit: performing information security audit in accordance with internal control and internal audit requirements.
- 2) Information Security Control Unit: performing information security software/hardware configurations and settings in accordance with regulations and requirements by the business.
- 3) Information Security Management Unit: management over departmental operations to ensure compliance with information security requirements by the business.

Information Security Personnel: network management personnel who are mainly responsible for information security setting and control operations.

(2) Key Information Security Points

1. Disaster Prevention

1-1 Earthquake: tilting prevention and fixation as required in installation of equipment.

1-2 Electricity: UPS shall be furnished to shut down equipment on a timely manner and protect the containing data.

1-3 Fireproofing: provision of necessary fireproofing and fire extinguishing gears.

1-4 Data: Offsite Backup.

2. Antivirus

Installation of antivirus software, and regular update of software version and virus signature.

3. Theft Prevention

Necessary access control equipment and personnel access management; data encryption and user management.

4. Hacking Prevention

Installation of necessary software/hardware and timely updates thereof.

(3) Information and Communications Security Policies-Enterprise Information Security Management Strategies and Structure (PDCA)

1. "Plan" with emphasis on information security risks management

The Company establishes its Information Security Management System (ISMS) to reduce enterprise security threats from system, technical, and procedural perspectives, and to create confidential information protection services that meet customer requirements.

2. "Do" for constructing multi-layer information security protection

Ongoing introduction of innovative technologies for information security defense, integration and internalization of the information security control mechanism into the daily software and hardware maintenance and operation procedures, and monitoring of information security to maintain the confidentiality, integrity and availability of the Company's important assets.

3. "Check" with proactive monitoring over effects of information security management

Conduct of information security index analysis and information security maturity examinations based on the check results.

4. "Action" with the essence of reviews and ongoing improvement

Implementation of supervision and audit to ensure the sustained effects of information security regulations; in events of employees violation against relevant specifications and procedures, the employee will be subject to dispositions in accordance with the handling procedure for information security violations as well as disciplinary actions with respect to human resources (including employees' performance appraisal for the year or necessary legal actions); in addition, the Company regularly reviews and implements rectifying conducts including information security measures, education and training in accordance with performance indicators and maturity examination results to ensure the nonleakage of the Company's confidential information.

(4) Specific Management Plans and Resources Contributed to Information and Communications Security Management

1. Information Security Protection

1-1 Internet Security:

Blocking attacks on the data center as well as various cyberattacks; setting up spam filtering and isolation mechanisms to prevent the receipt of virus-entrained emails; strengthening network firewalls and network control to avoid viruses spread.

1-2 Device Security:

The machine must be scanned for viruses during installation; endpoint anti-virus measures shall be set according to the machine type.

1-3 Application Security:

Information security shall be reviewed in application development, with follow-up strengthening of such security after the application has been released.

1-4 Strengthening of Information Security Protection Technologies:

Strengthening the classification and protection of confidential information; introduction of new technologies, and optimization

of the management and control of documents and files.

1-5 Recovery of Important Data:

Regular Drills on the Recovery of Important Backup Data to ensure quick restoration to normal operations upon system errors/exceptions.

1-6 Update of Data Security Protection Technologies

Introduction of Virtual and Optic-fiber Storage and Backup Framework for enhanced system data security.

2. Review and Improvement-Employee Training and Advocacy

Strengthening employees' vigilance against malicious attacks on emails, software, files, etc., and enhancing employees' awareness over information security.

3. Information Security Results-Inventory and Audit

Regular inventory of software and hardware and audits on devices of user end; control procedures and technical improvements must be reviewed in the rise of material exceptions.

(2) Material Information and Communications Security Incidents

There was no material information and communications security incidents in 2022.

Type of Contract	Counterparties	Starting and Ending Date	Summary	Restric tive Terms
Cycling Team Sponsorship Contract	BWTCT Bahrain WorldTour Cycling Team S.P.C.	2020.01.01 ∫ 2022.12.31	Sponsorship for professional cycling team-Team Bahrain - McLaren, whose name has changed to Team Bahrain -Victorious from 2021	None
	BWTCT Bahrain WorldTour Cycling Team W.L.L.	2023.01.01 ∫ 2024.12.31	Sponsorship Deal with Pro Cycling Team-Team Bahrain -Victorious	None

vii. Important Covenants:

## VI. Finance Overview

# i. Condensed Financial Information in the Most Recent Five Years:

(1)1. Condensed Balance Sheets-Based on IFRS [Consolidated Financial Statement]

Unit: NT\$ thousand

Year Financial Summary for The Last Five Years (Note 1) Item						Financial Summary in 2023 as of March 31 (Note 3)	
		2018	2019	2020	2021	2022	
Current As		\$10,135,851	\$11,758,571	\$12,588,937	\$15,022,093	\$20,426,091	\$20,759,780
Property, I Equipment		2,342,984	2,400,791	2,685,572	2,489,995	2,446,031	2,413,426
Intangible		40,685	45,307	56,399	48,599	71,983	66,982
Other Asse 2)	ets (Note	10,258,587	11,476,121	14,351,569	17,948,262	19,609,329	19,620,530
Total Asse		22,778,107	25,680,790	29,682,477	35,508,949	42,553,434	42,860,718
Current	Before Distribu tion	6,740,593	7,814,104	8,252,813	11,347,439	15,226,493	14,971,757
Liabilities	After Distribu tion	7,787,036	9,069,836	10,345,700	13,739,309	Note 4	Note 4
Non-curre: Liabilities	nt	2,760,497	3,462,826	4,649,077	5,589,786	5,832,322	5,864,967
Total	Before Distribu tion	9,501,090	11,276,930	12,901,890	16,937,225	21,058,815	20,836,724
Liabilities	After Distribu tion	10,547,533	12,532,662	14,994,777	19,329,095	Note 4	Note 4
Equity Att to Shareho the Parent		12,752,176	13,778,685	16,034,136	17,755,250	20,583,685	21,040,970
Capital Sto	ock	2,989,838	2,989,838	2,989,838	2,989,838	2,989,838	2,989,838
Capital Sur		416,548	416,290	416,290	416,290	416,290	416,290
Retained Earnings	Befo re Distr ibuti on	10,115,280	11,535,606	14,302,371	16,813,908	17,843,751	18,408,933
Larnings	After Distr ibuti on	9,068,837	10,279,874	12,209,484	14,422,038	Note 4	Note 4
Other equities		(769,490)	(1,163,049)	(1,674,363)	(2,464,786)	(666,194)	(774,091)
Treasury S		-	-	-	-	-	-
Non-contro Interest	olling	524,841	625,175	746,451	816,474	910,934	983,024

Total Equity	Befo re Distr ibuti on	13,277,017	14,403,860	16,780,587	18,571,724	21,494,619	22,023,994
	After Distr ibuti on	12,230,574	13,148,128	14,687,700	16,179,854	Note 4	Note 4

\*Where the Company has prepared a standalone financial report, condensed balance sheets and composite income sheet for the most recent five years shall be prepared otherwise.

\*In events which fewer than five years of IFRS-recognized financial information have been applied, the financial information applying the AIS shall be prepared otherwise in the following table: Not Applicable.

Note 1: Year(s) with financial information not audited and attested by an accountant shall be specified.

Note 2: For assets revaluation in the current year, the date of such revaluation and the increase in appreciation shall be indicated.

Note 3: For a listed company or a company with securities traded on the Taipei Exchange, the most recent quarterly financial information which has been audited or attested by the accountant prior to the date of the annual report publication shall be disclosed.

Note 4: Please enter the figures under After Distribution above according to the resolution of the Board of Directors of the current year or shareholders' meeting of the following year.

Note 5: Where financial data are notified by the competent authority to be corrected or recompiled, the corrected or recompiled figures shall be listed, with the status and reasons thereof noted.

# (1)2. Condensed Balance Sheets-Based on IFRS [Standalone Financial Statement]

### Unit: NT\$ thousand

Items	Year	Fi	nancial Sumn	nary for The l	Last Five Yea	rs
		2018	2019	2020	2021	2022
Current Assets		\$6,323,065	\$7,560,707	\$7,894,006	\$9,772,054	\$15,129,109
Property, Plant Equipment	and	1,033,651	1,013,022	1,003,876	971,424	965,439
Intangible Asse	ets	-	-	13,390	13,202	41,495
Other Assets		13,235,730	14,166,555	17,559,645	21,284,144	22,854,778
Total Assets		20,592,446	22,740,284	26,470,917	32,040,824	38,990,821
Current	Before Distribution	5,142,976	5,971,976	6,837,042	9,735,808	13,775,691
Liabilities	After Distribution	6,189,419	7,227,708	8,929,929	12,127,678	Note 2
Non-current Li	abilities	2,697,294	2,989,623	3,599,739	4,549,766	4,631,445
Total	Before Distribution	7,840,270	8,961,599	10,436,781	14,285,574	18,407,136
Liabilities	After Distribution	8,886,713	10,217,331	12,529,668	16,677,444	Note 2
Equity Attribut Shareholders of		12,752,176	13,778,685	16,034,136	17,755,250	20,583,685
Capital Stock		2,989,838	2,989,838	2,989,838	2,989,838	2,989,838
Capital Surplus	5	416,548	416,290	416,290	416,290	416,290
Retained	Before Distribution	10,115,280	11,535,606	14,302,371	16,813,908	17,843,751
Earnings	After Distribution	9,068,837	10,279,874	12,209,484	14,422,038	Note 2
Other equities		(769,490)	(1,163,049)	(1,674,363)	(2,464,786)	(666,194)
Treasury Stock		-	-	-	-	-
Non-controlling Interest		-	-	-	-	-
Total Equity	Before Distribution	12,752,176	13,778,685	16,034,136	17,755,250	20,583,685
	After Distribution	11,705,733	12,522,953	13,941,249	15,363,380	Note 2

Note 1: Financial data in period 2018~2022 have already been audited and attested by accountants.

Note 2: For figures in the abovementioned After Distribution sections, please provide based on resolutions by Board of Directors of the current year or the shareholders' meeting of the upcoming year.

## (2)1. Condensed Statement of Comprehensive Income-Based on IFRS [Consolidated Financial Statement]

Year	Ι	inancial Sumr	nary for The L	ast Five Years	Financial Summary for The Last Five Years					
Item	2018	2019	2020	2021	2022	2023 as of March 31				
Operating Revenue	\$25,852,942	\$28,243,214	\$27,072,342	\$29,391,183	\$37,003,082	8,386,581				
Realized Gross Profit	3,218,229	3,736,328	4,065,749	3,900,120	5,695,843	1,585,523				
Profit (Loss) from Operations	1,351,280	1,710,826	1,884,222	1,589,376	3,437,465	966,823				
Non-Operating Income and Expenses	1,270,375	1,492,854	3,356,595	4,615,377	1,060,381	(122,743)				
Pre-Tax Income	2,621,655	3,203,680	5,240,817	6,204,753	4,497,846	844,080				
Current Net Income from Continuing Operations	1,745,837	2,500,984	4,112,147	4,788,170	3,454,418	627,520				
Loss from Discontinued Operations	-	-	-	-	-	-				
Current Net Income (Loss)	1,745,837	2,500,984	4,112,147	4,788,170	3,454,418	627,520				
Other Current Comprehensive Income (Net after Tax)	47,774	(435,584)	(461,204)	(904,146)	1,863,496	(98,145)				
Total of Current Comprehensive Income	1,793,611	2,065,400	3,650,943	3,884,024	5,317,914	529,375				
Net Income Attributable to Owners of Parent	1,708,835	2,502,443	3,993,317	4,649,502	3,389,063	565,182				
Net Income Attributable to Non-Controlling Interests	37,002	(1,459)	118,830	138,668	65,355	62,338				
Total Comprehensive Income Attributable to Owners of Parent	1,764,969	2,093,046	3,511,692	3,814,001	5,220,305	457,285				
Total Comprehensive Income Attributable to Non-Controlling Interests	28,642	(27,646)	139,251	70,023	97,609	72,090				
EPS	5.72	8.37	13.36	15.55	11.34	1.89				

# Unit: NT\$ thousands, except for EPS in NT\$

- \*Where the Company has prepared a standalone financial report, condensed balance sheets and composite income sheet for the most recent five years shall be prepared otherwise.
- \*In events which fewer than five years of IFRS-recognized financial information have been applied, the financial information applying the AIS shall be prepared otherwise in the following table: Not Applicable.
- Note 1: Year(s) with financial information not audited and attested by an accountant shall be specified.
- Note 2: For a listed company or a company with securities traded on the Taipei Exchange, the most recent quarterly financial information which has been audited or attested by the accountant prior to the date of the annual report publication shall be disclosed.
- Note 3: Loss from Discontinued Operations shall be listed by net value after deducting income tax.
- Note 4: Where financial data are notified by the competent authority to be corrected or recompiled, the corrected or recompiled figures shall be listed, with the status and reasons thereof noted.

(2)2. Condensed Statement of Comprehensive Income-Based on IFRS [Standalone Financial Statement]

Year	]	Financial Sum	mary for The L	ast Five Years		
Item	2018	2019	2020	2021	2022	
Operating Revenue	\$22,795,595	\$25,004,210	\$20,229,413	\$23,434,868	\$31,977,115	
Realized Gross Profit	2,123,202	2,582,969	2,254,665	1,923,662	3,573,258	
Profit (Loss) from Operations	1,310,589	1,748,716	1,394,419	975,942	2,757,233	
Non-Operating Income and Expenses	1,241,457	1,424,671	3,636,725	4,914,788	1,538,702	
Pre-Tax Income	2,552,046	3,173,387	5,031,144	5,890,730	4,295,935	
Current Net Income from Continuing Operations	1,708,835	2,502,443	3,993,317	4,649,502	3,389,063	
Loss from Discontinued Operations	-	-	-	-	-	
Current Net Income (Loss)	1,708,835	2,502,443	3,993,317	4,649,502	3,389,063	
Other Current Comprehensive Income (Net after Tax)	56,134	(409,397)	(481,625)	(835,501)	1,831,242	
Total of Current Comprehensive Income	1,764,969	2,093,046	3,511,692	3,814,001	5,220,305	
Net Income Attributable to Owners of Parent	1,708,835	2,502,443	3,993,317	4,649,502	3,389,063	
Net Income Attributable to Non-Controlling Interests	-	-	-	-	-	
Total Comprehensive Income Attributable to Owners of Parent	1,764,969	2,093,046	3,511,692	3,814,001	5,220,305	
Total Comprehensive Income Attributable to Non-Controlling Interests	-	-	-	-	-	
EPS	5.72	8.37	13.36	15.55	11.34	

Unit: NT\$ thousands, except for EPS in NT\$

Note: Financial data in period 2018~2022 have already been audited and attested by accountants.

Year	CPA Firm	СРА	Audit Opinion
2018	Deloitte & Touche Taiwan	Shu-Chin Chiang, Wu Li- Dong	Unqualified Opinion with the paragraphs of other matter
2019	Deloitte & Touche Taiwan	Shu-Chin Chiang, Done- Yuin Tseng	Unqualified Opinion with the paragraphs of other matter
2020	Deloitte & Touche Taiwan	Shu-Chin Chiang, Done- Yuin Tseng	Unqualified Opinion with the paragraphs of other matter
2021	Deloitte & Touche Taiwan	Shu-Chin Chiang, Done- Yuin Tseng	Unqualified Opinion with the paragraphs of other matter
2022	Deloitte & Touche Taiwan	Shu-Chin Chiang, Done- Yuin Tseng	Unqualified Opinion with the paragraphs of other matter
Q1 2023	Deloitte & Touche Taiwan	Wu Shao-Jun, Done-Yuin Tseng	Review Report with Qualified Conclusion

(3) Name of CPA and Audit Opinion in the Most Recent Five Years

## ii. Financial Analysis in the Most Recent Five Years

(1)1. Financial Analysis-Based on IFRS[Consolidated Financial Statement]

	Year	Financ	cial Sur Fi	nmary ve Yea		e Last	Financial Information as of March
Items		2018	2019	2020	2021	2022	31, 2023 (Note 1)
Financial	Debt-to-Asset Ratio	41.7	43.9	43.5	47.7	49.5	48.6
Structure	Long-Term Funds to Property, Plant, and Equipment	572.0	614.8	661.9	785.9	927.6	963.9
	Current Ratio	150.3	150.5	152.5	132.4	134.2	138.7
Solvency	Quick Ratio	92.8	89.9	90.6	57.8	65.5	67.1
	Times Interest Earned	52.4	74.0	101.8	131.8	59.1	19.2
	Average Collection Turnover (Times)	12.3	11.3	12.3	14.8	12.4	6.7
	Average Collection Days	29.7	32.3	29.8	24.6	29.4	54.3
	Average Inventory Turnover (Times)	6.0	5.7	4.8	3.9	3.4	2.7
Operating Performance	Average Payables Turnover (Times)	5.7	5.9	4.9	5.4	6.0	5.0
	Days' Sales in Inventory	61	64	76	93	108	137
	Property, Plant, and Equipment Turnover (Times)	11.0	11.8	10.1	11.8	15.1	13.9
	Total Asset Turnover (Times)	1.1	1.1	0.9	0.8	0.9	0.8

	Return on Assets (%)	8.2	10.5	15.0	14.8	9.0	1.6
	Return on Equity (%)	13.8	18.1	26.4	27.1	17.2	2.9
Profitability	Pre-Tax Income to Paid-in Capital (%)	87.7	107.1	175.3	207.5	150.4	28.2
	Net Profit Margin (%)	6.8	8.9	15.2	16.3	9.3	7.5
	EPS (NT\$)	5.7	8.4	13.4	15.6	11.3	1.9
	Cash Flow Ratio (%)	10.9	15.4	25.6	6.9	11.4	(22.7)
Cash Flow	Cash Flow Adequacy Ratio (%)	87.5	67.4	70.8	43.5	43.3	16.8
	Cash Reinvestment Ratio (%)	0.8	0.8	3.7	(5.0)	(2.3)	(11.3)
Leverage	Operating Leverage	1.2	1.2	1.2	1.2	1.1	1.1
Levelage	Financial Leverage	1.0	1.0	1.0	1.0	1.0	1.1

Explanations on Reasons for Changes in Various Financial Ratios in the Most Recent Two Years: (Increases/Decreases less than 20% may be exempted from analysis)

1. Times Interest Earned: Decreased by 55% primarily due to decrease in profit before tax resulting from significant decrease in the gains from investments in the current vear.

- 2. Property, Plant and Equipment Turnover: increased by 28% primarily due to increase in net sales resulting from growth in revenue in the current year.
- 3. Return on Assets: decreased by 39% due to decreased profits.
- 4. Return on Equity: decreased by 36% due to decreased profits.
- 5. Pre-Tax Income to Paid-in Capital: decreased 28% due to decreased profits.
- 6. Net profit margin: decreased by 43% due to decreased profits.
- 7. EPS: decreased by 28% due to the decreased profits in the current period.
- 8. Cash Flow Ratio: increased by 65% primarily due to increase in net cash flow from operating activities.
- 9. Cash Reinvestment Ratio: increased by 54% primarily due to increase in net cash flow from operating activities.

Where the Company has prepared a standalone financial report, standalone financial ratio analysis shall be prepared otherwise.

\*In events which fewer than five years of IFRS-recognized financial information have been applied, the financial information applying the AIS shall be prepared otherwise in the following table: Not Applicable.

Note 1: Financial report in period 2018~2022 have already been audited and attested by accountants. Note 2: If, up to the date of publication of the annual report for a TWSE or TPEx listed or Emerging

Stock company, there is any financial data audited and attested or reviewed by a CPA for the most recent period, it shall also be disclosed.

Note 3: The following formulas for the calculation of the financial ratios shall be listed below this table in the annual report:

- 1. Financial structure
  - 1) Debt to assets ratio = total liabilities / total assets.
  - (2) Ratio of long-term capital to property, plant and equipment = (total equity + non-current liabilities) / net property, plant and equipment.

2. Solvency

- Current ratio = current assets / current liabilities.
- (2) Quick ratio = (current assets inventory prepaid expenses) / current liabilities.

(3) Times interest earned = earnings before tax and interest expenses / current interest expenses.

- 3. Operating performance
  - (1) Accounts receivable (including accounts receivable and notes receivable arising from business activities) turnover = net sales / average accounts receivable balance (including accounts receivable and notes receivable arising from business activities).

  - (2) Average collection days = 365 / accounts receivable turnover.
    (3) Inventory turnover = cost of goods sold / average inventory.
    (4) Accounts payable (including accounts payable and notes payable arising from business

activities) turnover = cost of goods sold / average accounts payable balance (including accounts payable and notes payable arising from business activities).

- (5) Average days in sales = 365 / inventory turnover.
- (6) Property, plant and equipment turnover = net sales / average net property, plant and equipment.
- (7) Total asset turnover = net sales / average total assets.
- 4. Profitability
  - (1) Return on total assets = (net income + interest expenses \* (1 effective tax rate)) / average total assets.
  - (2) Return on equity = net income after tax / average total equity.
  - (3) Net profit margin = net income after tax / net sales.
  - (4) Earnings per share = (income attributable to owners of parent preferred stock dividends)
  - $\hat{}$  weighted average number of shares outstanding. (Note 4)
- 5. Cash flow
  - (1) Cash flow ratio = net cash flows from operating activities / current liabilities.
  - (2) Net cash flow adequacy ratio = 5-year sum of net cash flow from operating activities / 5-year sum of (capital expenditures + increases in inventory + cash dividends).
    (3) Cash reinvestment ratio = (cash from operating activities cash dividends) / (gross
  - (3) Cash reinvestment ratio = (cash from operating activities cash dividends) / (gross property, plant and equipment + long-term investments + other non-current assets + working capital). (Note 5)
- 6. Leverage:
  - (1) Operating leverage = (net operating revenue variable operating costs and expenses) / operating income (Note 6).
- (2) Financial leverage = operating income / (operating income interest expenses).
- Note 4: Special attention should be paid to the following when calculating earnings per share by the above equation:
  - 1. The weighted average quantity of outstanding common shares shall be taken as the standard, not the quantity of outstanding shares at the end of the year.
  - 2.If there is any cash capital increase or treasury stock transaction, take the circulation periods into account when calculating the weighted average quantity of outstanding shares.
  - 3.If there is any capitalization of retained earnings or capital surplus, the annual and semiannual earnings per share of past years shall be retrospectively adjusted pro rata to the size of the capital increase, without considering the issuance period of the capital increase.
  - 4. If the preferred shares are non-convertible cumulative preferred shares, the dividend for the fiscal year (whether it has been distributed or not) shall be deducted from the net income after tax or added to the net loss after tax. If the preferred shares are non-cumulative, the dividend shall be deducted from the net income after tax if there is net income after tax and no adjustment is required in case there is loss.
- Note 5: Special attention shall be paid to the following when making the calculations for cash flow analysis:
  - 1.Net cash flow from operating activities refers to the net cash inflow from operating activities in the cash flow statement.
  - 2. Capital expenditures refer to the annual cash outflow used in capital investment.
  - 3. Increase in inventory is counted only when the balance at the end of the period is greater than the balance at the beginning of the period. If the inventory has decreased at the end of the year, it is counted as zero.
  - 4. Cash dividends include the cash dividends of common stock and preferred stock.
  - 5. Gross property, plant and equipment refers to the total property, plant and equipment without deduction of accumulated depreciation.
- Note 6: The issuer shall categorize the operating costs and operating expenses into fixed ones and variable ones in accordance with their properties. If the categorization is subject to estimation or subjective judgment, attention shall be paid to ensure that it is done rationally and consistently.
- Note 7: If the Company's shares have no par value or the par value per share is not NT\$10, the paid-in capital involved in the calculation of the above ratio shall be replaced by the equity attributable to owners of the parent company on the balance sheet.

Iten	Year	Finar	icial Sum	mary for Years	r The Las	st Five
nen		2018	2019	2020	2021	2022
Financial	Debt-to-Asset Ratio	38.07	39.41	39.43	44.59	47.21
Structure	Long-Term Funds to Property, Plant, and Equipment	1,233.7	1,360.2	1,597.2	1,827.8	2,132.1
	Current Ratio	123.0	126.6	115.5	100.4	109.8
Solvency	Quick Ratio	91.4	103.5	74.4	41.4	68.5
	Times Interest Earned	269.9	339.3	1,098.1	562.5	129.7
	Average Collection Turnover (Times)	9.6	8.2	7.8	13.0	9.5
	Average Collection Days	38	45	47	28	38
	Average Inventory Turnover (Times)	13.1	14.6	8.8	5.3	5.0
Operating Performance	Average Payables Turnover (Times)	5.6	5.6	4.1	4.9	6.0
	Days' Sales in Inventory	28	25	42	69	73
	Property, Plant, and Equipment Turnover (Times)	22.1	24.7	20.2	24.1	33.1
	Total Asset Turnover (Times)	1.1	1.1	0.8	0.7	0.8
	Return on Assets (%)	8.7	11.6	16.2	15.9	9.6
	Return on Equity (%)	14	18.9	26.8	27.5	17.7
Profitability	Pre-Tax Income to Paid-in Capital (%)	85.4	106.1	168.3	197.0	143.7
	Net Profit Margin (%)	7.5	10	19.7	19.8	10.6
	EPS (NT\$)	5.7	8.4	13.4	15.6	11.3
	Cash Flow Ratio (%)	14.5	25.1	13.6	11.0	17.9
Cash Flow	Cash Flow Adequacy Ratio (%)	92.4	89.3	76.7	46.8	55.3
	Cash Reinvestment Ratio (%)	0.9	2.7	(1.7)	(4.5)	0.3
Leverage	Operating Leverage	1.1	1.0	1.1	1.1	1.1
Leverage	Financial Leverage	1.0	1.0	1.0	1.0	1.0

(1)2. Financial Analysis-Based on IFRS	[Standalone Financial Statement]
--	----------------------------------

Explanations on Reasons for Changes in Various Financial Ratios in the Most Recent Two Years:

(Increases/Decreases less than 20% may be exempted from analysis)

1. Quick Ratio: increased by 65% primarily due to increase in current assets resulting from increase in accounts receivable at the end of the current year.

2. Times Interest Earned: decreased by 77% due to decrease in profit for the current period.

3. Accounts Receivable Turnover: decreased by 27% primarily due to significant increase in accounts receivable for the current period.

4. Accounts Payable Turnover: increased by 22% primarily due to increase in cost of goods sold for the current period.

5. Average Collection Days: increased by 36% primarily due to decrease in accounts receivable turnover for the current period.

6. Property, Plant and Equipment Turnover: increased by 37% primarily due to increase in net sales from increased revenue in the current year.

7. Return on Assets: decreased by 40% due to decrease in profit for the current period.

8. Return on Equity: decreased by 36% due to decrease in profit for the current period.

- 9. Pre-Tax Income to Paid-in Capital: decreased by 27% due to decrease in profit for the current period.
- 10. Net Profit Margin: decreased by 46% due to decrease in profit for the current period.
- 11. EPS: decreased by 28% due to decrease in profit for the current period.
- 12. Cash Flow Ratio: increased by 62% primarily due to increase in net cash flow from operating activities.
- 13. Cash Reinvestment Ratio: increased by 107% primarily due to increase in net cash flow from operating activities.

\*In events which fewer than five years of IFRS-recognized financial information have been applied, the financial information applying the AIS shall be prepared otherwise in the following table: Not Applicable. Note 1: Financial data in period 2018~2022 have already been audited and attested by accountants. Note 2: Please refer to descriptions of Note 3 in the above Table (1) 1. for Financial Analysis equations.

iii. Audit Committee Review Report for Financial Report in the Most Recent Year

# **Audit Committee Review Report**

The Board of Directors has compiled and submitted the Company's parent-company only and consolidated financial statements audited and attested by CPAs Shu-Chin Chiang and Done-Yuin Tseng of Deloitte & Touche Taiwan, with audit report issued. The aforesaid financial statements and 2022 Business Report have been reviewed and determined to be correct and accurate by the Audit Committee. In accordance with applicable provisions in Securities and Exchange Act and Company Act, I hereby submit this report.

Yours Faithfully

2023 Annual Shareholders' Meeting

Merida Industry Co. Ltd. Convener of the Audit Committee: Chen, Shui-Jin

Chen Shui-jin

# March 29, 2023

iv. Consolidated Financial Report of 2022: Please refer to Page 234

v. Standalone Financial Report of 2022: Please refer to Page 175.

vi. The Impacts of Financial Difficulties on the Financial Situation of the Company and its Affiliated Enterprises in Recent Years and up to the Date of Publication of the Annual Report: None.

# VII. Review and Analysis and Matters of Risks concerning Financial Status and Performance

## i. Financial Status:

(1) Comparison and Analysis on Financial Status:

		τ	Jnit: NT\$ the	ousand
Year	2021	2022	Differer	nce
Item	2021	2022	Amount	%
Current Assets	15,022,093	20,426,091	5,403,998	36.0
Fund and Investment	17,411,161	18,923,258	1,512,097	8.7
Property, Plant, and Equipment	2,489,995	2,446,031	(43,964)	(1.8)
Other Assets	585,700	758,054	172,354	29.4
Total Asset	35,508,949	42,553,434	7,044,485	19.8
Current Liabilities	11,347,439	15,226,493	3,879,054	34.2
Long-Term Liabilities	997,057	1,195,246	198,189	19.9
Other Liabilities	4,592,729	4,637,076	44,347	1.0
Total Liabilities	16,937,225	21,058,815	4,121,590	24.3
Equity Attributable to Owners of Parent	17,755,250	20,583,685	2,828,435	15.9
Share Capital	2,989,838	2,989,838	0	0.0
Capital Surplus	416,290	416,290	0	0.0
Retained Earnings	16,813,908	17,843,751	1,029,843	6.1
Other Equities	(2,464,786)	(666,194)	1,798,592	73.0
Non-Controlling Interests	816,474	910,934	94,460	11.6
Total Equity	18,571,724	21,494,619	2,922,895	15.7

(2) Descriptions:

1. Current assets increased primarily due to increase in inventory.

2. Other assets increased primarily due to increase in deferred income tax assets.

3. Current liabilities increased primarily due to increase in short-term bank borrowings.

4. Total liabilities increased primarily due to increase in short-term bank borrowings.

5. Other equities increased primarily due to increase in differences in amounts stated on statements of the Company's foreign branches in business resulting from fluctuations in exchange rate.

### ii. Financial Performance

			Unit: NT\$ 1	thousand
Year Item	2021	2022	Gain	Change Proportion (%)
Net Operating Revenue	29,391,183	37,003,082	\$7,611,899	25.9
Operating Cost	25,304,229	30,611,767	5,307,538	21.0
Operating Margin	4,086,954	6,391,315	2,304,361	56.4
Realized (Unrealized) Gain on Sales	(186,834)	(695,472)	(508,638)	(272.2)
Net Operating Margin	3,900,120	5,695,843	1,795,723	46.0
Operating Expenses	2,310,744	2,258,378	(52,366)	(2.3)
Non-Operating Income and Expenses	4,615,377	1,060,381	(3,554,996)	(77.0)
Pre-Tax Income	6,204,753	4,497,846	(1,706,907)	(27.5)
Income Tax Expense	1,416,583	1,043,428	(373,155)	(26.3)
Current Net Profit	4,788,170	3,454,418	(1,333,752)	(27.9)
Other Current Comprehensive Income (Net after Tax)	(904,146)	1,863,496	2,767,642	306.1
Total of Current Comprehensive Income	3,884,024	5,317,914	1,433,890	36.9
Net Income Attributable to Owners of Parent	4,649,502	3,389,063	(1,260,439)	(27.1)
Net Income Attributable to Non-Controlling Interests	138,668	65,355	(73,313)	(52.9)
Total Comprehensive Income Attributable to Owners of Parent	3,814,001	5,220,305	1,406,304	36.9
Total Comprehensive Income Attributable to Non- Controlling Interests	70,023	97,609	27,586	39.4

(1) Comparison and Analysis of Financial Performance:

(2) Descriptions:

- 1. Increase in net sales, operating costs, and gross profit: Primarily due to increased market demand resulting in higher sales compared to the previous year.
- 2. Increase in unrealized gains on sales of inventory: Primarily due to an increase in the year-end inventory of the investee companies, resulting in an increase in unrealized gains on sales.
- 3. Increase in gross profit from sales: Primarily due to a change in product mix, with a higher proportion of electric bicycles sold compared to regular bicycles, resulting in an increase in gross profit from sales.

- 4. Decrease in non-operating income and expenses: Primarily due to a decrease in profits from the investee companies.
- 5. Decrease in profit before tax: Primarily due to a decrease in profits from the investee companies.
- 6. Decrease in income tax expense: Primarily due to the decrease in profit before tax.
- 7. Increase in other comprehensive income and total comprehensive income: Primarily due to an increase in the foreign currency translation differences of the financial statements of overseas operations.
- 8. Decrease in net profit attributable to owners of the parent company and non-controlling interest: Primarily due to a decrease in profit for the period.
- 9. Increase in total comprehensive income attributable to owners of the parent company and non-controlling interest: Primarily due to an increase in the foreign currency translation differences of the financial statements of overseas operations for the period.

### iii. Cash Flow:

(1) Comparison and Analysis of Cash Flow:

Year Item	2021	2022	Gain (Loss) Proportion (%)
Cash Flow Ratio (%)	6.9	11.4	65.2
Cash Flow Adequacy Ratio (%)	43.5	43.3	(0.5)
Cash Reinvestment Ratio (%)	(5.0)	(2.3)	54.0

(2) Descriptions:

Cash Flow Ratio and Cash Reinvestment Ratio increased primarily due to increase in net cash flow from operating activities.

(3) Analysis of Cash Liquidity in the Upcoming Year:

Unit: NT\$ thousand

Cash Balance	Expected Net Cash Flow from Annual Operating Activities (2)	E x p e c t e d Annual Cash	(Shortfall)	Remedy for Cash Shortfal Investment Plan(s)	Anticipated II Financing Plan(s)
5,424,569	845,026	2,643,147	3,626,448	-	-

## iv. Influence of Material Capital Expenditure on Finance in the Most Recent Year

- (1) Utilization of Material Capital Expenditure and Funding Source:
  - 1. In recent years, the Company's operations have been consistently improving. While some factory expansions were

completed between 2008 and 2011, additional land adjacent to the existing factory site was acquired in 2013 to meet the needs of the production line. Investments totaling approx. NT\$250 million were made in progression to establish new electrical bicycle facilities and production lines, whilst electrical bicycle production line optimization is in progress.

- 2. In order to increase the production capacity of the frame production line and improve the accuracy and speed of pipe cutting, the Company has been upgrading pre-processing equipment, purchasing laser cutting machines, and automated welding machines between 2017 and 2022. In addition, to enhance logistics and handling efficiency, the Company has gradually introduced an AGV (Automated Guided Vehicle) system since 2018; furthermore, in response to environmental protection and corporate social responsibility, the Company has invested approximately NT\$24 million throughout the recent years to upgrade its wastewater treatment facilities.
- 3. Funding source: Utilizing the Company's own funds.
- (2) Expected benefits: The expansion and establishment of the electrical bicycle facilities are estimated to have an annual production capacity of approximately 420,000 units and an annual output value of approximately NT\$23 billion. The improvement of the frame production line and equipment is expected to increase the production capacity by more than 25%.
- v. Investment Policies in the Most Recent Year as well as their Main Causes for Profits or Losses and Improvement Plans, and the Investment Plans for the Upcoming Year
  - (1) The establishment of MERIDA subsidiary in Germany in 1988 marked the successful entry of the Company's own brand MERIDA into the European market. As of now, the Company has invested in the establishment of 13 companies in Europe; in the United States, the Company has invested in Specialized Bicycle Components, Inc.; in Japan and Korea, MERIDA has established subsidiaries named MERIDA JAPAN CO., LTD. and MERIDA (Korea) Co., Ltd; in Mainland China, in addition to manufacturing bicycles in Shenzhen, Shandong, and Nantong, the Company has established 16 branch offices to expand its domestic market. Furthermore, the Company has professional agents in over 60 countries worldwide, completing the construction of its global sales network for bicycles.
  - (2) Long-term equity investments may provide the Company with sales opportunities and generate investment returns.

#### vi. Analysis and Evaluation of Risk Matters

(1) Effects of Changes in Interest Rates, Foreign Exchange Rates and

Inflation on Corporate Finance, and Future Response Measures:

- 1. In 2022, the US dollar interest rates increased significantly, while the Japanese yen interest rates remained relatively stable. As a result, The Company's interest expenses for imported raw materials denominated in US dollars and Japanese yen increased by NT\$22,877 thousand compared to 2021. Looking ahead to 2023, with major trading nations experiencing economic recession and economic sanctions due to the Russo-Ukrainian, there is a surge in prices of commodities such as oil, natural gas, and higher food prices, leading to persistent global inflation. Additionally, the significant interest rate hike by the US Federal Reserve in 2022 will likely result in a more moderate rate hike in 2023. Therefore, the Company expects that the interest expenses for imported raw materials denominated in US dollars will remain stable or slightly decrease.
- 2. The Company's significant export of products and import of raw materials from overseas make it highly susceptible to exchange rate fluctuations, which have a significant impact on its profits. In 2022, the average exchange rate for the US dollar strengthened and appreciated, while the exchange rate for the Japanese yen weakened and depreciated. As a result, the Company realized a foreign exchange gain of NT\$361,381 thousand.
- 3. Looking ahead to 2023, the Company acknowledges the impact of global inflation and the escalation of energy and raw material prices due to the U.S.-Russia conflict. These factors have led to a general upward trend in both domestic and international raw material prices. In response, the Company will continue to closely monitor international price trends and strictly control various expense expenditures, aiming to reduce costs wherever possible.
- 4. In the future, the Company will take into consideration the trends in interest rates and exchange rates, and align its strategies with relevant management regulations.
- (2) Policies and Main Causes for Gains or Losses and Future Response Measures with Respect to Engagement in High-Risk and High-Leveraged Investments, Loaning of Funds to Others or Endorsement and Guarantees, and Derivatives Transactions:
  - 1. The Company does not engage in high-risk and high-leveraged investments.
  - 2. The Company engages in loaning of funds to others, endorsements and guarantees and derivatives transactions in accordance with relevant management regulations.
- (3) Future R&D Projects and Anticipated Contributions:

- 1. Future R&D Project: the Company will continue to research and develop new products in the orientation of "3Ns"-New Material, New Utility, and New Functions.
- 2. Anticipated Contributions: Full support following analysis of R&D project.
- 3. R&D Plans in the Upcoming Two Years:
  - (1) Lightweight Adjustable Aero Handlebar Stem Set" R&D Project:

Estimated Investment in R&D at NT\$5,000 thousand.

The "Lightweight Adjustable Aero Handlebar Stem Set" is the secret weapon for enhancing the speed of high-end road bikes. In addition to its lightweight construction, its unique design contributes to a low coefficient of aerodynamic drag. Plus, it also features a hidden compartment within the handlebar stem for concealing brake and gear cables, creating a streamlined and clean appearance with an integrated overall design. Furthermore, its adjustable stem length allows riders to optimize their riding position, significantly enhancing the product's added value.

(2) "Advanced & Lightweight Full Suspension Enduro E-Mountain Bikes" R&D Project:

Estimated Investment in R&D at NT\$12,000 thousand. The main objective of the "Advanced & Lightweight Full Suspension Enduro E-Mountain Bikes" is the lightweight construction featuring frame made with high-modulus carbon fiber composite material. Plus, it is equipped with an internally integrated battery hidden inside the downtube and a compact motor with a simple assembly, resulting in a sleek and lightweight appearance. The target weight for the entire bike is below 19kg, allowing riders to easily control the bike and enjoy a more enjoyable riding experience.

Project(s) in the Most Recent Year	Current Progress	Addition R&D to be Contributed	Expected Time for Completion and Mass Production	Main Influencing Factors for Future R&D Success
Lightweight Adjustable Aero Handlebar Stem Set	Drawing Design in Progress. Product Specification under Planning.	Approx. NT\$5 million	Q3 2023-Drawing and Graphics Complete Q4 2023-Mold Complete Q1 2024-Sample Testing and Tuning, plus Testing and Evaluation by professional European cycling teams. Q2 2024-Mass Production.	The excellent low- drag design and adjustable integrated shape create a streamlined and unified appearance, suitable for the Company's high-end road bike models, enhancing the bike's

### (3) R&D Information:

				added value and selling price.
Advanced & Lightweight Full Suspension Enduro E- Mountain Bikes	Drawing Design in Progress. Product Specification under Planning.	Approx. NT\$12 million	Q3 2023-Drawing and Graphics Complete Q4 2023-Mold Complete Q1 2024-Sample Testing and Tuning, plus Offsite Testing and Evaluation in Europe Q2 2024-Mass Production.	The Company will continuously guide the evolution of the electrical bicycle features, optimize the overall weight, and enhance the aesthetic appearance in order to meet market demands and create greater value.

- (4) Effects of and Response to Changes in Policies and Regulations Relating to Corporate Finance and Sales:
  - 1. In order to implement and promote sustainable development, the Company has established sustainability policies, systems, or related management guidelines approved by the Board of Directors. The senior management under authorization establishes the "MERIDA ESG Promotion Committee", whereas the said policies and guidelines are publicly announced on the Corporate Website. The aforementioned measures are to drive corporate governance, risk management, corporate social responsibility, climate change strategies, and environmental protection. Starting from 2023, the Company will prepare an annual Sustainability Report based on the requirements and submit it to the Board of Directors for review. The Board of Directors will also provide timely supervision of the ESG Promotion Committee to ensure the implementation of environmental conservation, efficiency, energy and strengthening of corporate governance and risk management.
  - 2. The Company continues to monitor important domestic and international policies, financial and economic situations, securities regulations, tax laws, financial accounting standards, and other relevant regulatory changes. It proactively responds to these changes in order to minimize their impact on the Company.
- (5) Effects of and Response to Changes in Technology (including ICT security risks) and the Industry Relating to Corporate Finance and Sales:
  - 1. The Company continues to introduce technology advancements from the industry and applies them to product development and process improvement.
  - 2. To enhance the Company's information security management, various measures are implemented to address information risks, such as device management, hardware protection, application system security monitoring, internet and mobile security, etc.

- 3. The Company performs technical and managerial checks to improve and enhance network and information system security capabilities, as well as information governance standards.
- 4. The Company has not experienced any significant financial or operational impacts due to technological changes in the most recent year and up to the date of publication of the annual report.
- (6) The Impact of Changes in Corporate Image on Corporate Risk Management, and the Company's Response Measures: None.
- (7) Expected Benefits from, Risks Relating to and Response to Merger and Acquisition Plans: None.
- (8) Expected Benefits from, Risks Relating to and Response to Factory Expansion Plans:

1. Expected Benefits from Factory Expansion Plans, please refer to 4.(2) on Page 97.


- 2. Due to the long-term quantitative easing policies implemented by major trading nations and the economic sanctions resulting from the Russo-Ukrainian War, there has been a surge in prices for commodities such as oil, natural gas, and agricultural products, exacerbating the impact of global inflation. In light of the high inventory levels and the absence of significant growth in global market demand, it is necessary to carefully assess the ability to clear inventory and adjust procurement policies in order to reduce financial pressures and risks. Simultaneously, it is important to control production capacity and optimize production lines to meet customer order requirements through the best production combination.
- (9) Risks Relating to and Response to Excessive Concentration of Purchasing Sources and Excessive Customer Concentration: None.
- (10) Effects of, Risks Relating to and Response to Large Share Transfers or Changes in Shareholdings by Directors, Supervisors, or Shareholders with Shareholdings of over 10%: None.
- (11) Effects of, Risks Relating to and Response to the Changes in Management Rights: None.
- (12) Any litigation or non-litigious proceeding: None.
- (13) Other Important Risks: None.

vii. Other Important Matters None.

## VIII. Special Disclosure

## i. Summary of Affiliated Enterprises:

(1) Consolidated Business Report of Affiliated Enterprises:



# 2. Basic Information of Each Affiliated Enterprise:

Ending Date: December 31, 2022

Name of Enterprise	Date of Establishment	Address	Paid-in Capital (in thousand)	Main Scope of Business
MERIDA & CENTURION GERMANY GmbH	September 14, 2001	BlumenstraBe 51 D-71106 Magstadt Germany.	EUR6,000	Sales of Bicycle and Bicycle Parts and Components.
MERIDA Europe GmbH	February 20, 2002	BlumenstraBe 49-51 D-71106 Magstadt Germany.	EUR25	Brand Promotion and Cycling Team Management.
MERIDA R&D Center GmbH	January 16, 2014	BlumenstraBe 49-51 D-71106 Magstadt Germany.	EUR25	Design and Development of Bicycles.
MERIDA POLSKA SP.ZO.O	June 13, 2001	Ul. M.Curie-Sklodowskiej 35,41-800 Zabrze Poland.	PLN135	Sales of Bicycle and Bicycle Parts and Components.
MERIDA BENELUX B.V.	June 10, 1998	Laan van Westenenk 102, 7336 AZ, Apeldoorn, The Netherlands	EUR3,341	Sales of Bicycle and Bicycle Parts and Components.
MERIDA BICYCLES Ltd.	February 28, 1995	Unit 2 Alder Court Rennie Hogg Road Riverside Business Park, Nottingham, NG2 1RX.	GBP592	Sales of Bicycle and Bicycle Parts and Components.
MERIDA International (B.V.I) Ltd.	January 31, 1997	CITCO Building P.O.Box 662, Road Town ,Tortola, British Virgin Islands.	USD42,500	Holding Company.
MERIDA Industry (H.K.) Co. Ltd.	May 18, 1993	Room C, 21F, Lee & Man Commercial Center, No. 169, Electric Rd., Causeway Bay, Hong Kong	HKD202,800	Investment and Holding.
MERIDA International (SAMOA) Ltd.	April 23, 2012	Portcullis TrustNet Chambers, P.O.Box 1225, Apia, Samoa	USD35,000	Investment and Holding.
MERIDA Bicycle (CHINA) Co., Ltd.	July 12, 1990	No. 278, Jihua Rd., Lihu Community, Jihua Neighborhood, Longgang Dist. Shenzhen City	RMB69,936	Manufacturing, Processing, Assembly and Sales of Bicycles and Electrical Bicycles and Parts and Components Thereof.

MERIDA Bicycle (Shandong) Co., Ltd.	March 3, 2007	No. 2388, Junhua Blvd., Dezhou Economic Development Zone, Shandong Province	RMB118,676	Manufacturing, Processing, Assembly and Sales of Bicycles and Parts and Components Thereof.
MERIDA Bicycle (Jiangsu) Co., Ltd.	June 28, 2012	No. 11, Xinxing E. Rd., NANTONG ECONOMIC & TECHNOLOGICAL DEVELOPMENT AREA, Jiangsu Province	RMB219,321	Manufacturing, Sales, Import/ Export and Wholesale of Bicycles and Electrical Bicycles and Parts and Components Thereof.
MERIDA JAPAN CO., LTD.	June 1, 2010	11-27 Higashida-cho Kawasaki-ku, Kawasaki-shi, kanagawa MetLife Kawasaki Building 6F	JPY100,000	Sales of Bicycle and Bicycle Parts and Components.
MIYATA CYCLE CO., LTD.	July 1, 2020	2746-5 B1F,Inokuchi,Nakai-Machi,Ashigarakami-Gun, Kanagawa, 259-0151, Japan	JPY30,000	Sales of Bicycle and Bicycle Parts and Components.
MERIDA NORGE AS	June 20, 1976	Vaekeroeveien 210, 0751 Oslo, Norway	NOK26,400	Sales of Bicycle and Bicycle Parts and Components.
MERIDA SVERIGE AB	July 15, 2009	Ovre Husargatan 32, 413 14 Gothenburg, Sweden	SEK1,000	Sales of Bicycle and Bicycle Parts and Components.

3. Information of Identical Shareholders Affiliate Enterprise(s) assumed as a Controlling or Subordinate Company of the Company: None.

4. Industries Covered by Operations of Overall Affiliate Enterprises:

(1) Manufacturing, Processing, Assembly and Sales of Bicycles and Parts and Components Thereof.

(2) Manufacturing, Processing, Assembly and Sales of Electrical Power (Assist) Bicycles and Parts and Components Thereof.

(3) Design and Development of Bicycles, Brand Promotion and Cycling Team Management.

(4) Overseas Holding Company.

# 5. Information of Directors, Independent Directors and President of Individual Affiliated Enterprise:

Ending Date: December 31, 2022

Name of Enterprise	Titles	Name or Representative	Shares Held	Shareholdin g Ratio (%)
MERIDA & CENTURION GERMANY GmbH	Shareholder Managing Director Managing Director	MERIDA INDUSTRY CO., LTD. Renner Wolfgang Gerd Klose	No outstanding shares	51.00 49.00 -
MERIDA Europe GmbH	Shareholder President	MERIDA & CENTURION GERMANY GmbH Renner Wolfgang	No outstanding shares	100.00
MERIDA R&D Center GmbH	Shareholder President	MERIDA & CENTURION GERMANY GmbH Renner Wolfgang	No outstanding shares	100.00
MERIDA POLSKA SP.ZO.O	Shareholder President Vice President	MERIDA INDUSTRY CO., LTD. Waldemar Zenon, Chrapek Ireneusz Marek, Brela	100 17 18	74.07 12.60 13.33
MERIDA BENELUX B.V.	Director Director & President	MERIDA INDUSTRY CO., LTD. Rep.: Zheng Wen- Xiang Peter Koperdraad	766,126 510,752	60.00 40.00
MERIDA BICYCLES Ltd.	Director Director & President	MERIDA INDUSTRY CO., LTD. Rep. : Zheng Wen-Xiang Christopher David Carter	481,763 110,729	81.31 18.69
MERIDA International (B.V.I) Ltd.	Shareholder Chairman Director Director	MERIDA INDUSTRY CO., LTD. MERIDA INDUSTRY CO., LTD. Rep. : Tseng Song-Zhu Tseng Shang-Yuan Liu Ming-Gen	42,500,000	100.00
MERIDA Industry (H.K.) Co. Ltd.	Shareholder Chairman Director Director	MERIDA International (B.V.I) Ltd. MERIDA INDUSTRY CO., LTD. Rep. : Tseng Song-Zhu Tseng Shang-Yuan Liu Ming-Gen	202,800,000	100.00

	Shareholder	MERIDA International (B.V.I) Ltd.	24,500,000	70.00
	Shareholder	1220 Company	10,500,000	30.00
	Chairman	MERIDA International (B.V.I) Ltd. Rep.:		
		Tseng Song-Zhu		
MERIDA International (SAMOA)	Director	Tseng Shang-Yuan		
Ltd.	Director	Tseng Gui-Su		
	Director	Liu Ming-Gen		
	Director	Michael Wayne Sinyard		
	Director	Edward Alan Mitchell		
	Chairman	MERIDA Industry (H.K.) Co. Ltd.Rep. :		
		Tseng Song-Zhu	), T	
	Director	Tseng Shang-Yuan	No	100.00
MERIDA Bicycle (CHINA) Co., Ltd.	Director	Lai Ru-Ding	outstanding	100.00
	Supervisor	Liu Ming-Gen	shares	
	President	Tsai Wei-Sheng		
	Chairman	MERIDA Industry (H.K.) Co. Ltd. Rep.:		
		Tseng Song-Zhu		
	Director	Tseng Shang-Yuan	No	
	Director	Lai Ru-Ding	outstanding	100.00
Ltd.	Supervisor	Liu Ming-Gen	shares	100.00
	President	Tang Jia-Hung	Silares	
	Domestic Sales	Chang Wen-Jie		
	Headquarters President			
	Chairman	MERIDA International (SAMOA) Ltd. Rep. :		
		Tseng Song-Zhu	No	
MERIDA Bicycle (Jiangsu) Co., Ltd.	Director	Tseng Shang-Yuan	outstanding	100.00
	Director	Chen Szu-Ru	shares	
	Supervisor	Liu Ming-Gen		
	President	Lai Tong-Sha	1 000	00.00
	Shareholder	MERIDA INDUSTRY CO., LTD.	1,800	90.00
	Shareholder	Employees	100	5.00
MERIDA JAPAN CO., LTD.	Director & President Director	Shinichiro Takatani Taona Sana Zhu	100	5.00
	Director	Tseng Song-Zhu Zhang Wan Xiang		
	Director	Zheng Wen-Xiang		
	Difector	Tseng Shang-Yuan		

	Supervisor	Saburo Fukuda		
	Shareholder	MERIDA JAPAN CO., LTD.	300	100.00
	Director & President	Shinichiro Takatani		
MIYATA CYCLE CO., LTD.	Director	Tseng Song-Zhu		
MITATA CICLE CO., LID.	Director	Zheng Wen-Xiang		
S	Director	Tseng Shang-Yuan		
	Supervisor	Saburo Fukuda		
	Shareholder	MERIDA INDUSTRY CO., LTD.	198,000	75.00
Ch	Shareholder	Marsti Holding AS	66,000	25.00
	Chairman	Einar Steen-Olsen		
	Director & President	Stian Steen-Olsen		
MERIDA NORGE AS	Director	Marianne Aanesen		
	Director	Margareth Steen-Olsen		
	Director	Michael Song-Chu Tseng		
	Director	Wen Shiang Jeng		
	Director	Jon Kåre Stene		
	Shareholder	MERIDA NORGE AS		
MERIDA SVERIGE AB	Chairman	Jan Andreasson		
	Director & President	Stian Steen-Olsen	10,000	100.00
	Director	Einar Steen-Olsen		
	Director	Margareth Steen-Olsen		

(2) Operation Overview for the Affiliate Enterprises of the Company:

Unit: NT\$ thousand except for EPS in NT\$

							1	
Name of Affiliate Enterprise	Paid-In Capital	Total Asset	Total Liabilities	Net Value	Operating Revenue	Gain (Loss) from Operations	Current Gain (Loss) (After Tax0	EPS (After Tax)
								No
MERIDA & CENTURION GERMANY GmbH								outstanding
GIIDT	196,320	2,842,059	1,543,108	1,298,951	3,188,403	191,202	138,047	shares
								No
MERIDA Europe GmbH								outstanding
	818	55,035	1,963	53,072	49,047	11,321	8,248	shares
								No
MERIDA R&D Center GmbH								outstanding
	818	22,217	8,933	13,284	54,566	3,512	2,540	shares
MERIDA POLSKA SP.ZO.O	934	685,701	544,999	140,702	497,196	21,077	14,032	103,940.74
MERIDA BENELUX B.V.	109,323	303,147	257,036	46,111	392,078	7,491	18,345	14.37
MERIDA BICYCLES Ltd.	21,976	347,472	191,387	156,085	268,419	7,141	4,054	6.84
MERIDA International (B.V.I) Ltd.	1,305,175	2,605,571	0	2,605,571	0	(156)	284,403	6.69
MERIDA Industry (H.K.) Co. Ltd.	798,626	2,198,236	185	2,198,051	0	(431)	322,120	1.59
MERIDA International (SAMOA)Ltd.	1,074,850	502,301	0	502,301	0	(169)	(61,767)	(1.76)
								No
MERIDA Bicycle (CHINA) Co., Ltd.								outstanding
	308,277	552,422	195,799	356,623	745,904	3,545	14,584	shares
								No
MERIDA Bicycle (Shandong) Co., Ltd.								outstanding
	523,124	1,942,321	626 <i>,</i> 359	1,315,962	3,519,481	396,023	306,454	shares
MERIDA Bicycle (Jiangsu) Co., Ltd.	966,765	1,565,889	1,110,324	455,565	1,683,007	(30,595)	(61,552)	No

								outstanding shares
MERIDA JAPAN CO., LTD.	23,240	308,927	234,503	74,424	387,968	14,711	14,445	7,222.50
MIYATA CYCLE CO., LTD.	6,972	32,270	30,548	(278)	49,609	(11,663)	(12,489)	(41,630.00)
MERIDA NORGE AS	81,214	370,574	227,708	142,866	326,327	(1,859)	667	2.53
MERIDA SVERIGE AB	2,940	51,909	37,735	14,174	131,397	(5,624)	(4,709)	(470.90)

(3) Statement on Consolidated Financial Report of Affiliated Enterprises: Please refer to Page 235

(4) Consolidated Financial Reports of Affiliated Enterprises: Please refer to Pages240-245

(5) Relationship Report: Not Applicable.

ii. Private Placement Securities in the Most Recent Year and up to the Date of Publication of the Annual Report: None.

iii. Holding or Disposal of the Company's Shares of by its Subsidiaries in the Most Recent Year and up to the Date of **Publication of the Annual Report:** None.

iv. Other Necessary Supplements and Descriptions: None.

IX. Matters Prescribed under Article 36, Paragraph 3, Subparagraph 2 of the Securities and Exchange Act Occurred in the Most Recent Year and up to the Date of Publication of the Annual Report: None.

# Merida Industry Co., Ltd.

Financial Statements for the Years Ended December 31, 2022 and 2021 and Independent Auditors' Report

#### **INDEPENDENT AUDITORS' REPORT**

The Board of Directors and Shareholders Merida Industry Co., Ltd.

#### Opinion

We have audited the accompanying financial statements of Merida Industry Co., Ltd. (the Corporation), which comprise the balance sheets as of December 31, 2022 and 2021, and the statements of comprehensive income, changes in equity and cash flows for the years then ended, and the notes to the financial statements, including a summary of significant accounting policies (collectively referred to as the "financial statements").

In our opinion, based on our audits and the reports of other auditors (refer to the Other Matter section of this report), the accompanying financial statements present fairly, in all material respects, the financial position of the Corporation as of December 31, 2022 and 2021, and its financial performance and its cash flows for the years then ended in accordance with the Regulations Governing the Preparation of Financial Reports by Securities Issuers.

#### **Basis for Opinion**

We conducted our audits in accordance with the Regulations Governing Auditing and Attestation of Financial Statements by Certified Public Accountants and the Standards on Auditing of the Republic of China. Our responsibilities under those standards are further described in the Auditors' Responsibilities for the Audit of the Consolidated Financial Statements section of our report. We are independent of the Group in accordance with The Norm of Professional Ethics for Certified Public Accountant of the Republic of China, and we have fulfilled our other ethical responsibilities in accordance with these requirements. Based on our audits and the report of other auditors, we believe that the audit evidence we have obtained is sufficient and appropriate to provide a basis for our opinion based on our audits and the report of other auditors.

#### **Key Audit Matters**

Key audit matters are those matters that, in our professional judgment, were of most significance in our audit of the financial statements for the year ended December 31, 2022. These matters were addressed in the context of our audit of the financial statements as a whole, and in forming our opinion thereon, and we do not provide a separate opinion on these matters.

The key audit matter identified in the Corporation's financial statements for the year ended December 31, 2022 is as follows:

#### Revenue Recognition

The Corporation's sales revenue mainly comes from the manufacture and sale of bicycles, e-bikes, and bicycle components. Since revenue from the export sale of e-bikes for the year ended December 31, 2022 accounted for a significant proportion of sales revenue, recognition of sales revenue from the sale of e-bikes has been identified as a key audit matter. For the accounting policies on the recognition of sales revenue, refer to Note 4.

Our audit procedures performed in respect of revenue recognition include the following:

- 1. We obtained an understanding of and evaluated the design and appropriateness of implementation of the internal controls related to the recognition of sales revenue and the operating procedures and risks related to revenue collection. We also tested the continuous effectiveness of its related procedures during the year.
- 2. We obtained the sales revenue receipts from the export of e-bikes, sampled the orders, and subsequently recognized the documents and receipt vouchers related to sales revenue and verified the occurrence of the sales revenue recognized.

#### **Other Matter**

We did not audit the part of the investments accounted for using the equity method that were evaluated in the financial statements, which is related to different financial reporting structures. This part has been reviewed by other accountants in accordance with different auditing standards. We have applied all necessary audit procedures on the conversion adjustments made to the financial statements of the Group, and in our opinion, such financial statements present fairly and are in accordance with the Regulations Governing the Preparation of Financial Reports by Securities Issuers and International Financial Reporting Standards (IFRS). In our opinion, the amounts relating to the abovementioned adjusted financial statements are based on the reports of other auditors and are the results of additional audit procedures performed in order to meet the relevant requirements of the Regulations Governing Auditing and Attestation of Financial Statements by Certified Public Accountants and the Standards on Auditing of the Republic of China. The balance of the long-term investments accounted for using the equity method was NT\$18,650,181 thousand and NT\$17,065,507 thousand, accounting for 48% and 53% of the Group's consolidated total assets as of December 31, 2022 and 2021, respectively. The share of profit of associates was NT\$640,985 thousand and NT\$4,336,070 thousand, accounting for 15% and 74% of the Group's consolidated net income before tax for the years ended December 31, 2022 and 2021, respectively...

# Responsibilities of Management and Those Charged with Governance for the Financial Statements

Management is responsible for the preparation and fair presentation of the financial statements in accordance with the Regulations Governing the Preparation of Financial Reports by Securities Issuers, and for such internal control as management determines is necessary to enable the preparation of financial statements that are free from material misstatement, whether due to fraud or error.

In preparing the financial statements, management is responsible for assessing the Corporation's ability to continue as a going concern, disclosing, as applicable, matters related to going concern and using the going concern basis of accounting unless management either intends to liquidate the Corporation or to cease operations, or has no realistic alternative but to do so.

Those charged with governance, including the audit committee, are responsible for overseeing the Corporation's financial reporting process.

#### Auditors' Responsibilities for the Audit of the Financial Statements

Our objectives are to obtain reasonable assurance about whether the financial statements as a whole are free from material misstatement, whether due to fraud or error, and to issue an auditors' report that includes our opinion. Reasonable assurance is a high level of assurance, but is not a guarantee that an audit conducted in accordance with the Standards on Auditing of the Republic of China will always detect a material misstatement when it exists. Misstatements can arise from fraud or error and are considered material if, individually or in the aggregate, they could reasonably be expected to influence the economic decisions of users taken on the basis of these financial statements.

As part of an audit in accordance with the Standards on Auditing of the Republic of China, we exercise professional judgment and maintain professional skepticism throughout the audit. We also:

- 1. Identify and assess the risks of material misstatement of the financial statements, whether due to fraud or error, design and perform audit procedures responsive to those risks, and obtain audit evidence that is sufficient and appropriate to provide a basis for our opinion. The risk of not detecting a material misstatement resulting from fraud is higher than for one resulting from error, as fraud may involve collusion, forgery, intentional omissions, misrepresentations, or the override of internal control.
- 2. Obtain an understanding of internal control relevant to the audit in order to design audit procedures that are appropriate in the circumstances, but not for the purpose of expressing an opinion on the effectiveness of the Corporation's internal control.
- 3. Evaluate the appropriateness of accounting policies used and the reasonableness of accounting estimates and related disclosures made by management.
- 4. Conclude on the appropriateness of management's use of the going concern basis of accounting and, based on the audit evidence obtained, whether a material uncertainty exists related to events or conditions that may cast significant doubt on the Corporation's ability to continue as a going concern. If we conclude that a material uncertainty exists, we are required to draw attention in our auditors' report to the related disclosures in the financial statements or, if such disclosures are inadequate, to modify our opinion. Our conclusions are based on the audit evidence obtained up to the date of our auditors' report. However, future events or conditions may cause the Corporation to cease to continue as a going concern.
- 5. Evaluate the overall presentation, structure and content of the financial statements, including the disclosures, and whether the financial statements represent the underlying transactions and events in a manner that achieves fair presentation.
- 6. Obtain sufficient and appropriate audit evidence regarding the financial information of entities or business activities within the Corporation to express an opinion on the financial statements. We are responsible for the direction, supervision, and performance of the audit. We remain solely responsible for our audit opinion.

We communicate with those charged with governance regarding, among other matters, the planned scope and timing of the audit and significant audit findings, including any significant deficiencies in internal control that we identify during our audit.

We also provide those charged with governance with a statement that we have complied with relevant ethical requirements regarding independence, and to communicate with them all relationships and other matters that may reasonably be thought to bear on our independence, and where applicable, related safeguards.

From the matters communicated with those charged with governance, we determine those matters that were of most significance in the audit of the financial statements for the year ended December 31, 2022 and are therefore the key audit matters. We describe these matters in our auditors' report unless law or regulation precludes public disclosure about the matter or when, in extremely rare circumstances, we determine that a matter should not be communicated in our report because the adverse consequences of doing so would reasonably be expected to outweigh the public interest benefits of such communication.

The engagement partners on the audits resulting in this independent auditors' report are Shu-Chin Chiang and Done-Yuin Tseng.

Deloitte & Touche Taipei, Taiwan Republic of China

March 30, 2023

#### Notice to Readers

The accompanying financial statements are intended only to present the financial position, financial performance and cash flows in accordance with accounting principles and practices generally accepted in the Republic of China and not those of any other jurisdictions. The standards, procedures and practices to audit such financial statements are those generally applied in the Republic of China.

For the convenience of readers, the independent auditors' report and the accompanying financial statements have been translated into English from the original Chinese version prepared and used in the Republic of China. If there is any conflict between the English version and the original Chinese version or any difference in the interpretation of the two versions, the Chinese-language independent auditors' report and financial statements shall prevail.

### BALANCE SHEETS DECEMBER 31, 2022 AND 2021 (In Thousands of New Taiwan Dollars)

	December 31, 2022		December 31, 2021		
ASSETS	Amount	%	Amount	%	
CURRENT ASSETS					
Cash (Notes 4 and 6)	\$ 3,806,629	10	\$ 1,502,477	5	
Financial assets at fair value through profit or loss - current (Notes 4 and 7)	502,705	1	644,638	2	
Notes receivable (Notes 4 and 20)	159	-	16,696	-	
Trade receivables (Notes 4, 8 and 20)	304,490	1	80,906	-	
Trade receivables from related parties (Notes 4, 8, 20 and 26)	4,642,705	12	1,680,325	6	
Other receivables (Notes 4 and 26)	163,005	1	92,457	-	
Inventories (Notes 4 and 9)	5,570,946	14	5,211,267	16	
Other current assets	138,470		543,288	2	
Total current assets	15,129,109	39	9,772,054	31	
NON-CURRENT ASSETS					
Financial assets at fair value through other comprehensive income - non-current (Notes 4 and 10)	92,620	-	92,620	-	
Investments accounted for using the equity method (Notes 4 and 11)	22,393,347	57	20,960,030	65	
Property, plant and equipment (Notes 4 and 12)	965,439	3	971,424	3	
Right-of-use assets (Notes 4 and 13)	39,530	-	2,459	-	
Investment properties (Notes 4 and 14)	-	-	34,739	-	
Intangible assets (Notes 4 and 15)	41,495	-	13,202	-	
Deferred tax assets (Notes 4 and 22)	322,057	1	134,832	1	
Prepayments for equipment	2,100	-	55,073	-	
Other non-current assets (Note 4)	5,124		4,391		
Total non-current assets	23,861,712	<u>61</u>	22,268,770	69	
TOTAL	<u>\$ 38,990,821</u>	100	<u>\$ 32,040,824</u>	100	
LIABILITIES AND EQUITY					
CURRENT LIABILITIES					
Short-term bank loans (Note 16)	\$ 4,446,638	12	\$ 2,165,706	7	
Contract liabilities - current (Notes 4, 20 and 26)	2,058,954	5	2,413,939	8	
Trade payables	5,045,411	13	3,941,737	12	
Trade payables to related parties (Note 26)	144,528	-	73,118	-	
Other payables (Note17)	1,127,013	3	796,120	2	
Current tax liabilities (Notes 4 and 22)	928,910	2	328,947	1	
Lease liabilities - current (Notes 4 and 13)	19,867	-	1,370	-	
Other current liabilities	4,370		14,871		
Total current liabilities	13,775,691	35	9,735,808	30	
Total current habilities					
NON-CURRENT LIABILITIES					
NON-CURRENT LIABILITIES		12	4,346,780	14	
NON-CURRENT LIABILITIES Deferred tax liabilities (Notes 4 and 22)	4,453,152 20,300	12	4,346,780 1,029	14	
NON-CURRENT LIABILITIES Deferred tax liabilities (Notes 4 and 22) Lease liabilities - non-current (Notes 4 and 13)	4,453,152 20,300	12 - -	1,029	-	
NON-CURRENT LIABILITIES Deferred tax liabilities (Notes 4 and 22) Lease liabilities - non-current (Notes 4 and 13) Net defined benefit liabilities (Notes 4 and 18)	4,453,152	12 - -		14 - 1 -	
NON-CURRENT LIABILITIES Deferred tax liabilities (Notes 4 and 22) Lease liabilities - non-current (Notes 4 and 13)	4,453,152 20,300 103,937	12 - - -	1,029 160,637	14 - 1 -	
NON-CURRENT LIABILITIES Deferred tax liabilities (Notes 4 and 22) Lease liabilities - non-current (Notes 4 and 13) Net defined benefit liabilities (Notes 4 and 18) Guarantee deposits received	4,453,152 20,300 103,937 1	12 - - - - - 12	1,029 160,637 267	-	

EQUITY				
Ordinary shares	2,989,838	8	2,989,838	9
Capital surplus				
Share premium from issuance of ordinary shares	416,290	1	416,290	1
Retained earnings				
Legal reserve	3,595,669	9	3,135,227	10
Special reserve	2,464,786	7	1,674,362	5
Unappropriated earnings	11,783,296	30	12,004,319	38
Other equity	(666,194)	<u>(2</u> )	(2,464,786)	<u>(8</u> )
Total equity	20,583,685	53	17,755,250	55
TOTAL	<u>\$ 38,990,821</u>	100	<u>\$ 32,040,824</u>	100

The accompanying notes are an integral part of the financial statements.

(With Deloitte & Touche auditors' report dated March 30, 2023)

## STATEMENTS OF COMPREHENSIVE INCOME FOR THE YEARS ENDED DECEMBER 31, 2022 AND 2021 (In Thousands of New Taiwan Dollars, Except Earnings Per Share)

For the Year Ended December 31			
2022		2021	
Amount	%	Amount	%
\$ 31,977,115	100	\$ 23,434,868	100
27,496,751	86	21,324,979	<u>91</u>
4,480,364	14	2,109,889	9
(907,106)	<u>(3</u> )	(186,227)	<u>(1</u> )
3,573,258	11	1,923,662	8
497,727 318,298	2	514,301 433,419	2
816,025	3	947,720	4
2,757,233	8	975,942	4
21.977		20,400	
	-		-
	1		-
	-	-	-
	-		-
301,381	1	155,225	1
72	-	(5,639)	-
1 007 449	3	4 644 140	20
	-		-
	_		_
(33,037)		(34,247)	
1,538,702	5	4,914,788	21
4,295,935	13	5,890,730	25
906,872	3	1,241,228	5
3,389,063	10	4,649,502	20
	$\begin{array}{r} 2022 \\ \hline Amount \\ \$ 31,977,115 \\ \hline 27,496,751 \\ 4,480,364 \\ \hline (907,106) \\ \hline 3,573,258 \\ \hline 497,727 \\ \hline 318,298 \\ \hline 816,025 \\ \hline 2,757,233 \\ \hline 31,877 \\ 121,290 \\ 2,015 \\ \hline 81,645 \\ 361,381 \\ \hline 72 \\ \hline 1,007,449 \\ (33,368) \\ \hline (33,659) \\ \hline 1,538,702 \\ \hline 4,295,935 \\ \hline 906,872 \\ \end{array}$	$\begin{array}{c c c c c c c c c c c c c c c c c c c $	$\begin{array}{c c c c c c c c c c c c c c c c c c c $

(Continued)

#### STATEMENTS OF COMPREHENSIVE INCOME FOR THE YEARS ENDED DECEMBER 31, 2022 AND 2021 (In Thousands of New Taiwan Dollars, Except Earnings Per Share)

	For the Year Ended December 31					
	2022		2021			
		Amount	%		Amount	%
OTHER COMPREHENSIVE INCOME (LOSS) (Note 4) Items that will not be reclassified subsequently to profit or loss:						
Remeasurement of defined benefit plans (Note 18) Share of the other comprehensive income (loss) of associates accounted for using the equity	\$	55,986	-	\$	(56,347)	-
method Income tax relating to items that will not be		(12,139)	-		-	-
reclassified subsequently to profit or loss	_	(11,197) 32,650			<u>11,269</u> (45,078)	<u> </u>
Items that may be reclassified subsequently to profit or loss: Exchange differences on translating the financial			-			
statements of foreign operations Share of the other comprehensive income (loss) of associates accounted for using the equity		2,034,673	7		(582,662)	(2)
method	_	(236,081) 1,798,592	$\frac{(1)}{6}$		(207,761) (790,423)	(1) (3)
Other comprehensive income (loss) for the year, net of income tax		1,831,242	6		(835,501)	<u>(4</u> )
TOTAL COMPREHENSIVE INCOME FOR THE YEAR	<u>\$</u>	5,220,305	16	<u>\$</u>	3,814,001	<u>   16</u>
EARNINGS PER SHARE (Note 23) Basic Diluted	<u>\$</u>	<u> </u>		<u>\$</u> \$	<u> </u>	

The accompanying notes are an integral part of the financial statements.

(With Deloitte & Touche auditors' report dated March 30, 2023)

(Concluded)

## STATEMENTS OF CHANGES IN EQUITY FOR THE YEARS ENDED DECEMBER 31, 2022 AND 2021 (In Thousands of New Taiwan Dollars)

	Ordinary	Capital Surplus Share Premium from Issuance	Re	etained Earnings (Note :	19)
	Shares (Note 19)	of Ordinary Shares (Note 19)	Legal Reserve	Special Reserve	Unappropriated Earnings
BALANCE AT JANUARY 1, 2021	<u>\$ 2,989,838</u>	<u>\$ 416,290</u>	<u>\$ 2,732,977</u>	<u>\$ 1,163,048</u>	<u>\$ 10,406,346</u>
Appropriation of 2020 earnings Legal reserve Special reserve Cash dividends distributed by the Corporation			402,250	<u>-</u>	(402,250) (511,314) (2,092,887)
Net profit for the year ended December 31, 2021	-	-	-	-	4,649,502
Other comprehensive income (loss) for the year ended December 31, 2021, net of income tax	<u>-</u>	<u>-</u> _	<u>-</u>	<u>-</u>	(45,078)
Total comprehensive income (loss) for the year ended December 31, 2021	<u> </u>	<u>-</u> _	<u>-</u>	<u>-</u>	4,604,424
BALANCE AT DECEMBER 31, 2021	2,989,838	416,290	3,135,227	1,674,362	12,004,319
Appropriation of 2021 earnings Legal reserve Special reserve Cash dividends distributed by the Corporation			460,442	790,424	(460,442) (790,424) (2,391,870)
Net profit for the year ended December 31, 2022	-	-	-	-	3,389,063
Other comprehensive income (loss) for the year ended December 31, 2022, net of income tax	<u> </u>	<del>_</del>	<del>_</del>	<del>_</del>	32,650
Total comprehensive income (loss) for the year ended December 31, 2022	<u> </u>	<u>-</u>	<del>_</del>	<u>-</u>	3,421,713
BALANCE AT DECEMBER 31, 2022	<u>\$ 2,989,838</u>	<u>\$ 416,290</u>	<u>\$ 3,595,669</u>	<u>\$ 2,464,786</u>	<u>\$ 11,783,296</u>

The accompanying notes are an integral part of the financial statements.

(With Deloitte & Touche auditors' report dated March 30, 2023)

Exchange Differences on Translating the Financial Statements of Foreign Operations	Total Equity
<u>\$ (1,674,363)</u>	<u>\$ 16,034,136</u>
 	 (2,092,887) 4,649,502
(790,423)	(835,501)
<u>(790,423)</u> (2,464,786)	<u>3,814,001</u> <u>17,755,250</u>
	 (2,391,870) 3,389,063
1,798,592	1,831,242
<u> </u>	<u> </u>

Other Equity

## STATEMENTS OF CASH FLOWS FOR THE YEARS ENDED DECEMBER 31, 2022 AND 2021 (In Thousands of New Taiwan Dollars)

	For the Year Ended December 31	
	2022	2021
CASH FLOWS FROM OPERATING ACTIVITIES		
Profit before income tax	\$ 4,295,935	\$ 5,890,730
Adjustments for:	. , ,	. , ,
Depreciation expenses	105,971	70,812
Amortization expenses	13,123	3,038
Expected credit loss recognized on trade receivables	2,529	413
Net loss (gain) on fair value changes of financial assets at fair value		
through profit or loss	(72)	5,639
Interest expense	33,368	10,491
Interest income	(31,877)	(20,409)
Dividend income	(2,015)	(1,854)
Share of profit of subsidiaries and associates	(1,007,449)	(4,644,140)
Loss on disposal of property, plant and equipment	-	129
Gain on disposal of investment properties	(18,546)	-
Write-down of inventories	51,199	53,093
Unrealized gain on transactions with associates	907,106	186,227
Unrealized net loss (gain) on foreign currency exchange	9,740	(8,319)
Gain on lease modification	(3)	-
Changes in operating assets and liabilities		
Financial assets at fair value through profit or loss	142,005	913,457
Notes receivable	16,537	(9,742)
Trade receivables	(3,193,474)	62,362
Other receivables	(51,593)	(4,680)
Inventories	(410,878)	(2,484,317)
Other current assets	404,818	(504,997)
Contract liabilities	(354,985)	2,253,911
Notes and trade payables	1,179,604	(669,379)
Other payables	326,422	90,629
Other current liabilities	(10,501)	11,235
Net defined benefit liabilities	(714)	(4,101)
Cash generated from operations	2,406,250	1,200,228
Interest received	12,922	19,109
Dividends received	468,496	6,819
Interest paid	(28,897)	(10,254)
Income tax paid	(398,959)	(144,265)
r i i i i i i i i i i i i i i i i i i i		
Net cash generated from operating activities	2,459,812	1,071,637
CASH FLOWS FROM INVESTING ACTIVITIES		
Acquisition of property, plant and equipment	(46,438)	(25,019)
Increase in refundable deposits	(733)	(1,415)
Decrease in other receivables from related parties	-	62,339
· · · · · · · · · · · ·		(Continued)
		(

#### STATEMENTS OF CASH FLOWS FOR THE YEARS ENDED DECEMBER 31, 2022 AND 2021 (In Thousands of New Taiwan Dollars)

	For the Year Ended December 31		
	2022	2021	
Payments for intangible assets	\$ (137)	\$ (2,008)	
Payments for right-of-use assets	(700)	-	
Payments for investments properties	-	(485)	
Proceeds from disposal of investment properties	52,971	-	
Increase in prepayments for equipment	(22,259)	(39,161)	
Net cash used in investing activities	(17,296)	(5,749)	
CASH FLOWS FROM FINANCING ACTIVITIES			
Proceeds from short-term bank loans	2,271,654	1,004,928	
Refund of guarantee deposits received	(266)	-	
Repayment of the principal portion of lease liabilities	(17,882)	(3,544)	
Dividends paid to owners of the Corporation	(2,391,870)	(2,092,887)	
Net cash used in financing activities	(138,364)	(1,091,503)	
NET INCREASE (DECREASE) IN CASH	2,304,152	(25,615)	
CASH AT THE BEGINNING OF THE YEAR	1,502,477	1,528,092	
CASH AT THE END OF THE YEAR	\$ 3,806,629	<u>\$ 1,502,477</u>	

The accompanying notes are an integral part of the financial statements.

(With Deloitte & Touche auditors' report dated March 30, 2023) (Concluded)

#### NOTES TO FINANCIAL STATEMENTS FOR THE YEARS ENDED DECEMBER 31, 2022 AND 2021 (In Thousands of New Taiwan Dollars, Unless Stated Otherwise)

#### **1. GENERAL INFORMATION**

Merida Industry Co., Ltd. (the "Corporation") was incorporated in September 1972 in the Republic of China (ROC). It manufactures and sells bicycles and related parts.

Shares of the Corporation have been listed on the Taiwan Stock Exchange (TWSE) since September 1992.

The financial statements are presented in the Corporation's functional currency, the New Taiwan dollar.

#### 2. APPROVAL OF FINANCIAL STATEMENTS

The financial statements were approved by the Corporation's board of directors on March 30, 2023.

#### 3. APPLICATION OF NEW, AMENDED AND REVISED STANDARDS AND INTERPRETATIONS

a. Initial application of the amendments to the Regulations Governing the Preparation of Financial Reports by Securities Issuers and the International Financial Reporting Standards (IFRS), International Accounting Standards (IAS), IFRIC Interpretations (IFRIC), and SIC Interpretations (SIC) (collectively, the "IFRSs") endorsed and issued into effect by the Financial Supervisory Commission (FSC)

The initial application of the IFRSs endorsed and issued into effect by the FSC did not have any material impact on the Corporation's accounting policies.

b. The IFRSs endorsed by the FSC for application starting from 2023

New IFRSs	Effective Date Announced by IASB
Amendments to IAS 1 "Disclosure of Accounting Policies" Amendments to IAS 8 "Definition of Accounting Estimates"	January 1, 2023 (Note 1) January 1, 2023 (Note 2)
Amendments to IAS 12 "Deferred Tax related to Assets and Liabilities arising from a Single Transaction"	January 1, 2023 (Note 3)

- Note 1: The amendments will be applied prospectively for annual reporting periods beginning on or after January 1, 2023.
- Note 2: The amendments will be applicable to changes in accounting estimates and changes in accounting policies that occur on or after the beginning of the annual reporting period beginning on or after January 1, 2023.
- Note 3: Except for deferred taxes that were recognized on January 1, 2022 for temporary differences associated with leases and decommissioning obligations, the amendments were applied prospectively to transactions that occurred on or after January 1, 2022.

As of the date the financial statements were authorized for issue, the Corporation has assessed that the application of the above standards and interpretations will not have a material impact on the Group's financial position and financial performance.

c. New IFRSs in issue but not yet endorsed and issued into effect by the FSC

New IFRSs	Effective Date Announced by IASB (Note 1)
Amendments to IFRS 10 and IAS 28 "Sale or Contribution of Assets between an Investor and its Associate or Joint Venture"	To be determined by IASB
Amendments to IFRS 16 "Leases Liability in a Sale and Leaseback"	January 1, 2024 (Note 2)
IFRS 17 "Insurance Contracts"	January 1, 2023
Amendments to IFRS 17	January 1, 2023
Amendments to IFRS 17 "Initial Application of IFRS 9 and IFRS 17 - Comparative Information"	January 1, 2023
Amendments to IAS 1 "Classification of Liabilities as Current or Non- current"	January 1, 2024
Amendments to IAS 1 "Non-current Liabilities with Covenants"	January 1, 2024

- Note 1: Unless stated otherwise, the above New IFRSs are effective for annual reporting periods beginning on or after their respective effective dates.
- Note 2: A seller-lessee shall apply the Amendments to IFRS 16 retrospectively to sale and leaseback transactions entered into after the date of initial application of IFRS 16.

As of the date the financial statements were authorized for issue, the Corporation is continuously assessing the possible impact of the application of the above standards and interpretations on the Corporation's financial position and financial performance and will disclose the relevant impact when the assessment is completed.

#### 4. SUMMARY OF SIGNIFICANT ACCOUNTING POLICIES

a. Statement of compliance

The financial statements have been prepared in accordance with the Regulations Governing the Preparation of Financial Reports by Securities Issuers (the "Regulations").

b. Basis of preparation

The financial statements have been prepared on the historical cost basis except for financial instruments that are measured at fair value, and net defined benefit liabilities that are measured at the present value of the defined benefit obligation less the fair value of plan assets.

The fair value measurements are grouped into Levels 1 to 3 based on the degree to which the fair value measurement inputs are observable and based on the significance of the inputs to the fair value measurement in its entirety, which are described as follows:

- 1) Level 1 inputs are quoted prices (unadjusted) in active markets for identical assets or liabilities;
- 2) Level 2 inputs are inputs other than quoted prices included within Level 1 that are observable for an asset or liability, either directly (i.e., as prices) or indirectly (i.e., derived from prices); and
- 3) Level 3 inputs are unobservable inputs for an asset or liability.

When preparing these parent company only financial statements, the Corporation used the equity method to account for its investments in subsidiaries and associates. In order for the amounts of the net profit for the year, other comprehensive income for the year and total equity in the parent company only financial statements to be the same as the amounts attributable to the owners of the Corporation in its consolidated financial statements, adjustments arising from the differences in accounting treatments between the parent company only basis and the consolidated basis were made to investments accounted for using the equity method, the share of profit or loss of subsidiaries and associates, the share of other comprehensive income of subsidiaries and associates and the related equity items, as appropriate, in these parent company only financial statements.

c. Classification of current and non-current assets and liabilities

Current assets include:

- 1) Assets held primarily for the purpose of trading;
- 2) Assets expected to be realized within 12 months after the reporting period; and
- 3) Cash unless the asset is restricted from being exchanged or used to settle a liability for at least 12 months after the reporting period.

Current liabilities include:

- 1) Liabilities held primarily for the purpose of trading;
- 2) Liabilities due to be settled within 12 months after the reporting period; and
- 3) Liabilities for which the Corporation does not have an unconditional right to defer settlement for at least 12 months after the reporting period.

Assets and liabilities that are not classified as current are classified as non-current.

d. Foreign currencies

In preparing the Corporation's financial statements, transactions in currencies other than the Corporation's functional currency (i.e., foreign currencies) are recognized at the rates of exchange prevailing at the dates of the transactions.

At the end of each reporting period, monetary items denominated in foreign currencies are retranslated at the rates prevailing at that date. Exchange differences on monetary items arising from settlement or translation are recognized in profit or loss in the period in which they arise.

Non-monetary items that are measured at historical cost in a foreign currency are translated using the exchange rate at the date of the transaction not retranslated.

In preparing the financial statements, assets and liabilities of the foreign operations are translated at the exchange rates prevailing at the end of the reporting period; and income and expense items are translated into the New Taiwan dollar at the average exchange rates for the period. The resulting currency translation differences are recognized in other comprehensive income.

#### e. Inventories

Inventories consist of raw materials, work-in-progress and finished goods and are stated at the lower of cost or net realizable value. Inventory write-downs are made by item, except where it may be appropriate to group similar or related items. The net realizable value is the estimated selling price of inventories less all estimated costs of completion and costs necessary to make the sale. Inventories are recorded at their weighted-average costs on the balance sheet date.

f. Investments in subsidiaries

The Corporation uses the equity method to account for its investments in subsidiaries.

A subsidiary is an entity that is controlled by the Corporation.

Under the equity method, an investment in a subsidiary is initially recognized at cost and adjusted thereafter to recognize the Corporation's share of the profit or loss and other comprehensive income of the subsidiary. The Corporation also recognizes the changes in the Corporation's share of equity of subsidiaries.

Changes in the Corporation's ownership interest in a subsidiary that do not result in the Corporation losing control of the subsidiary are accounted for as equity transactions. The Corporation recognizes directly in equity any difference between the carrying amount of the investment and the fair value of the consideration paid or received.

When the Corporation's share of losses of a subsidiary exceeds its interest in that subsidiary (which includes any carrying amount of the investment accounted for using the equity method and long-term interests that, in substance, form part of the Corporation's net investment in the subsidiary), the Corporation continues recognizing its share of further losses, if any.

Any excess of the cost of acquisition over the Corporation's share of the net fair value of the identifiable assets and liabilities of a subsidiary at the date of acquisition is recognized as goodwill, which is included within the carrying amount of the investment and is not amortized. Any excess of the Corporation's share of the net fair value of the identifiable assets and liabilities over the cost of acquisition is recognized immediately in profit or loss.

The Corporation assesses its investment for any impairment by comparing the carrying amount with the estimated recoverable amount as assessed based on the investee's financial statements as a whole. Impairment loss is recognized when the carrying amount exceeds the recoverable amount. If the recoverable amount of the investment subsequently increases, the Corporation recognizes a reversal of the impairment loss; the adjusted post-reversal carrying amount should not exceed the carrying amount that would have been recognized (net of amortization or depreciation) had no impairment loss been recognized in prior years. An impairment loss recognized on goodwill cannot be reversed in a subsequent period.

Profits or losses resulting from downstream transactions is eliminated in full only in the parent company's financial statements. Profit and losses resulting from upstream transactions and transactions between subsidiaries is recognized only in the parent company's financial statements and only to the extent of interests in the subsidiaries that are not related to the Corporation.

g. Investments in associates

An associate is an entity over which the Corporation has significant influence and is neither a subsidiary nor an interest in a joint venture.

The Corporation uses the equity method to account for its investments in associates.

Under the equity method, investments in an associate are initially recognized at cost and adjusted thereafter to recognize the Corporation's share of the profit or loss and other comprehensive income of the associate. The Corporation also recognizes the changes in the Corporation's share of equity of associates.

Any excess of the cost of acquisition over the Corporation's share of the net fair value of the identifiable assets and liabilities of an associate at the date of acquisition is recognized as goodwill, which is included within the carrying amount of the investment and is not amortized. Any excess of the Corporation's share of the net fair value of the identifiable assets and liabilities over the cost of acquisition, after reassessment, is recognized immediately in profit or loss.

When the Corporation subscribes for additional new shares of an associate at a percentage different from its existing ownership percentage, the resulting carrying amount of the investment differs from the amount of the Corporation's proportionate interest in the associate. The Corporation records such a difference as an adjustment to investments with the corresponding amount charged or credited to capital surplus - changes in capital surplus from investments in associates accounted from using the equity method. If the Corporation's ownership interest is reduced due to its additional subscription of the new shares of an associate, the proportionate amount of the gains or losses previously recognized in other comprehensive income in relation to that associate is reclassified to profit or loss on the same basis as would be required if the investee had directly disposed of the related assets or liabilities. When the adjustment should be debited to capital surplus, but the capital surplus recognized from investments accounted for using the equity method is insufficient, the shortage is debited to retained earnings.

When the Corporation's share of losses of an associate equals or exceeds its interest in that associate (which includes any carrying amount of the investment accounted for using the equity method and long-term interests that, in substance, form part of the Corporation's net investment in the associate), the Corporation discontinues recognizing its share of further losses, if any. Additional losses and liabilities are recognized only to the extent that the Corporation has incurred legal obligations, or constructive obligations, or made payments on behalf of that associate.

The entire carrying amount of an investment (including goodwill) is tested for impairment as a single asset by comparing its recoverable amount with its carrying amount. Any impairment loss recognized is not allocated to any asset, including goodwill that forms part of the carrying amount of the investment. Any reversal of that impairment loss is recognized to the extent that the recoverable amount of the investment subsequently increases.

When the Corporation transacts with its associate, profits and losses resulting from the transactions with the associate are recognized in the Corporation' financial statements only to the extent of interests in the associate that are not related to the Corporation.

h. Property, plant and equipment

Property, plant and equipment are initially measured at cost and subsequently measured at cost less accumulated depreciation and accumulated impairment loss.

The depreciation of property, plant and equipment is recognized using the straight-line method. Each significant part is depreciated separately. The estimated useful lives, residual values and depreciation method are reviewed at the end of each reporting period, with the effects of any changes in the estimates accounted for on a prospective basis.

On derecognition of an item of property, plant and equipment, the difference between the sales proceeds and the carrying amount of the asset is recognized in profit or loss.

#### i. Investment properties

Investment properties are properties held to earn rentals and/or for capital appreciation.

Investment properties are initially measured at cost, including transaction costs. Subsequent to initial recognition, investment properties are measured at cost less accumulated depreciation and accumulated impairment loss. Depreciation is recognized using the straight-line method.

On derecognition of an investment property, the difference between the net disposal proceeds and the carrying amount of the asset is included in profit or loss.

j. Intangible assets

Intangible assets with finite useful lives that are acquired separately are initially measured at cost and subsequently measured at cost less accumulated amortization. Amortization is recognized on a straight-line basis. The estimated useful lives, residual values, and amortization methods are reviewed at the end of each reporting period, with the effect of any changes in the estimates accounted for on a prospective basis.

On derecognition of an intangible asset, the difference between the net disposal proceeds and the carrying amount of the asset is recognized in profit or loss.

k. Impairment of property, plant and equipment, right-of-use assets, investment properties and intangible assets

At the end of each reporting period, the Corporation reviews the carrying amounts of its property, plant and equipment, right-of-use assets, investment properties and intangible assets other than goodwill to determine whether there is any indication that those assets have suffered an impairment loss. If any such indication exists, the recoverable amount of the asset is estimated in order to determine the extent of the impairment loss. When it is not possible to estimate the recoverable amount of an individual asset, the Corporation estimates the recoverable amount of the cash-generating unit to which the asset belongs. Corporate assets are allocated to the individual cash-generating units on a reasonable and consistent basis of allocation.

The recoverable amount is the higher of fair value less costs to sell and value in use. If the recoverable amount of an asset or cash-generating unit is estimated to be less than its carrying amount, the carrying amount of the asset or cash-generating unit is reduced to its recoverable amount, with the resulting impairment loss recognized in profit or loss.

When an impairment loss is subsequently reversed, the carrying amount of the corresponding asset or cash-generating unit is increased to the revised estimate of its recoverable amount, but only to the extent of the carrying amount (less amortization or depreciation) that would have been determined had no impairment loss been recognized on the asset or cash-generating unit in prior years. A reversal of an impairment loss is recognized in profit or loss.

1. Financial instruments

Financial assets and financial liabilities are recognized when the Corporation becomes a party to the contractual provisions of the instruments.

Financial assets and financial liabilities are initially measured at fair value. Transaction costs that are directly attributable to the acquisition or issuance of financial assets and financial liabilities (other than financial assets and financial liabilities at FVTPL) are added to or deducted from the fair value of the financial assets or financial liabilities, as appropriate, on initial recognition. Transaction costs directly attributable to the acquisition of financial assets or financial liabilities at FVTPL are recognized immediately in profit or loss.

#### 1) Financial assets

All regular way purchases or sales of financial assets are recognized and derecognized on a trade date basis.

a) Measurement categories

Financial assets are classified into the following categories: financial assets at FVTPL, financial assets at amortized cost and investments in equity instruments at FVTOCI.

i. Financial assets at FVTPL

Financial assets are classified as at FVTPL when such financial assets are mandatorily classified as at FVTPL. Financial assets mandatorily classified as at FVTPL include investments in equity instruments which are not designated as at FVTOCI and debt instruments that do not meet the amortized cost criteria or the FVTOCI criteria.

Financial assets at FVTPL are subsequently measured at fair value, and any dividends, interest earned and remeasurement gains or losses on such financial assets are recognized in gains or losses. Fair value is determined in the manner described in Note 25.

ii. Financial assets at amortized cost

Financial assets that meet the following conditions are subsequently measured at amortized cost:

- i) The financial asset is held within a business model whose objective is to hold financial assets in order to collect contractual cash flows; and
- ii) The contractual terms of the financial asset give rise on specified dates to cash flows that are solely payments of principal and interest on the principal amount outstanding.

Subsequent to initial recognition, financial assets at amortized cost, including cash, notes and trade receivables, other receivables and refundable deposits at amortized cost, are measured at amortized cost, which equals the gross carrying amount determined using the effective interest method less any impairment loss. Exchange differences are recognized in profit or loss.

Interest income is calculated by applying the effective interest rate to the gross carrying amount of such a financial asset, except for:

- i) Purchased or originated credit-impaired financial assets, for which interest income is calculated by applying the credit-adjusted effective interest rate to the amortized cost of such financial assets; and
- ii) Financial assets that are not credit-impaired on purchase or origination but have subsequently become credit-impaired, for which interest income is calculated by applying the effective interest rate to the amortized cost of such financial assets in subsequent reporting periods.

A financial asset is credit impaired when one or more of the following events have occurred:

- i) Significant financial difficulty of the issuer or the borrower;
- ii) Breach of contract, such as a default;

- iii) It is becoming probable that the borrower will enter bankruptcy or undergo a financial reorganization; or
- iv) The disappearance of an active market for that financial asset because of financial difficulties.

Cash equivalents include time deposits with original maturities within 3 months from the date of acquisition, which are highly liquid, readily convertible to a known amount of cash and are subject to an insignificant risk of changes in value. These cash equivalents are held for the purpose of meeting short-term cash commitments.

iii. Investments in equity instruments at FVTOCI

On initial recognition, the Corporation may make an irrevocable election to designate investments in equity instruments as at FVTOCI. Designation as at FVTOCI is not permitted if the equity investment is held for trading or if it is contingent consideration recognized by an acquirer in a business combination.

Investments in equity instruments at FVTOCI are subsequently measured at fair value with gains and losses arising from changes in fair value recognized in other comprehensive income and accumulated in other equity. The cumulative gain or loss will not be reclassified to profit or loss on disposal of the equity investments; instead, it will be transferred to retained earnings.

Dividends on these investments in equity instruments are recognized in profit or loss when the Corporation's right to receive the dividends is established, unless the dividends clearly represent a recovery of part of the cost of the investment.

b) Impairment of financial assets

The Corporation recognizes a loss allowance for expected credit losses on financial assets at amortized cost (including trade receivables).

The Corporation always recognizes lifetime expected credit losses (ECLs) for trade receivables. For all other financial instruments, the Corporation recognizes lifetime ECLs when there has been a significant increase in credit risk since initial recognition. If, on the other hand, the credit risk on a financial instrument has not increased significantly since initial recognition, the Corporation measures the loss allowance for that financial instrument at an amount equal to 12-month ECLs.

Expected credit losses reflect the weighted average of credit losses with the respective risks of default occurring as the weights. Lifetime ECLs represent the expected credit losses that will result from all possible default events over the expected life of a financial instrument. In contrast, 12-month ECLs represent the portion of lifetime ECLs that is expected to result from default events on a financial instrument that are possible within 12 months after the reporting date.

For internal credit risk management purposes, the Corporation determines that the following situations indicate that a financial asset is in default (without taking into account any collateral held by the Corporation):

- i. Internal or external information show that the debtor is unlikely to pay its creditors.
- ii. When a financial asset is more than 360 days past due unless the Corporation has reasonable and corroborative information to support a more lagged default criterion.

The impairment loss of all financial assets is recognized in profit or loss by a reduction in their carrying amounts through a loss allowance account.

c) Derecognition of financial assets

The Corporation derecognizes a financial asset only when the contractual rights to the cash flows from the asset expire or when it transfers the financial asset and substantially all the risks and rewards of ownership of the asset to another party.

On derecognition of a financial asset at amortized cost in its entirety, the difference between the asset's carrying amount and the sum of the consideration received and receivable is recognized in profit or loss. However, on derecognition of an investment in an equity instrument at FVTOCI, the cumulative gain or loss which had been recognized in other comprehensive income is transferred directly to retained earnings, without recycling through profit or loss.

2) Equity instruments

Debt and equity instruments issued by the Corporation are classified as either financial liabilities or as equity in accordance with the substance of the contractual arrangements and the definitions of a financial liability and an equity instrument.

Equity instruments issued by the Corporation are recognized at the proceeds received, net of direct issue costs.

The repurchase of the Corporation's own equity instruments is recognized in and deducted directly from equity, and its carrying amounts are calculated based on weighted average by share types. No gain or loss is recognized in profit or loss on the purchase, sale, issuance or cancellation of the Corporation's own equity instruments.

- 3) Financial liabilities
  - a) Subsequent measurement

All financial liabilities are measured at amortized cost using the effective interest method.

b) Derecognition of financial liabilities

The difference between the carrying amount of a financial liability derecognized and the consideration paid, including any non-cash assets transferred or liabilities assumed, is recognized in profit or loss.

4) Derivative financial instruments

The Corporation enters into a variety of derivative financial instruments to manage its exposure to foreign exchange rate risks, including foreign exchange forward contracts.

Derivatives are initially recognized at fair value at the date on which the derivative contracts are entered into and are subsequently remeasured to their fair value at the end of each reporting period. The resulting gain or loss is recognized in profit or loss immediately. When the fair value of a derivative financial instrument is positive, the derivative is recognized as a financial asset; when the fair value of a derivative financial instrument is negative, the derivative is recognized as a financial liability.

#### n. Revenue recognition

The Corporation identifies contracts with customers, allocates the transaction price to the performance obligations and recognizes revenue when performance obligations are satisfied.

For contracts where the period between the date on which the Corporation transfers a promised good or service to a customer and the date on which the customer pays for that good or service is one year or less, the Corporation does not adjust the promised amount of consideration for the effects of a significant financing component.

Revenue from the sale of goods is recognized as revenue when the goods are delivered to the customer's specific location or when the goods are shipped, because it is the time when the customer has full discretion over the manner of distribution and bears the risks. Trade receivables are recognized concurrently. The transaction price received is recognized as a contract liability until the goods have been delivered to the customer.

The Corporation does not recognize revenue on materials delivered to subcontractors because this delivery does not involve a transfer of control.

#### o. Leases

At the inception of a contract, the Corporation assesses whether the contract is, or contains, a lease.

1) The Corporation as lessor

Leases are classified as finance leases whenever the terms of a lease transfer substantially all the risks and rewards of ownership to the lessee. All other leases are classified as operating leases.

Lease payments (less any lease incentives payable) from operating leases are recognized as income on a straight-line basis over the terms of the relevant leases. Initial direct costs incurred in obtaining operating leases are added to the carrying amounts of the underlying assets and recognized as expenses on a straight-line basis over the lease terms.

2) The Corporation as lessee

The Corporation recognizes right-of-use assets and lease liabilities for all leases at the commencement date of a lease, except for short-term leases and low-value asset leases accounted for applying a recognition exemption where lease payments are recognized as expenses on a straight-line basis over the lease terms.

Right-of-use assets are initially measured at cost, which comprises the initial measurement of lease liabilities adjusted for lease payments made at or before the commencement date, plus any initial direct costs incurred and an estimate of costs needed to restore the underlying assets, and less any lease incentives received. Right-of-use assets are subsequently measured at cost less accumulated depreciation and impairment losses and adjusted for any remeasurement of the lease liabilities. Right-of-use assets are presented on a separate line in the parent company only balance sheets.

Right-of-use assets are depreciated using the straight-line method from the commencement dates to the earlier of the end of the useful lives of the right-of-use assets or the end of the lease terms.

Lease liabilities are initially measured at the present value of the lease payments, which comprise fixed payments. The lease payments are discounted using the interest rate implicit in a lease, if that rate can be readily determined. If that rate cannot be readily determined, the Corporation uses the lessee's incremental borrowing rate.

Subsequently, lease liabilities are measured at amortized cost using the effective interest method, with interest expense recognized over the lease terms. When there is a change in future lease payments resulting from a change in a lease term the Corporation remeasures the lease liabilities with a corresponding adjustment to the right-of-use-assets. However, if the carrying amount of the right-of-use assets is reduced to zero, any remaining amount of the remeasurement is recognized in profit or loss. Lease liabilities are presented on a separate line in the parent company only balance sheets.

- p. Employee benefits
  - 1) Short-term employee benefits

Liabilities recognized in respect of short-term employee benefits are measured at the undiscounted amount of the benefits expected to be paid in exchange for the related services.

2) Retirement benefits

Payments to defined contribution retirement benefit plans are recognized as expenses when employees have rendered services entitling them to the contributions.

Defined benefit costs (including service costs, net interest and remeasurement) under the defined retirement benefit plans are determined using the projected unit credit method. Service costs and net interest on the net defined benefit liabilities are recognized as employee benefits expenses in the period in which they occur. Remeasurement, comprising actuarial gains and losses and the return on plan assets (excluding interest), is recognized in other comprehensive income in the period in which it occurs. Remeasurement recognized in other comprehensive income is reflected immediately in retained earnings and will not be reclassified to profit or loss. Net defined benefit liabilities represent the actual deficit in the Corporation's defined benefit plans.

q. Taxation

Income tax expense represents the sum of the tax currently payable and deferred tax.

1) Current tax

Income tax payable (refundable) is based on taxable profit (loss) for the year determined according to the applicable tax laws of each tax jurisdiction.

According to the Income Tax Act in the ROC, an additional tax on unappropriated earnings is provided for in the year the shareholders approve to retain earnings.

Adjustments of prior years' tax liabilities are added to or deducted from the current year's tax provision.

2) Deferred tax

Deferred tax is calculated on temporary differences between the carrying amounts of assets and liabilities and the corresponding tax bases used in the computation of taxable profit.

Deferred tax liabilities are generally recognized for all taxable temporary differences. Deferred tax assets are generally recognized for all deductible temporary differences and research and development expenditures to the extent that it is probable that taxable profits will be available against which those deductible temporary differences can be utilized.

Deferred tax liabilities are recognized for taxable temporary differences associated with investments in subsidiaries and associates, except where the Corporation is able to control the reversal of the temporary difference and it is probable that the temporary difference will not reverse in the foreseeable future. Deferred tax assets arising from deductible temporary differences associated with such investments are only recognized to the extent that it is probable that there will be sufficient taxable profits against which to utilize the benefits of the temporary differences and that they are expected to reverse in the foreseeable future.

The carrying amount of deferred tax assets is reviewed at the end of each reporting period and reduced to the extent that it is no longer probable that sufficient taxable profits will be available to allow all or part of the assets to be recovered. A previously unrecognized deferred tax asset is also reviewed at the end of each reporting period and recognized to the extent that it has become probable that future taxable profit will allow the deferred tax asset to be recovered.

Deferred tax liabilities and assets are measured at the tax rates that are expected to apply in the period in which liabilities are settled or assets are realized, based on tax rates and tax laws that have been enacted or substantively enacted by the end of the reporting period. The measurement of deferred tax liabilities and assets reflects the tax consequences that would follow from the manner in which the Corporation expects, at the end of the reporting period, to recover or settle the carrying amount of its assets and liabilities.

3) Current and deferred tax for the year

Current and deferred tax are recognized in profit or loss, except when they relate to items that are recognized in other comprehensive income or directly in equity, in which case, the current and deferred tax are also recognized in other comprehensive income or directly in equity, respectively.

# 5. CRITICAL ACCOUNTING JUDGMENTS AND KEY SOURCES OF ESTIMATION UNCERTAINTY

In the application of the Corporation's accounting policies, management is required to make judgments, estimations, and assumptions on the carrying amounts of assets and liabilities that are not readily apparent from other sources. The estimates and associated assumptions are based on historical experience and other factors that are considered relevant. Actual results may differ from these estimates.

The Corporation considers the possible impact of the recent development of the COVID-19 and its economic environment implications when making its critical accounting estimates on cash flows, growth rates, discount rates, profitability, etc. The estimates and underlying assumptions are reviewed on an ongoing basis. Revisions to accounting estimates are recognized in the period in which the estimates are revised if the revisions affect only that period or in the period of the revisions and future periods if the revisions affect both current and future periods.

#### 6. CASH

	December 31			
	2022	2021		
Cash on hand Checking accounts and demand deposits	\$    280 <u>    3,806,349</u>	\$    226 		
	<u>\$ 3,806,629</u>	<u>\$ 1,502,477</u>		

#### 7. FINANCIAL INSTRUMENTS AT FAIR VALUE THROUGH PROFIT OR LOSS

	December 31			
	2022	2021		
Financial assets				
Non-derivative financial assets				
Mutual funds	\$ 461,590	\$ 600,202		
Domestic listed shares	41,115	44,436		
Financial assets at FVTPL - current	<u>\$ 502,705</u>	<u>\$ 644,638</u>		

#### 8. TRADE RECEIVABLES

	December 31		
	2022	2021	
Trade receivables Less: Allowance for impairment loss	\$ 4,951,882 (4,687)	\$ 1,763,389 (2,158)	
	<u>\$ 4,947,195</u>	<u>\$ 1,761,231</u>	

In principle, the payment term granted to customers is 90 days from the invoice date and D/A or O/A of 60 to 180 days. The Corporation adopted a policy of only dealing with creditworthy counterparties and obtaining sufficient collateral, where appropriate, as a means of mitigating the risk of financial loss from defaults. The Corporation uses other publicly available financial information or its own trading records to rate its major customers. The Corporation's exposure and the credit ratings of its counterparties are continuously monitored.

In order to minimize credit risk, the management of the Corporation has delegated a team responsible for determining credit limits, credit approvals and other monitoring procedures to ensure that follow-up action is taken to recover overdue debts. In addition, the Corporation reviews the recoverable amount of each individual trade debt at the end of the reporting period to ensure that adequate allowance is made for possible irrecoverable amounts. In this regard, the management believes the Corporation's credit risk was significantly reduced.

The Corporation measures the loss allowance for trade receivables at an amount equal to lifetime ECLs. The expected credit losses on trade receivables are estimated using a provision matrix prepared by reference to the past default experience of the customer, the customer's current financial position, economic condition of the industry in which the customer operates, as well as the GDP forecasts and industry outlook. The Corporation determines the expected credit loss rate by reference to the past due days of trade receivables.

The Corporation writes off a trade receivable when there is information indicating that the debtor is in severe financial difficulty and there is no realistic prospect of recovery. For trade receivables that have been written off, the Corporation continues to engage in enforcement activity to attempt to recover the receivables due. Where recoveries are made, these are recognized in profit or loss.

The following table details the loss allowance of trade receivables of the Corporation:

#### December 31, 2022

Not Past D		Past Due Within 3 Months	Total	
Expected credit loss rate	0%-0.5%	3%		
Gross carrying amount Loss allowance (Lifetime ECLs)	\$ 4,852,766 (3,433)	\$ 99,116 (1,254)	\$ 4,951,882 (4,687)	
Amortized cost	<u>\$ 4,849,333</u>	<u>\$ 97,862</u>	<u>\$ 4,947,195</u>	
December 31, 2021				

	Past Due Within 3 Not Past Due Months		Total	
Expected credit loss rate	0%-0.5%	3%		
Gross carrying amount Loss allowance (Lifetime ECLs)	\$ 1,708,157 (991)	\$ 55,232 (1,167)	\$ 1,763,389 (2,158)	
Amortized cost	<u>\$ 1,707,166</u>	<u>\$ 54,065</u>	<u>\$ 1,761,231</u>	

The movements of the loss allowance of trade receivables were as follows:

	For the Year Ended December 31			
	2022		2021	
Balance at January 1 Net remeasurement of loss allowance	\$	2,158 2,529	\$	1,745 413
Balance at December 31	<u>\$</u>	4,687	<u>\$</u>	2,158

#### 9. INVENTORIES

	December 31		
	2022	2021	
Finished goods	\$ 854,905	\$ 1,091,128	
Work in progress	171,889	197,329	
Raw materials	4,446,414	3,859,900	
Inventory in transit	97,738	62,910	
	<u>\$ 5,570,946</u>	<u>\$ 5,211,267</u>	

The cost of inventories recognized as cost of goods sold for the years ended December 31, 2022 and 2021 was \$27,496,751 thousand and \$21,324,979 thousand, respectively. The cost of goods sold for the years ended December 31, 2022 and 2021 included inventory write-downs of \$51,199 thousand and \$53,093 thousand, respectively.

#### 10. FINANCIAL ASSETS AT FAIR VALUE THROUGH OTHER COMPREHENSIVE INCOME

	December 31			
	2022	2021		
Financial assets - non-current				
Overseas unlisted shares Domestic unlisted shares	\$ 89,220 3,400	\$ 89,220 3,400		
	<u>\$ 92,620</u>	<u>\$ 92,620</u>		

These investments in equity instruments are not held for trading. Instead, they are held for medium to longterm strategic purposes. Accordingly, the management elected to designate these investments in equity instruments as at FVTOCI as they believe that recognizing short-term fluctuations in these investments' fair value in profit or loss would not be consistent with the Corporation's strategy of holding these investments for long-term purposes.

#### 11. INVESTMENTS ACCOUNTED FOR USING THE EQUITY METHOD

	December 31		
	2022	2021	
Investments in subsidiaries Investments in associates	\$ 3,473,489 <u>18,919,858</u>	\$ 3,587,008 <u>17,373,022</u>	
	<u>\$22,393,347</u>	<u>\$20,960,030</u>	
a. Investments in subsidiaries			
	Decem		
	2022	2021	
Unlisted shares			
Merida International (B.V.I) Ltd. ("Merida B.V.I.") Merida & Centurion Germany GmbH ("Merida & Centurion") Merida Norge A.S. ("Merida Norge") Merida Polska Sp.z.o.o ("Merida Polska") Merida Japan Co., Ltd ("Merida Japan") Merida Bicycles Ltd. ("Merida U.K.")	\$ 2,605,289 555,381 86,048 65,200 52,812 108,759	\$ 2,636,279 543,537 124,983 86,894 59,761 135,554	
	<u>\$ 3,473,489</u>	<u>\$ 3,587,008</u>	
<u>Credit Balance of Investments Accounted for Using the Equity</u> <u>Method</u>			
Merida Benelux B.V. ("Merida Benelux")	<u>\$ 54,055</u>	<u>\$ 41,053</u>	

The proportion of ownership and voting rights of investments in subsidiaries for the Corporation was as follows:

	December 31	
	2022	2021
Merida B.V.I.	100%	100%
Merida & Centurion	51%	51%
Merida Norge	75%	75%
Merida Polska	74%	74%
Merida Japan	90%	90%
Merida U.K.	81%	81%
Merida Benelux	60%	60%

Refer to Table 7 "Information on Investees" following the Notes to Financial Statements for the nature of activities, principal places of business and countries of incorporation of the Corporation's subsidiaries.

#### b. Investments in associates

	December 31	
	2022	2021
Unlisted shares		
Specialized Bicycle Components Holding Company, Inc.		
("SBC") (Formerly: Specialized Bicycle Components, Inc.)	\$18,650,181	\$17,065,507
SAIL & SURF Produktion-und Handelsgesellschaft m.b.H.		
("SAIL & SURF")	121,710	122,672
Merida Bikes SWE, S.A ("Merida Bikes SWE")	34,356	77,185
Merida Czech s.r.o ("Merida Czech")	56,395	52,107
Merida Slovakia s.r.o ("Merida Slovakia")	26,453	26,362
Merida Korea Inc. ("Merida Korea")	7,000	12,881
WideDoctor (International) Enterprise Co., Ltd. ("WideDoctor")	1,866	3,078
Merida Italy S.r.a ("Merida Italy")	21,897	13,230
	<u>\$18,919,858</u>	<u>\$17,373,022</u>

The Corporation's proportion of ownership and voting rights of investments in associates was as follows:

	December 31	
	2022	2021
SBC	35%	35%
SAIL & SURF	40%	40%
Merida Bikes SWE	36%	36%
Merida Czech	45%	45%
Merida Slovakia	30%	30%
Merida Korea	40%	40%
WideDoctor	26%	26%
Merida Italy	27%	27%

Refer to Table 7 "Information on Investees" following the Notes to Financial Statements for the nature of activities, principal place of business and country of incorporation of the Corporation's associates.

The aggregate financial information of associates is as follows:

	For the Year Ended December 31		
	2022		
The Corporation's share of: Profit for the year Other comprehensive loss for the year	\$ 623,962 (248,220)	\$ 4,393,265 (207,761)	
Total comprehensive income for the year	<u>\$ 375,742</u>	<u>\$ 4,185,504</u>	

## 12. PROPERTY, PLANT AND EQUIPMENT

	For the Year Ended December 31, 2022					
	Land	Buildings	Machinery and Equipment	Transportation Equipment	Miscellaneous Equipment	Total
Cost						
Balance at January 1 Additions Disposals Reclassifications Balance at December 31	\$ 475,240 	\$ 651,189 - - - \$ 651,189	\$ 287,941 1,395 (22,304) <u>17,035</u> \$ 284,067	\$ 1,575 - - - \$ 1,575	\$ 59,306 45,043 (14,892) <u>13,466</u> \$ 102,923	\$1,475,251 46,438 (37,196) <u>33,953</u> <u>\$1,518,446</u>
Accumulated depreciation						
Balance at January 1 Additions Disposals Reclassifications	\$ - - - -	\$ 332,777 16,118 -	\$ 146,830 36,186 (22,304)	\$ 817 315	\$ 23,403 33,757 (14,892)	\$ 503,827 86,376 (37,196)
Balance at December 31	<u>\$                                    </u>	<u>\$ 348,895</u>	<u>\$ 160,712</u>	<u>\$ 1,132</u>	<u>\$ 42,268</u>	<u>\$ 553,007</u>
Carrying amount at December 31	<u>\$ 478,692</u>	<u>\$ 302,294</u>	<u>\$ 123,355</u>	<u>\$ 443</u>	<u>\$ 60,655</u>	<u>\$ 965,439</u>

-	For the Year Ended December 31, 2021					
	Land	Buildings	Machinery and Equipment	Transportation Equipment	Miscellaneous Equipment	Total
Cost						
Balance at January 1 Additions Disposals Reclassifications	\$ 475,240 - -	\$ 651,189 - - -	\$ 284,278 2,235 (926) 2,354	\$ 1,575 - -	\$ 37,802 22,784 (8,238) 6,958	\$1,450,084 25,019 (9,164) <u>9,312</u>
Balance at December 31	<u>\$ 475,240</u>	<u>\$ 651,189</u>	<u>\$ 287,941</u>	<u>\$ 1,575</u>	<u>\$ 59,306</u>	<u>\$1,475,251</u>
Accumulated depreciation						
Balance at January 1 Additions Disposals	\$ - - 	\$ 316,659 16,118	\$ 112,259 35,434 (863)	\$ 502 315	\$ 16,788 14,787 (8,172)	\$ 446,208 66,654 (9,035)
Balance at December 31	<u>\$</u>	<u>\$ 332,777</u>	<u>\$ 146,830</u>	<u>\$ 817</u>	<u>\$ 23,403</u>	<u>\$ 503,827</u>
Carrying amount at December 31	<u>\$ 475,240</u>	<u>\$ 318,412</u>	<u>\$ 141,111</u>	<u>\$ 758</u>	<u>\$ 35,903</u>	<u>\$ 971,424</u>

The above items of property, plant and equipment are depreciated on a straight-line basis over their estimated useful lives as follows:

Buildings	
Main buildings	25-60 years
Ancillary work	4-55 years
Machinery and equipment	8-15 years
Transportation equipment	5 years
Miscellaneous equipment	3-15 years

#### **13. LEASE ARRANGEMENTS**

a. Right-of-use assets

	December 31			
		2022	2	2021
Carrying amounts				
Land Buildings Transportation equipment	\$	1,979 32,837 4,714	\$	186 448 1,825
	\$	39,530	\$	2,459
		he Year End 2022		ember 31 2021
Additions to right-of-use assets	<u>\$</u>	56,756	<u>\$</u>	2,506
Depreciation charge for right-of-use assets Land Buildings Transportation equipment	\$	1,016 16,463 <u>1,802</u>	\$	1,016 319 2,241
	<u>\$</u>	19,281	<u>\$</u>	3,576

Except for the aforementioned additions and recognized depreciation, the Group did not have significant sublease or impairment of right-of-use assets for the years ended December 31, 2022 and 2021.

#### b. Lease liabilities

	December 31		
	2022	2021	
Carrying amounts			
Current Non-current	<u>\$ 19,867</u> <u>\$ 20,300</u>	<u>\$ 1,370</u> <u>\$ 1,029</u>	

Range of discount rate for lease liabilities was as follows:

	December 31		
	2022	2021	
Land	1.15%	1.15%	
Buildings	1.15%	1.15%	
Transportation equipment	1.04%	1.04%	

#### c. Material lease activities and terms

The Corporation leases certain land, buildings and transportation equipment for product manufacturing and operational uses with lease terms of 2 to 6 years. According to the lease contract, the Corporation does not have bargain purchase options to acquire the land, buildings and transportation equipment at the end of the lease terms.

#### d. Other lease information

	For the Year Ended December 31		
	2022	2021	
Expenses relating to short-term leases	<u>\$                                    </u>	<u>\$ 3,179</u>	
Expenses relating to low-value asset leases	<u>\$ 154</u>	<u>\$ 173</u>	
Total cash outflow for leases	<u>\$ (21,842</u>	) <u>\$ (6,896</u> )	

The Corporation leases certain office equipment and miscellaneous equipment which qualify as shortterm leases and low-value asset leases. The Corporation has elected to apply the recognition exemption and thus, did not recognize right-of-use assets and lease liabilities for these leases.

#### **14. INVESTMENT PROPERTIES**

	December 31			
	20	22		2021
Land	\$	-	\$	20,309
Buildings		-		23,977
Parking garages		-		6,953
Air-conditioning units		_		3,553
		-		54,792
Less: Accumulated depreciation		-		(20,053)
	<u>\$</u>		<u>\$</u>	34,739

The investment properties are depreciated using the straight-line method over their estimated useful lives as follows:

Buildings	55 years
Parking garages	49 years

In June 2022, the Group sold investment properties initially measured at cost to non-related parties. The carrying amount was \$34,425 thousand and the gain on disposal was \$18,546 thousand at the time of sale.

The fair value of investment properties for the years ended December 31, 2021 was \$57,892 thousand. The valuation was arrived at by reference to market evidence of transaction prices for similar properties.

#### **15. INTANGIBLE ASSETS**

	For the Year Ended December 31		
	2022	2021	
Cost			
Balance at January 1 Additions	\$ 16,997 <u>41,416</u>	\$ 14,147 	
Balance at December 31	<u>\$ 58,413</u>	<u>\$ 16,997</u>	
Accumulated amortization			
Balance at January 1 Amortization expenses Balance at December 31	\$ 3,795 <u>13,123</u> <u>\$ 16,918</u>	\$ 757 <u>3,038</u> <u>\$ 3,795</u>	
Carrying amount at January 1	<u>\$ 13,202</u>	<u>\$ 13,390</u>	
Carrying amount at December 31	<u>\$ 41,495</u>	<u>\$ 13,202</u>	

Other intangible assets are amortized on a straight-line basis over their estimated useful lives as follows:

Computer software 3-5 years

#### 16. SHORT-TERM BANK BORROWINGS

	December 31		
	2022	2021	
Unsecured borrowings Letters of credit - due after 180 days of acceptance	\$ 3,900,000 546,638	\$ 2,100,000 <u>65,706</u>	
	<u>\$ 4,446,638</u>	<u>\$ 2,165,706</u>	
Rate of interest per annum (%)			
Unsecured borrowings	1.30-1.60	0.612-0.88	
Letters of credit	No higher than	No higher than	
	5.82	0.66	

#### **17. OTHER PAYABLES**

	December 31		
	2022	2021	
Payables for compensation of employees	\$ 282,009	\$ 386,700	
Payables for salaries and bonuses	126,195	116,935	
Payables for remuneration of directors	122,204	167,570	
Others	596,605	124,915	
	<u>\$ 1,127,013</u>	<u>\$ 796,120</u>	

#### **18. RETIREMENT BENEFIT PLANS**

a. Defined contribution plans

The Corporation adopted a pension plan under the Labor Pension Act (LPA), which is a state-managed defined contribution plan. Under the LPA, an entity makes monthly contributions to employees' individual pension accounts at 6% of monthly salaries and wages.

b. Defined benefit plans

The defined benefit plans adopted by the Corporation in accordance with the Labor Standards Act. The Act is operated by the government of the ROC. Pension benefits are calculated on the basis of the length of service and average monthly salaries of the 6 months before retirement. The Corporation contributes amounts equal to 6% of total monthly salaries and wages to a pension fund administered by the pension fund monitoring committee. Pension contributions are deposited in the Bank of Taiwan in the committee's name. Before the end of each year, the Corporation assesses the balance in the pension fund. If the amount of the balance in the pension fund is inadequate to pay retirement benefits for employees who conform to retirement requirements in the next year, the Corporation is required to fund the difference in one appropriation that should be made before the end of March of the next year. The pension fund is managed by the Bureau of Labor Funds, Ministry of Labor (the "Bureau"); the Corporation has no right to influence the investment policy and strategy. According to the regulations for employees' retirement policy, the Corporation reserves 4% of monthly salaries and wages of appointed managers as an employee retirement reserve (recognized as net defined benefit liabilities).

The amounts included in the balance sheets in respect of the Corporation's defined benefit plan were as follows:

	December 31		
	2022	2021	
Present value of defined benefit obligation Fair value of plan assets	\$ 641,521 (537,584)	\$ 697,718 (537,081)	
Net defined benefit liabilities	<u>\$ 103,937</u>	<u>\$ 160,637</u>	

Movements in net defined benefit liabilities were as follows:

	Present Value of the Defined Benefit Obligation	Fair Value of the Plan Assets	Net Defined Benefit Liabilities
Balance at January 1, 2022	\$ 697,718	\$ (537,081)	<u>\$ 160,637</u>
Service cost			
Current service cost	5,939	-	5,939
Net interest expense (income)	5,322	(4,068)	1,254
Recognized in profit or loss	11,261	(4,068)	7,193
Remeasurement			
Return on plan assets (excluding amounts			
included in net interest)	-	(43,367)	(43,367)
Actuarial (gain) loss			
Changes in financial assumptions	(27,044)	-	(27,044)
Experience adjustments	14,425		14,425
Recognized in other comprehensive income	(12,619)	(43,367)	(55,986)
			(Continued)

	Present Value of the Defined Benefit Obligation	Fair Value of the Plan Assets	Net Defined Benefit Liabilities
Contributions from the employer Benefits paid	\$ - (54,839)	\$ (7,907) 54,839	\$ (7,907) 
Balance at December 31, 2022	<u>\$ 641,521</u>	<u>\$ (537,584</u> )	<u>\$ 103,937</u>
Balance at January 1, 2021 Service cost	<u>\$ 676,381</u>	<u>\$ (567,990</u> )	<u>\$ 108,391</u>
Current service cost	6,883	-	6,883
Net interest expense (income)	2,616	(2,201)	415
Recognized in profit or loss	9,499	(2,201)	7,298
Remeasurement			
Return on plan assets (excluding amounts included in net interest) Actuarial (gain) loss	-	(7,877)	(7,877)
Changes in demographic assumptions	11,931	-	11,931
Changes in financial assumptions	(20,773)	-	(20,773)
Experience adjustments	73,066	-	73,066
Recognized in other comprehensive income	64,224	(7,877)	56,347
Contributions from the employer	-	(8,498)	(8,498)
Benefits paid	(52,386)	49,485	(2,901)
Balance at December 31, 2021	<u>\$ 697,718</u>	<u>\$ (537,081</u> )	<u>\$ 160,637</u> (Concluded)

Through the defined benefit plan under the Labor Standards Act, the Corporation is exposed to the following risks:

- 1) Investment risk: The plan assets are invested in domestic and foreign equity and debt securities, bank deposits, etc. The investment is conducted at the discretion of the Bureau or under the mandated management. However, in accordance with relevant regulations, the return generated by plan assets should not be below the interest rate for a 2-year time deposit with local banks.
- 2) Interest risk: A decrease in the government and corporate bond interest rate will increase the present value of the defined benefit obligation; however, this will be partially offset by an increase in the return on the plans' debt investments.
- 3) Salary risk: The present value of the defined benefit obligation is calculated by reference to the future salaries of plan participants. As such, an increase in the salary of the plan participants will increase the present value of the defined benefit obligation.

The actuarial valuations of the present value of the defined benefit obligation were carried out by qualified actuaries. The significant assumptions used for the purposes of the actuarial valuations were as follows:

	December 31		
	2022	2021	
Discount rate Expected rate of salary increase	1.40% 2.25%	0.80% 2.25%	

If possible reasonable changes in each of the significant actuarial assumptions occur and all other assumptions remain constant, the present value of the defined benefit obligation will increase (decrease) as follows:

	December 31		
	2022	2021	
Discount rate			
0.50% increase	<u>\$ (21,154)</u>	<u>\$ (24,580)</u>	
0.50% decrease	\$ 22,405	\$ 26,129	
Expected rate of salary increase			
0.50% increase	<u>\$ 22,112</u>	<u>\$ 25,629</u>	
0.50% decrease	<u>\$ (21,091</u> )	\$ (24,366)	

The sensitivity analysis presented above may not be representative of the actual changes in the present value of the defined benefit obligation as it is unlikely that changes in assumptions would occur in isolation of one another as some of the assumptions may be correlated.

	December 31		
	2022 2021		
Expected contributions to the plans for the next year	<u>\$ 7,888</u>	<u>\$ 7,652</u>	
Average duration of the defined benefit obligation	6.9 years	7.4 years	

#### **19. EQUITY**

#### a. Ordinary shares

	December 31		
	2022	2021	
Number of shares authorized (in thousands)	<u>350,000</u>	<u>350,000</u>	
Shares authorized	\$ 3,500,000	\$ 3,500,000	
Number of shares issued and fully paid (in thousands)	<u>298,984</u>	<u>298,984</u>	
Shares issued	<u>\$ 2,989,838</u>	<u>\$ 2,989,838</u>	

Fully paid common shares, which have a par value of \$10, carry one vote per share and carry a right to dividends.

#### b. Capital surplus

The capital surplus arising from shares issued in excess of par (including common shares issued in excess of par, conversion of bonds, treasury share transactions and the difference between the consideration received or paid and the carrying amount of the subsidiaries' net assets during actual disposal or acquisition) and donations may be used to offset a deficit; in addition, when the Corporation has no deficit, such capital surplus may be distributed as cash dividends or transferred to share capital (limited to a certain percentage of the Corporation's capital surplus and once a year).

Capital surplus arising from investments accounted for using the equity method, employee share options and share warrants may not be used for any purpose.

#### c. Retained earnings and dividends policy

Under the dividends policy as set forth in the amended Articles, where the Corporation made a profit in a fiscal year, the profit shall be first utilized for paying taxes, offsetting losses of previous years, setting aside as a legal reserve 10% of the remaining profit, setting aside or reversing a special reserve in accordance with the laws and regulations, and then any remaining profit together with any undistributed retained earnings shall be used by the Corporation's board of directors as the basis for proposing a distribution plan, which should be resolved in the shareholders' meeting for the distribution of dividends and bonuses to shareholders. For the policies on the distribution of employees' compensation and remuneration of directors.

According to the dividends policy of the Corporation, the total dividends distributed shall be 10% to 80% of the distributable retained earnings of the current year. In addition, cash dividends distributed should be at least 10% of the total dividends distributed.

The legal reserve may be used to offset deficits. If the Corporation has no deficit and the legal reserve has exceeded 25% of the Corporation's paid-in capital, the excess may be transferred to capital or distributed in cash.

The appropriations of earnings and earnings per share approved in the shareholders' meetings in June 2022 and August 2021, respectively, were as follows:

	Appropriation of Earnings For the Year Ended December 31		For the Y	er Share (NT\$) Zear Ended nber 31
	2021	2020	2021	2020
Legal reserve Special reserve Cash dividends	\$ 460,442 790,424 2,391,870	\$ 402,250 511,314 2,092,887	\$ 8.0	\$ 7.0

The appropriation of earnings for 2022, which was proposed by the Corporation's board of directors on March 30, 2023, was as follows:

	Appropriation of Earnings	ends Per e (NT\$)
Legal reserve	\$ 342,171	
Reversal of special reserve	(1,798,592)	
Cash dividends	2,092,887	\$ 7

The appropriation of earnings for 2022 will be resolved by the shareholders in their meeting to be held on June 28, 2023.

#### **20. REVENUE**

	For the Year Ended December 31		
	2022	2021	
Revenue from contracts with customers Revenue from sale of goods	<u>\$ 31,977,115</u>	<u>\$23,434,868</u>	

#### a. Contract balances

	December 31,	December 31,	January 1,	
	2022	2021	2021	
Notes and trade receivables	<u>\$ 4,947,354</u>	<u>\$ 1,777,927</u>	<u>\$ 1,834,692</u>	
Contract liabilities - current	<u>\$ 2,058,954</u>	<u>\$ 2,413,939</u>	<u>\$ 160,028</u>	

#### b. Disaggregation of revenue

Refer to Statement 9 in the Statements of Major Accounting Items for information about the disaggregation of revenue.

#### 21. NET PROFIT FROM CONTINUING OPERATIONS

a. Employee benefits expense, depreciation and amortization expenses

	Operating Costs	Operating Expenses	Non-Operating Expenses	Total
For the Year Ended December 31, 2022				
Short-term employee benefits				
Salary expenses	\$ 929,003	\$ 232,713	\$ 18,351	\$ 1,180,067
Labor and health insurance costs	70,495	13,675	2,479	86,649
Post-employment benefits				
Defined contribution plan	19,109	2,491	912	22,512
Defined benefit plans	5,403	1,701	89	7,193
Remuneration of directors	-	127,224	-	127,224
Other employee benefits	45,105	3,543	376	49,024
Depreciation expenses	89,022	16,635	314	105,971
Amortization expenses	-	13,123	-	13,123
For the Year Ended December 31, 2021				
Short-term employee benefits				
Salary expenses	852,357	334,737	16,344	1,203,438
Labor and health insurance costs	65,825	12,948	2,343	81,116
Post-employment benefits				
Defined contribution plan	17,790	2,445	749	20,984
Defined benefit plans	5,392	1,729	177	7,298
Remuneration of directors	-	172,665	-	172,665
Other employee benefits	32,112	2,518	253	34,883
Depreciation expenses	56,352	13,878	582	70,812
Amortization expenses	-	3,038	-	3,038

- 1) As of December 31, 2022 and 2021, the Corporation had 1,299 and 1,254 employees, respectively. Among them, the number of directors not concurrently serving as employees are both 7; the basis of calculation is the same as employee benefits expenses.
- 2) The average employee benefits expense was NT\$1,041 thousand and NT\$1,081 thousand for the years ended December 31, 2022 and 2021, respectively.
- 3) The average employee salary expense was NT\$913 thousand and NT\$965 thousand for the years ended December 31, 2022 and 2021, respectively.
- 4) Average employee salary expenses decreased by 5.39%.

- 5) The Corporation does not have supervisors.
- 6) The Corporation's salary and compensation policy is as follows:
  - a) The salary and compensation of employees shall be decided in accordance with the Corporation's remuneration management policy and related regulations, with reference to industry practices. It shall be approved by the remuneration committee to ensure the competitiveness of remuneration for the purpose of motivation and retention of talent.
  - b) The remuneration of directors shall be decided in accordance with the Corporation's Articles of Incorporation and shall be approved by the remuneration committee.
- b. Employees' compensation and remuneration of directors

According to the Corporation's Articles of Incorporation, the Corporation accrued employees' compensation and remuneration of directors at rates of no less than 5% and no higher than 5%, respectively, of net profit before income tax, employees' compensation, and remuneration of directors. The employees' compensation and remuneration of directors for the years ended December 31, 2022 and 2021, which were approved by the Corporation's board of directors on March 30, 2023 and March 23, 2022, respectively, are as follows:

	For the Year Ended December 31					
	2022			2021		
Cash	Accrual Rate	te Amount		Accrual Rate	Amount	
Employees' compensation	6%	\$	282,009	6%	\$	386,700
Remuneration of directors	2.6%		122,204	2.6%		167,570

If there is a change in the amounts after the annual financial statements are authorized for issue, the differences are recorded as a change in the accounting estimate.

There is no difference between the actual amounts of employees' compensation and remuneration of directors paid and the amounts recognized in the financial statements for the years ended December 31, 2021 and 2020.

Information on the employees' compensation and remuneration of directors resolved by the Corporation's board of directors is available at the Market Observation Post System website of the TWSE.

#### 22. TAXES

a. Major components of tax expense recognized in profit or loss

	For the Year Ended December 31				
	2022		2021		
Current tax In respect of the current year Income tax on unappropriated earnings	\$	950,838 48,084	\$	303,073 50,828	
Adjustments for prior years		- - 998,922		<u>11,458</u> <u>365,359</u>	
Deferred tax In respect of the current year		(92,050)		875,869	
Income tax expense recognized in profit or loss	<u>\$</u>	906,872	<u>\$</u>	<u>1,241,228</u>	

A reconciliation of accounting profit and income tax expense is as follows:

	For the Year Ended December 31		
	2022	2021	
Income tax expense calculated at the statutory rate Nondeductible expenses in determining taxable income Tax-exempt income Income tax on unappropriated earnings Adjustments for prior years' tax	\$ 859,187 18 (417) 48,084 	$ \begin{array}{c} 1,178,146\\ 40\\ 756\\ 50,828\\ \underline{11,458} \end{array} $	
Income tax expense recognized in profit or loss	<u>\$ 906,872</u>	<u>\$ 1,241,228</u>	
Current tax liabilities			
	December 31		
	2022	2021	
Current tax liabilities Income tax payable	<u>\$ 928,910</u>	<u>\$ 328,947</u>	

## c. Changes in deferred tax assets and liabilities

b.

	For the Year Ended December 31, 2022							
						ognized in Other		
		Opening Balance		ognized in fit or Loss		prehensive ncome	Clo	sing Balance
Deferred tax assets								
Temporary differences								
Unrealized intercompany profit	\$	78,533	\$	181,422	\$	-	\$	259,955
Defined benefit obligations Unrealized impairment loss on assets		29,022 12,498		(260)		(11,197)		17,565 12,498
Unrealized loss on inventories		14,779		10,239		-		25,018
Unrealized foreign currency								
exchange losses				7,021				7,021
	\$	134,832	<u>\$</u>	198,422	<u>\$</u>	(11,197)	<u>\$</u>	322,057
Deferred tax liabilities								
Temporary differences								
Investments accounted for using the								
equity method Reserve for land revaluation	\$	4,244,025	\$	108,193	\$	-	\$	4,352,218
increment tax		100,934		-		-		100,934
Unrealized foreign currency		100,701						100,701
exchange gains		1,821		(1,821)				-
	<u>\$</u>	4,346,780	<u>\$</u>	106,372	<u>\$</u>		<u>\$</u>	4,453,152

	For the Year Ended December 31, 2021				
	Opening Balance	Recognized in Profit or Loss	Recognized in Other Comprehensive Income	Closing Balance	
Deferred tax assets					
Temporary differences Unrealized intercompany profit Defined benefit obligations Unrealized impairment loss on assets Unrealized loss on inventories	\$ 41,288 18,122 12,498 4,160 \$ 76,068	\$ 37,245 (369) <u>10,619</u> <u>\$ 47,495</u>	\$ 	\$ 78,533 29,022 12,498 <u>14,779</u> <u>\$ 134,832</u>	
Deferred tax liabilities					
Temporary differences Investments accounted for using the equity method Reserve for land revaluation increment tax Unrealized foreign currency exchange gains	\$ 3,318,173 100,934 <u>4,309</u>	\$ 925,852 (2,488)	\$	\$ 4,244,025 100,934 <u>1,821</u>	
	<u>\$ 3,423,416</u>	<u>\$ 923,364</u>	<u>\$</u>	<u>\$ 4,346,780</u>	

#### d. Income tax assessments

The income tax returns of the Corporation through 2019 have been assessed by the tax authorities.

## 23. EARNINGS PER SHARE

	]	Net Profit	Number of Shares	Earnings Per Share (NT\$)
For the Year Ended December 31, 2022				
Basic earnings per share Net profit for the year	\$	3,389,063	298,983,800	<u>\$11.34</u>
Effect of potentially dilutive ordinary shares: Employees' compensation Diluted earnings per share			2,025,208	
Net profit for the year plus effect of potentially dilutive ordinary shares	<u>\$</u>	3,389,063	301,009,008	<u>\$11.26</u>
For the Year Ended December 31, 2021				
Basic earnings per share Net profit for the year Effect of potentially dilutive ordinary shares:	\$	4,649,502	298,983,800	<u>\$15.55</u>
Employees' compensation			1,422,252	
Diluted earnings per share Net profit for the year plus effect of potentially dilutive ordinary shares The Corporation may settle compensation paid to	<u>\$</u> emp	<u>4,649,502</u> loyees in cash	<u>300,406,052</u> or shares; therefor	<u>\$15.48</u> e, the Corporation

assumes that the entire amount of the compensation will be settled in shares, and the resulting potential shares will be included in the weighted average number of shares outstanding used in the computation of diluted earnings per share, as the effect is dilutive. Such dilutive effect of the potential shares is included in the computation of diluted earnings per share until the number of shares to be distributed to employees is resolved in the following year.

#### 24. CAPITAL MANAGEMENT

The Corporation manages its capital to ensure that it will be able to continue as a going concern while maximizing the return to shareholders through the optimization of the debt and equity balance. The capital structure of the Corporation consists of net debt (borrowings offset by cash) and equity (comprising issued capital, reserves, retained earnings and other equity).

Key management personnel of the Corporation review the capital structure on an annual basis. As part of this review, the key management personnel consider the cost of capital and the risks associated with each class of capital. Based on recommendations of the key management personnel, in order to balance the overall capital structure, the Corporation may adjust the amount of dividends paid to shareholders, the number of new shares issued or repurchased, and the amount of new debt issued or existing debt redeemed.

#### **25. FINANCIAL INSTRUMENTS**

a. Fair value of financial instruments not measured at fair value

The carrying amounts of the Corporation's financial assets and liabilities that are not measured at fair value approximated their fair values.

b. Fair value of financial instruments measured at fair value on a recurring basis

The Corporation's financial assets at FVTPL, financial assets at FVTOCI are measured at fair value using Level 1 inputs. There were no transfers between Levels 1 and 2 in the current and prior years.

c. Categories of financial instruments

	December 31			
	2022	2021		
Financial assets				
Financial assets at FVTPL Financial assets at amortized cost Financial assets at FVTOCI - equity instruments	\$ 502,705 8,922,112 92,620	\$ 644,638 3,377,252 92,620		
Financial liabilities				
Financial liabilities at amortized cost	10,763,591	6,976,948		

The balances include financial assets at amortized cost, which comprise cash, notes and trade receivables, other receivables and refundable deposits.

The balances of financial liabilities above include financial liabilities measured at amortized cost, which comprise short-term bank borrowings, notes and trade payables, other payables and guarantee deposits received.

d. Financial risk management objectives and policies

The Corporation's major financial instruments include equity investments, trade receivables, trade payables, borrowings, and lease liabilities. The Corporation's corporate treasury function provides services to the business, coordinates access to financial markets, and monitors and manages the financial risks relating to the operations of the Corporation through internal risk reports that analyze exposures by degree and magnitude of risks. These risks include market risk (including foreign currency risk and interest rate risk), credit risk and liquidity risk.

The Corporation sought to minimize the effects of these risks by using derivative financial instruments to hedge risk exposures. The use of financial derivatives was governed by the Corporation's policies approved by the board of directors and compliance with policies and exposure limits was reviewed according to the internal control policies on a continuous basis.

#### a) Market risk

The Corporation's activities exposed it primarily to the financial risks of changes in foreign currency exchange rates and interest rates. The Corporation entered into forward foreign exchange forward contracts to hedge the exchange rate risk arising on imports and exports.

i. Foreign currency risk

The Corporation has foreign currency sales and purchases, which expose the Corporation to foreign currency risk. Exchange rate exposures were managed within approved policy parameters utilizing foreign exchange forward contracts.

The carrying amounts of the Corporation's foreign currency denominated monetary assets and monetary liabilities at the end of the reporting period are set out in Note 31.

#### Sensitivity analysis

The Corporation was mainly exposed to the USD.

Assuming a 1% increase in the NTD against the USD, the pre-tax profit for the years ended December 31, 2022 and 2021 would have decreased by \$53,939 thousand and \$15,146 thousand, respectively. The sensitivity rate used when reporting foreign currency risk internally to key management personnel and representing management's assessment of the reasonably possible change in foreign exchange rates was 1% for the years ended December 31, 2022 and 2021.

ii. Interest rate risk

The Corporation is exposed to interest rate risk because the Corporation borrowed funds at both fixed and floating interest rates.

The carrying amounts of the Corporation's financial assets and financial liabilities with exposure to interest rates were as follows.

		December 31			
	202	2	2021		
Fair value interest rate risk Financial liabilities Cash flow interest rate risk	\$ 1,21	7,959 \$	2,399		
Financial liabilities	,	6,349 8,846	1,502,251 2,165,706		

## Sensitivity analysis

The sensitivity analysis was determined based on the Corporation's exposure to interest rates at the end of the reporting period. For floating rate liabilities, the analysis was prepared assuming the amount of each liability outstanding at the end of the reporting period was outstanding for the whole year. A 0.25% increase or decrease was used when reporting interest rate risk internally to key management personnel and represents management's assessment of the reasonably possible change in interest rates.

If interest rates had been 0.25% higher and all other variables were held constant, the Corporation's pre-tax profit for the years ended December 31, 2022 and 2021 would have increased by \$1,344 thousand and decreased by \$1,659 thousand, respectively.

### b) Credit risk

Credit risk refers to the risk that a counterparty will default on its contractual obligations resulting in a financial loss to the Corporation. As at the end of the reporting period, the Corporation's maximum exposure to credit risk which would cause a financial loss to the Corporation due to the failure of counterparties to discharge an obligation and financial guarantees provided by the Corporation could arise from:

- i. The carrying amount of the respective recognized financial assets as stated in the balance sheets; and
- ii. The maximum amount the Corporation would have to pay if the financial guarantee is called upon, irrespective of the likelihood of the guarantee being exercised.

The Corporation's concentration of credit risk was mainly from the top 2 customers, which together accounted for 67% and 79% of the total trade receivables as of December 31, 2022 and 2021, respectively.

### c) Liquidity risk

The Corporation manages liquidity risk by monitoring and maintaining a level of cash and cash equivalents deemed adequate to finance the Corporation's operations and mitigate the effects of fluctuations in cash flows. In addition, management monitors the utilization of bank borrowings and ensures compliance with loan covenants.

The Corporation relies on bank borrowings as a significant source of liquidity. As of December 31, 2022 and 2021, the Corporation had available unutilized bank loan facilities of \$7,676,677 thousand and \$5,176,443 thousand, respectively.

#### Liquidity and interest rate risk table for non-derivative financial liabilities

The following table details the Corporation's remaining contractual maturities for its non-derivative financial liabilities with agreed upon repayment periods. The table has been drawn up based on the undiscounted cash flows of financial liabilities from the earliest date on which the Corporation can be required to pay. Specifically, bank loans with a repayment on demand clause were included in the earliest time band regardless of the probability of the banks choosing to exercise their rights. The maturity dates for other non-derivative financial liabilities were based on the agreed upon repayment dates.

	On Demand or Less Than 1 Year	1-2 Years	2+ Years
December 31, 2022			
Non-interest bearing Lease liabilities Variable interest rate liabilities Fixed interest rate liabilities Financial guarantee contracts	\$ 6,316,952 20,198 3,268,846 1,177,792 <u>309,247</u> <u>\$ 11,093,035</u>	\$ \$  \$	<u>921,177</u>
December 31, 2021			
Non-interest bearing Lease liabilities Variable interest rate liabilities Financial guarantee contracts	\$ 4,810,975 1,388 2,165,706 <u>188,769</u> <u>\$ 7,166,838</u>	\$	843,678

Further information on the maturity analysis of the above financial liabilities was as follows:

	Less Than 1 Year	1-5 Years
<u>December 31, 2022</u>		
Lease liabilities Financial guarantee contracts	\$ 20,198 <u>309,247</u>	\$ 20,409 <u>1,124,332</u>
	<u>\$ 329,445</u>	<u>\$ 1,144,741</u>
December 31, 2021		
Lease liabilities Financial guarantee contracts	\$	\$    1,034 940,859
	<u>\$ 190,157</u>	<u>\$ 941,893</u>

The amounts included above for financial guarantee contracts are the maximum amounts the Corporation could be required to settle under the arrangement with an option to demand the full guaranteed amount if that amount is claimed by the counterparty to the guarantee. Based on expectations at the end of the reporting period, the Corporation considers that it is more likely than not that no amount will be payable under the arrangement.

## 26. TRANSACTIONS WITH RELATED PARTIES

Besides information disclosed elsewhere in the other notes, details of transactions between the Corporation and other related parties are disclosed below.

a. Related Party Categories/Names

Related Party	<b>Relationship with the Corporation</b>
Merida Polska	Subsidiary
Merida Benelux	Subsidiary
Merida & Centurion	Subsidiary
Merida U.K.	Subsidiary
Merida B.V.I.	Subsidiary
Merida International (SAMOA) Ltd. ("Merida SAMOA")	Subsidiary
Merida Industry (Hong Kong) Co., Ltd. ("Merida Hong	Subsidiary
Kong")	
Merida Bicycle (China) Co., Ltd. ("Merida China")	Subsidiary
Merida Bicycle (Shandong) Co., Ltd. ("Merida Shandong")	Subsidiary
Merida Bicycle (Jiangsu) Ltd. ("Merida Jiangsu")	Subsidiary
Merida Europe GmbH	Subsidiary
Merida R&D Center GmbH	Subsidiary
Merida Japan	Subsidiary
Miyata Cycle Co. Ltd., ("Miyata")	Subsidiary
Merida Norge	Subsidiary
Merida Sverige AB ("Sverige")	Subsidiary
SBC Group	Associate
SAIL & SURF	Associate
Merida Bikes SWE	Associate
Merida Czech	Associate
Merida Slovakia	Associate
Merida Korea	Associate
Merida Italy	Associate
Wide Doctor	Associate
Rai Bi Bicycle Co., Ltd.	Other
Cheng Shin Rubber Industry Co., Ltd. ("Cheng Shin")	Other
Cheng Shin Rubber (Xiamen) Ind., Ltd. ("Cheng Shin (Xiamen)")	Other
Tianjin Ta Feng Rubber Industry Co., Ltd. ("Tianjin Ta Feng")	Other
Cheng Shin Rubber (Vietnam) Ind., Ltd. ("Cheng Shin (Vietnam)")	Other

b. Sales of goods

	For the Year Ended December 31		
<b>Related Party Category/Name</b>	2022	2021	
Associates			
SBC Group	\$25,310,245	\$18,246,993	
Others	1,307,323	1,297,255	
	26,617,568	19,544,248	
Subsidiaries	3,706,405	2,326,969	
Other related parties	<u> </u>	2,409	
	<u>\$30,323,973</u>	<u>\$21,873,626</u>	

The selling price and gross profit of the products that the Corporation sells to related parties are quoted based on the differences in the products and the acceptance of the market. The quoted price is different from that of OEM products.

c. Purchase of goods

	For the Year Ended December 31			
<b>Related Party Category</b>	2022	2021		
Subsidiaries Others related parties	\$ 1,156,111 <u>112,183</u>	\$ 531,707 <u>84,465</u>		
	<u>\$ 1,268,294</u>	<u>\$ 616,172</u>		

The purchase price is quoted based on market prices.

# d. Contract liabilities - advance receipts

	December 31		
<b>Related Party Category/Name</b>	2022	2021	
Associates SBC Group Others	\$ 2,049,923 	\$ 2,219,500	
	<u>\$ 2,050,153</u>	<u>\$ 2,219,500</u>	

# e. Receivables from related parties

	December 31		
<b>Related Party Category/Name</b>	2022	2021	
Trade receivables			
Associates			
SBC Group	\$ 2,564,884	\$ 1,386,434	
Others	413,682	154,034	
	2,978,566	1,540,468	
Subsidiaries		<i>, ,</i>	
Merida & Centurion	755,148	-	
Others	908,991	139,857	
	1,664,139	139,857	
	<u> </u>		
	<u>\$ 4,642,705</u>	<u>\$ 1,680,325</u>	

	Dec	December 31			
<b>Related Party Category/Name</b>	2022	2021			
Other receivables					
Subsidiaries					
Merida Shandong	\$ 90,984	\$ 58,197			
Others	26,584	9,601			
	117,568	67,798			
Associates					
SBC Group	22,158	10,679			
Others	1,855				
	24,013	10,679			
	<u>\$ 141,581</u>	<u>\$ 78,477</u>			
Payables to related parties					

#### **December 31** 2022 2021 **Related Party Category** Trade payables 55,167 Subsidiaries 115,574 \$ \$ Other related parties 28,954 17,951 144,528 73,118 \$ \$

# g. Other transactions with related parties

f.

1) Selling and marketing expenses - promotional and advertising expenses and others

	For the Year Ended December 31			
<b>Related Party Category</b>	2022	2021		
Subsidiaries	<u>\$ 135,402</u>	<u>\$ 146,887</u>		
2) Interest income				
	For the Year E	nded December 31		
<b>Related Party Category/Name</b>	2022	2021		
Subsidiaries Merida & Centurion Merida Benelux Merida Norge Others	\$ 10,277 5,339 3,633 <u>315</u> 19,564	\$		
Associates Merida Korea Others	$     \frac{2,248}{2,248}     \frac{1,812}{2} $	5,467 <u>614</u> <u>6,081</u> <u>\$ 17,743</u>		

The Corporation receives interest from overdue trade receivables at an interest rate agreed upon in the terms of the transactions.

3) Technical service and royalty income

	For the Year Ended December 31			
<b>Related Party Category/Name</b>		2022		2021
Subsidiaries				
Merida Shandong	\$	107,411	\$	68,907
Merida Jiangsu		10,035		7,667
Merida China		3,844		2,982
	<u>\$</u>	121,290	<u>\$</u>	79,556

The Corporation entered into trademark licensing contracts with Merida China and Merida Shandong for agreement to label registered trademarks which were licensed to these companies for the bikes and electric bikes they manufacture and sell. The Corporation calculates and charges royalties for 3% of these companies' annual domestic net sales each year. Furthermore, the Corporation respectively entered into technical service contracts with Merida China, Merida Jiangsu and Merida Shandong to transfer production and management techniques to these companies. The Corporation charges technical service income at 1% of the net sales amount for each company individually every year.

4) Other income

	For the Year Ended December 31				
<b>Related Party Category/Name</b>	202	2022		2021	
Associates					
SBC Group	\$ 6	0,028	\$	46,629	
Others		26			
	6	0,054		46,629	
Subsidiaries		12		-	
Other related parties		1		<u> </u>	
	<u>\$ 6</u>	<u>60,067</u>	<u>\$</u>	46,629	

h. Endorsements and guarantees

<b>Related Party Category</b>	Item Endorsed	Amount Endorsed
December 31, 2022		
Subsidiaries	Standby letter of credit Bank borrowings Bank borrowings Bank borrowings	EUR 3,000 EUR 24,500 GBP 6,000 RMB310,000
December 31, 2021		
Subsidiaries	Standby letter of credit Bank borrowings Bank borrowings Bank borrowings	EUR 3,000 EUR 24,500 GBP 6,000 RMB210,000

Refer to Table 2 "Financing provided to others" for the actual amount borrowed by the subsidiaries.

i. Remuneration of key management personnel

	For the Year E	nded December 31
	2022	2021
Short-term employee benefits Post-employment benefits	\$    174,665 551	\$ 234,622 <u>639</u>
	<u>\$ 175,216</u>	<u>\$ 235,261</u>

The remuneration of directors and key executives, as determined by the remuneration committee, is based on the performance of individuals and market trends.

### 27. ASSETS PLEDGED AS COLLATERAL OR FOR SECURITY

No such incident.

# 28. SIGNIFICANT CONTINGENT LIABILITIES AND UNRECOGNIZED COMMITMENTS

In addition to those disclosed in other notes, significant commitments and contingencies of the Corporation as of December 31, 2022 and 2021 were as follows:

- a. As of December 31, 2022 and 2021, unused letters of credit for purchases of raw materials amounted to approximately \$192,122 thousand and \$127,089 thousand, respectively.
- b. Unrecognized commitments are as follows:

	Dece	mber 31
	2022	2021
Acquisition of property, plant and equipment	<u>\$ 4,900</u>	<u>\$ 11,088</u>

c. Product liability insurance

The Corporation purchased product liability insurance over the products manufactured by the Corporation and its subsidiaries. The insured amount of the sales in USA and Canada is US\$4,000 thousand and it covers accidents happening after September 18, 2000. The maximum indemnity claims for the single original cause of a liability is US\$3,000 thousand. The insured amount for sales, other than those within the USA and Canada, is US\$1,000 thousand, and covers accidents happening after January 7, 1999. The maximum indemnity claims for the single original cause of a liability is US\$1,000 thousand, and covers accidents happening after January 7, 1999. The maximum indemnity claims for the single original cause of a liability is US\$1,000 thousand.

## 29. SIGNIFICANT LOSSES FROM DISASTERS

No such incident.

### 30. SIGNIFICANT EVENTS AFTER THE REPORTING PERIOD

No such incident.

#### 31. SIGNIFICANT ASSETS AND LIABILITIES DENOMINATED IN FOREIGN CURRENCIES

The Corporation's significant financial assets and liabilities denominated in foreign currencies aggregated by the foreign currencies other than functional currencies and the related exchange rates between foreign currencies and respective functional currencies were as follows:

	De	cember 31, 2	022	De	cember 31, 2	021
	Foreign Currency	Exchange Rate	Carrying Amount	Foreign Currency	Exchange Rate	Carrying Amount
Financial assets						
Monetary items USD JPY	\$ 223,521 797,444	30.710 0.2324	\$6,864,330 185,326	\$ 92,375 177,049	27.680 0.2405	\$2,556,940 42,580
Non-monetary items Investments accounted for using the equity method						
USD	709,327	30.710	21,783,432	708,162	27.680	19,601,924
EUR	27,306	32.72	893,452	25,467	31.32	797,626
JPY	230,868	0.2324	53,654	225,464	0.2405	54,224
POL	15,063	6.9193	104,225	13,465	6.8516	92,257
Financial liabilities						
Monetary items USD	47,882	30.710	1,470,456	37,657	27.680	1,042,346
JPY	3,353,503	0.2324	779,354	1,042,580	0.2405	250,740

The significant realized and unrealized foreign exchange gains (losses) were as follows:

		For the Year Ende	ed December 31	
	202	2	202	21
Foreign Currency	Exchange Rate	Net Foreign Exchange Gains	Exchange Rate	Net Foreign Exchange Gains (Losses)
USD JPY	30.710 0.2324	\$ 349,081 837	27.680 0.2405	\$ (27,127) 179,437
EUR	32.72	<u> </u>	31.32	<u>2,479</u> <u>\$154,789</u>

# 32. SEPARATELY DISCLOSED ITEMS

- a. Information about significant transactions and investees:
  - 1) Financing provided to others. (Table1)
  - 2) Endorsements/guarantees provided. (Table 2)

- 3) Marketable securities held (excluding investments in subsidiaries and associates). (Table 3)
- 4) Marketable securities acquired or disposed of at costs or prices of at least NT\$300 million or 20% of the paid-in capital. (Table 4)
- 5) Acquisition of individual real estate at costs of at least NT\$300 million or 20% of the paid-in capital. (None)
- 6) Disposal of individual real estate at prices of at least NT\$300 million or 20% of the paid-in capital. (None)
- 7) Total purchases from or sales to related parties amounting to at least NT\$100 million or 20% of the paid-in capital. (Table 5)
- 8) Receivables from related parties amounting to at least NT\$100 million or 20% of the paid-in capital. (Table 6)
- 9) Trading in derivative instruments.

The Corporation has no outstanding forward contracts as of December 31, 2022 and 2021.

- 10) Information on investees. (Table 7)
- b. Information on investments in mainland China:
  - 1) Information on any investee company in mainland China, showing the name, principal business activities, paid-in capital, method of investment, inward and outward remittance of funds, ownership percentage, net income of investees, investment income or loss, carrying amount of the investment at the end of the period, repatriations of investment income, and limit on the amount of investment in the mainland China area. (Table 8)
  - Any of the following significant transactions with investee companies in mainland China, either directly or indirectly through a third party, and their prices, payment terms, and unrealized gains or losses:
    - a) The amount and percentage of purchases and the balance and percentage of the related payables at the end of the period. (Table 5)
    - b) The amount and percentage of sales and the balance and percentage of the related receivables at the end of the period. (Table 5)
    - c) The amount of property transactions and the amount of the resultant gains or losses. (None)
    - d) The balance of negotiable instrument endorsements, guarantees or pledges of collateral at the end of the year and their purposes. (Table 2)
    - e) The highest balance, the end of year balance, the interest rate range, and total current period interest with respect to financing of funds. (Table 1)
    - f) Other transactions that have a material effect on the profit or loss for the period or on the financial position, such as the rendering or receipt of services. (None)
- c. Information of major shareholders: list all shareholders with ownership of 5% or greater showing the name of the shareholder, the number of shares owned, and percentage of ownership of each shareholder (Table 9)

#### FINANCING PROVIDED TO OTHERS FOR THE YEAR ENDED DECEMBER 31, 2022 (In Thousands of New Taiwan Dollars and Foreign Currencies)

								Interest		Business	Reasons	Allowance	Coll	ateral	Financing	Aggregate
No.	Lender	Borrower	Financial Statement Account	Related Party	Highest Balance for the Period	Ending Balance	Actual Amount Borrowed	Rate (%)	Nature of Financing	Transaction Amounts	for Short- term Financing	for Impairment Loss	Item	Value	Limit for Each Borrower	Aggregate Financing Limit
1	Merida Shandong	Merida Jiangsu	Other receivables from related parties	Yes	RMB 60,000	RMB 60,000	RMB 15,000	2.325	For short-term financing needs	\$ -	Operating capital	\$ -	-	\$ -	RMB 119,416 (Note 1)	RMB 119,416 (Note 1)
2	Merida China	Merida Jiangsu	Other receivables from related parties	Yes	RMB 25,000	RMB -	RMB -	2.325	For short-term financing needs	-	Operating capital	-	-	-	RMB 32,361 (Note 2)	RMB 32,361 (Note 2)
3	Merida Hong Kong	The Corporation	Other receivables from related parties	Yes	USD 17,000	USD 17,000	USD 15,000	-	For short-term financing needs	-	Operating capital	-	-	-	HKD 223,266 (Note 3)	HKD 223,266 (Note 3)

Note 1: 40% of the net assets of Merida Shandong in their latest financial statements.

Note 2: 40% of the net assets of Merida China in their latest financial statements.

Note 3: 40% of the net assets of Merida Hong Kong in their latest financial statements.

# ENDORSEMENTS/GUARANTEES PROVIDED FOR THE YEAR ENDED DECEMBER 31, 2022 (In Thousands of New Taiwan Dollars and Foreign Currencies)

No.	Endorser/Guarantor		aranteed Party Relationship	Limits on Endorsement/ Guarantee Given on Behalf of Each Party (Note 1)	Maximum Amount Endorsed/ Guaranteed During the Period	Outstanding Endorsement/ Guarantee at the End of the Period	Actual Borrowing Amount	Amount Endorsed/ Guaranteed by Collateral	Ratio of Accumulated Endorsement/ Guarantee to Net Equity in Latest Financial Statements (%)	Aggregate Endorsement/ Guarantee Limit (Note 2)	Endorsement/ Guarantee Given by Parent on Behalf of Subsidiaries	Endorsement/ Guarantee Given by Subsidiaries on Behalf of Parent	Endorsement/ Guarantee Given on Behalf of Companies in Mainland China
0	The Corporation	Merida U.K.	Subsidiary	\$ 6,175,106	EUR 500 GBP 6,000	EUR 500 GBP 6,000	EUR - GBP -	\$-	1.16	\$ 10,291,843	Yes	-	-
		Merida & Centurion	Subsidiary	6,175,106	EUR 27,000	EUR 27,000	EUR 24,800	-	4.29	10,291,843	Yes	-	-
		Merida Jiangsu	Indirectly owned subsidiary	6,175,106	RMB210,000	RMB210,000	RMB141,135	-	4.50	10,291,843	Yes	-	Yes
		Merida China	Indirectly owned subsidiary	6,175,106	RMB100,000	RMB100,000	RMB -	-	2.14	10,291,843	Yes	-	Yes

Note 1: 30% of the net assets of the Corporation in their previous year's financial statements.

Note 2: 50% of the net assets of the Corporation in their previous year's financial statements.

# MARKETABLE SECURITIES HELD DECEMBER 31, 2022 (In Thousands of New Taiwan Dollars)

Holding Company Name					December 3	31, 2022		
	Type and Name of Marketable Securities	Relationship with the Holding Company	Financial Statement Account	Number of Shares (In Thousands)	Carrying Amount	Percentage of Ownership (%)	rair	· Value Note)
The Corporation	<u>Mutual funds</u> Franklin Templeton Sinoam Money Market Fund Yuanta De-Bao Money Market Fund		Financial assets at FVTPL - current Financial assets at FVTPL - current	33,426 9,058	\$ 351,064 110,526		\$	351,064 110,526
	<u>Share capital</u> Leechi Enterprises Co., Ltd. Cheng Shin	The Corporation's chairman is their director	Financial assets at FVTPL - current Financial assets at FVTPL - current	113 1,146	2,272 38,843			2,272 38,843
	Merida Benelux SR Suntour Inc. Taifong Golf Course Long Jee Holdings Pte. Ltd.	- - - - -	Financial assets at FVTOCI - non-current Financial assets at FVTOCI - non-current Financial assets at FVTOCI - non-current Financial assets at FVTOCI - non-current	2,749 110 30 330	89,220 3,000 400			89,220 3,000 400

Note : Refer to Note 25 for information on the fair values.

# MARKETABLE SECURITIES ACQUIRED OR DISPOSED OF AT COSTS OR PRICES OF AT LEAST NT\$300 MILLION OR 20% OF THE PAID-IN CAPITAL FOR THE YEAR ENDED DECEMBER 31, 2022 (In Thousands of New Taiwan Dollars and Units)

	Type and Name of	Financial Statement			Beginning	Balance	Acqui	sition		Dispo	osal		Ending	Balance
Company Name	Marketable Securities	Account	Counterparty	Relationship	Number of Units	Amount	Number of Units	Amount	Number of Units	Amount	Carrying Amount	Gain (Loss) on Disposal	Number of Units	Amount (Note)
The Corporation	Franklin Templeton Sinoam Money Market Fund	Financial assets at FVTPL	, –	-	19,139	\$ 200,076	38,206	\$ 400,000	23,919	\$ 250,146	\$ 250,000	\$ 146	33,426	\$ 351,064
	5	Financial assets at FVTPL - current	. –	-	8,248	100,046	24,710	300,000	23,900	290,808	290,000	808	9,058	110,526
	Mega Diamond Money Market Fund	Financial assets at FVTPL - current		-	15,781	200,065	23,626	300,000	39,407	500,599	500,000	599	-	-
	Cathay Taiwan Money Market Fund	Financial assets at FVTPL - current	. –	-	7,964	100,015	15,904	200,000	23,868	300,265	300,000	265	-	-

Note: The net asset values are measured as of the balance sheet date.

# TOTAL PURCHASES FROM OR SALES TO RELATED PARTIES AMOUNTING TO AT LEAST NT\$100 MILLION OR 20% OF THE PAID-IN CAPITAL FOR THE YEAR ENDED DECEMBER 31, 2022

(In Thousands of New Taiwan Dollars and Foreign Currencies)

Company Name	Related Party	Relationship		Transactio	on Details		Abnorma	l Transaction	Notes/Trade I (Payal		Note
Company Name e Corporation			Purchases/Sales	Amount	% of Total	Payment Terms	<b>Unit Price</b>	Payment Terms	Ending Balance	% of Total	
The Corporation	SBC Group	Associate	Sales	\$ (25,310,245)	(79)	O/A 60 days	\$-	-	\$ 2,564,884	52	
	Merida & Centurion	Subsidiary	Sales	(1,355,297)	(4)	T/T 14 days, D/A or O/A 150 days	-	-	755,148	15	
	Merida Jiangsu	Third-tier subsidiary	Sales	(698,437)	(2)	O/A 90 days	-	-	157,262	3	
	SAIL & SURF	Associate	Sales	(447,799)	(1)	T/T 14 days or D/A 180 days	-	-	83,436	2	
	Merida Benelux	Subsidiary	Sales	(391,000)	(1)	O/A 180 days	-	-	136,524	3	
	Merida U.K.	Subsidiary	Sales	(369,197)	(1)	O/A 60 days	-	-	89,949	2	
	Merida Norge	Subsidiary	Sales	(293,768)	(1)	T/T 14 days or D/A 120 days	-	-	152,751	3	
	Merida Italy	Associate	Sales	(287,313)	(1)	D/A 90 days	-	-	175,852	4	
	Merida Polska	Subsidiary	Sales	(258,018)	(1)	O/A 150 days	-	-	293,561	6	
	Merida Korea	Associate	Sales	(229,544)	(1)	T/T 14 days or O/A 120 days	-	-	43,986	1	
	Merida Bikes SWE	Associate	Sales	(227,858)	(1)	T/T 14 days or O/A 120 days	-	-	39,516	1	
	Merida Japan	Subsidiary	Sales	(142,445)	-	O/A 90 days	-	-	46,150	1	
	Merida China	Third-tier subsidiary	Sales	(120,051)	-	T/T 90 days	-	-	_	-	
	Merida Jiangsu	Third-tier subsidiary	Purchases	582,124	2	T/T 30 days	-	-	-	-	
	Merida China	Third-tier subsidiary	Purchases	576,217	2	T/T 90 days	-	-	(115,574)	(2)	
lerida Jiangsu	Merida Shandong	Associate	Sales	RMB (215,502)	(57)	T/T 90 days	-	-	RMB 5,329	59	

# RECEIVABLES FROM RELATED PARTIES AMOUNTING TO AT LEAST NT\$100 MILLION OR 20% OF THE PAID-IN CAPITAL DECEMBER 31, 2022

(In Thousands of New Taiwan Dollars and Foreign Currencies)

						0	verdue	<b>Amounts Received</b>	Allowance for
Company Name	Related Party	Relationship	Financial Statement Account	Ending Balance	Furnover Rate	Amount	Actions Taken	in Subsequent Period	Impairment Loss
The Corporation	SBC Group	Associate	Trade receivables from related parties	\$ 2,564,884	12.81	\$-	_	\$ 2,499,455	\$ -
			Other receivables from related parties	22,158	-	-	-	19,650	-
	Merida & Centurion	Subsidiary	Trade receivables from related parties	755,148	3.59	12,155	Enhanced collection	299,479	_
			Other receivables from related parties	10,195	-	-	-	4,043	-
	Merida Polska	Subsidiary	Trade receivables from related parties	293,561	1.59	42,317	Enhanced collection	-	-
	Merida Italy	Associate	Trade receivables from related parties	175,852	2.49	2	Enhanced collection	116,831	912
	Merida Jiangsu	Third-tier subsidiary	Trade receivables from related parties	157,262	7.06	-	_	120,837	_
			Other receivables from related parties	8,513	-	-	-	-	-
	Merida Norge	Subsidiary	Trade receivables from related parties	152,751	3.48	-	_	71,775	_
	U	5	Other receivables from related parties	1,787	-	-	-	718	-
	Merida Benelux	Subsidiary	Trade receivables from related parties	136,524	4.99	-	_	75,009	_
		~ ~ ~ ~ ~ · · · · · · · · · · · · · · ·	Other receivables from related parties	2,730	-	-	-	1,500	-
Merida Hong Kong	The Corporation	Parent company	Other receivables from related parties	HKD 116,976	-	-	-	-	-
Merida China	The Corporation	Parent company	Other receivables from related parties	RMB 26,211	4.97	-	-	RMB 21,634	-

# INFORMATION ON INVESTEES FOR THE YEAR ENDED DECEMBER 31, 2022 (In Thousands of New Taiwan Dollars and Foreign Currencies)

				Original Inve	stment Amoun	As of I	December	31, 2022			
Investor Company	Investee Company	Location	Main Businesses and Products	December 31, 2022		Number of	%	Carrying Amount	Net Income (Loss) of the Investee	Share of Profit (Loss)	Note
The Corporation	Share capital										
	SBC	California, United States of America	Design, development, manufacture and sale of bicycles	\$ 887,013	\$ 887,01	3 3,410	35	\$ 18,650,181	USD 56,239	\$ 640,985	
	Merida B.V.I.	British Virgin Islands	International investment	1,362,597	1,362,59		100	2,605,289	USD 9,542	284,403	
	Merida & Centurion	Stuttgart, Germany	Sale of bicycles	103,725	103,72	5 -	51	555,381	EUR 4,746	75,909	Subsidiary
	Merida Polska	Gliwice, Poland	Sale of bicycles and bicycle components	113,170	113,17	) -	74	65,200	PLN 2,157	10,394	Subsidiary
	Merida Norge	Lysaker, Norway	Sale of bicycles	151,459	151,45		75	86,048	NOK (1,216)	(2,753)	Subsidiary
	SAIL & SURF	Strobl, Austria	Sale of bicycles	116,195	116,19		40	121,710	EUR 102	1,285	
	Merida Czech	Brno, Czech Republic	Sale of bicycles	21,042	21,04	2 -	45	56,395	CZK 9,096	5,076	
	Merida Bikes SWE	Madrid, Spain	Sale of bicycles	18,646	18,64	5 1	36	34,356	EUR (2,249)	(25,652)	
	WideDoctor	Changhua, Taiwan	Marketing of daily necessities	16,900	16,90	) 690	26	1,866	(4,742)	(1,212)	
	Merida Slovakia	Partizanska, Slovakia	Sale of bicycles	40	4	) -	30	26,453	EUR 34	317	
	Merida Japan	Kanagawa, Japan	Sale of bicycles	118,875	118,87	5 2	90	52,812	JPY 6,005	1,230	Subsidiary
	Merida Italy	Reggio Emilia, Italy	Sale of bicycles	19,011	19,01	559	27	21,897	EUR 1,032	8,829	
	Merida Benelux	Beekbergen, Netherlands	Sale of bicycles	65,400	65,40		60	(54,055)	EUR 585	11,007	Subsidiary
	Merida U.K.	Nottingham, United Kingdom	Sale of bicycles	40,309	40,30	9 482	81	108,759	GBP 110	3,297	Subsidiary
	Merida Korea	Seoul, Republic of Korea	Sale of bicycles	10,598	10,59	3 77	40	7,000	KRW(607,920)	(5,666)	
Merida B.V.I.	Share capital										
	Merida Hong Kong	Hong Kong	International investment and trade	USD 27,087	USD 27,08	7 202,800	100	USD 71,606	HKD 84,635	(Note)	Indirectly owned subsidiary
	Merida SAMOA	Samoa	International investment	USD 24,500	USD 24,50	) 24,500	70	USD 11,449	USD (2,072)	(Note)	•
Merida Norge	Share capital										
	Sverige	Gothenburg, Sweden	Sale of bicycles	NOK 814	NOK 81		100	NOK 4,557	SEK (1,591)	(Note)	Indirectly owned subsidiary
Merida & Centurion	Share capital										
	Merida Europe GmbH	Stuttgart, Germany	Brand promotion and cycling team management	EUR 25	EUR 2	5 -	100	EUR 1,622	EUR 263	(Note)	Indirectly owned subsidiary
	Merida R&D Center GmbH	Stuttgart, Germany	Design and development of bicycles	EUR 25	EUR 2	5 -	100	EUR 406	EUR 81	(Note)	-
Merida Japan	<u>Share capital</u> Miyata	Kanagawa, Japan	Sale of bicycles	JPY 62,371	JPY 62,37	L -	100	JPY (1,194)	JPY (54,896)	(Note)	Indirectly owned subsidiary

Note: Not applicable.

#### INFORMATION ON INVESTMENTS IN MAINLAND CHINA FOR THE YEAR ENDED DECEMBER 31, 2022 (In Thousands of New Taiwan Dollars and Foreign Currencies)

Investee Company	Main Businesses and Products	Paid-in Capital	Method of Investment	Outward Remittance for		Outward Remittance for Investment from Taiwan as of		Outward Remittance for Investment from Taiwan as of		Outward Remittance for Investment from Taiwan as of		Remittar Outward	Funds nward	Ou Remit Investi Taiw	mulated tward tance for nent from an as of er 31, 2022	of the	come (Loss) e Investee	% Ownership of Direct or Indirect Investment	Gai	vestment in (Loss) Note 1)	Carrying Amount as of December 31, 2022 (Note 1)	Repa In Inc	umulated atriation of vestment ome as of ember 31, 2022
Merida China	Manufacture and sale of bicycles	\$ 377,119 (USD 12,280)	The investment was made through a corporation established in a third country, which, in turn, invested in companies located in mainland China	\$ (USD	340,482 11,087)	\$ -	\$ -	\$ (USD	340,482 11,087)	\$	14,584	100	\$	14,584	\$ 356,518	\$ (USE	1,772,182 57,707)						
Merida Shandong	Manufacture and sale of e- bikes and bicycles	491,360 (USD 16,000)	The investment was made through a corporation established in a third country, which, in turn, invested in companies located in mainland China	(USD	491,360 16,000)	-	-	(USD	491,360 16,000)		306,454	100		306,454	1,315,577	(USE	796,095 25,923)						
Merida Jiangsu	Manufacture and sale of bicycles	1,074,850 (USD 35,000)	The investment was made through a corporation established in a third country, which, in turn, invested in companies located in mainland China	(USD	506,715 16,500)	_	-	(USD	506,715 16,500)		(61,552)	70		(43,086)	319,037		-						

Accumulated Outward Remittance for Investments in Mainland China as of DECEMBER 31, 2022		Investment Amounts Authorized by the Investment Commission, MOEA		Upper Limit on the Amount of Investment Stipulated by the Investment Commission, MOEA		
\$ 1,338, ( USD 43,	557 587)	\$ ( USD	1,403,908 45,715 ) (Note 2 )	\$	12,896,771 (Note 3)	

Note 1: The investment gain (loss) and carrying amount as of December 31, 2022 are recognized according to the financial statements audited by the Corporation's independent auditors.

Note 2: The amount includes the upper limit of the investment amount for Merida China of USD13,215 thousand, USD 16,000 thousand for Merida Shandong and USD16,500 thousand for Merida Jiangsu.

Note 3: Amounts are based on the upper limit of the investment amount regulated by the "Regulation for Screening of Application to Engage in Technical Cooperation in Mainland China".

# MERIDA INDUSTRY CO., LTD.

# INFORMATION OF MAJOR SHAREHOLDERS DECEMBER 31, 2022

	Shares		
Name of Major Shareholder	Number of	Percentage of	
	Shares	Ownership (%)	
Michael S.T. Tseng Cathay Life Insurance Company, Ltd.	48,664,715 20,773,414	16.27 6.94	

Note: The information of major shareholders presented in this table is provided by the Taiwan Depository & Clearing Corporation based on the number of ordinary shares and preferred shares held by shareholders with ownership of 5% or greater, that have been issued without physical registration (including treasury shares) by the Corporation as of the last business day for the current quarter. The share capital in the consolidated financial statements may differ from the actual number of shares that have been issued without physical registration because of different preparation basis

# Merida Industry Co., Ltd. and Subsidiaries

Consolidated Financial Statements for the Years Ended December 31, 2022 and 2021 and Independent Auditors' Report

# DECLARATION OF CONSOLIDATION OF FINANCIAL STATEMENTS OF AFFILIATES

The companies required to be included in the consolidated financial statements of affiliates in accordance with the "Criteria Governing Preparation of Affiliation Reports, Consolidated Business Reports and Consolidated Financial Statements of Affiliated Enterprises" for the year ended December 31, 2022 are all the same as the companies required to be included in the consolidated financial statements of parent and subsidiary companies as prepared in conformity with International Financial Reporting Standard 10 "Consolidated Financial Statements". The information required to be disclosed in the consolidated financial statements of affiliates has all been disclosed in the consolidated financial statements of consolidated financial statements, Merida Industry Co., Ltd. and subsidiaries did not prepare a separate set of consolidated financial statements of affiliates.

Very truly yours,

MERIDA INDUSTRY CO., LTD.

By:

Michael S. T. Tseng President

March 30, 2023

# **INDEPENDENT AUDITORS' REPORT**

The Board of Directors and Shareholders Merida Industry Co., Ltd.

### Opinion

We have audited the accompanying consolidated financial statements of Merida Industry Co., Ltd. and its subsidiaries (collectively referred to as the "Group"), which comprise the consolidated balance sheets as of December 31, 2022 and 2021, and the consolidated statements of comprehensive income, changes in equity and cash flows for the years then ended, and the notes to the consolidated financial statements, including a summary of significant accounting policies (collectively referred to as the "consolidated financial statements").

In our opinion, based on our audits and the reports of other auditors (refer to the Other Matter section of this report), the accompanying consolidated financial statements present fairly, in all material respects, the consolidated financial position of the Group as of December 31, 2022 and 2021, and its consolidated financial performance and its consolidated cash flows for the years then ended in accordance with the Regulations Governing the Preparation of Financial Reports by Securities Issuers and International Financial Reporting Standards (IFRS), International Accounting Standards (IAS), IFRIC Interpretations (IFRIC), and SIC Interpretations (SIC) endorsed and issued into effect by the Financial Supervisory Commission of the Republic of China.

### **Basis for Opinion**

We conducted our audits in accordance with the Regulations Governing Auditing and Attestation of Financial Statements by Certified Public Accountants and the Standards on Auditing of the Republic of China. Our responsibilities under those standards are further described in the Auditors' Responsibilities for the Audit of the Consolidated Financial Statements section of our report. We are independent of the Group in accordance with The Norm of Professional Ethics for Certified Public Accountant of the Republic of China, and we have fulfilled our other ethical responsibilities in accordance with these requirements. We believe that the audit evidence we have obtained is sufficient and appropriate to provide a basis for our opinion based on our audits and the report of other auditors.

## **Key Audit Matters**

Key audit matters are those matters that, in our professional judgment, were of most significance in our audit of the consolidated financial statements for the year ended December 31, 2022. These matters were addressed in the context of our audit of the consolidated financial statements as a whole, and in forming our opinion thereon, and we do not provide a separate opinion on these matters.

The key audit matter identified in the Group's consolidated financial statements for the year ended December 31, 2022 is as follows:

## Revenue Recognition

The Group's sales revenue mainly comes from the manufacture and sale of bicycles, e-bikes, and bicycle components. Since revenue from the export sale of e-bikes for the year ended December 31, 2022 accounted for a significant proportion of sales revenue, recognition of sales revenue from the sale of e-bikes has been identified as a key audit matter. For the accounting policies on the recognition of sales revenue, refer to Note 4.

Our audit procedures performed in respect of revenue recognition include the following:

- 1. We obtained an understanding of and evaluated the design and appropriateness of implementation of the internal controls related to the recognition of sales revenue and the operating procedures and risks related to revenue collection. We also tested the continuous effectiveness of its related procedures during the year.
- 2. We obtained the sales revenue receipts from the export of e-bikes, sampled the orders, and subsequently recognized the documents and receipt vouchers related to sales revenue and verified the occurrence of the sales revenue recognized.

# **Other Matter**

We did not audit the part of the investments accounted for using equity method that were evaluated in the financial statements of the Group, which is related to different financial reporting structures. This part has been audited by other accountants in accordance with different auditing standards. We have applied all necessary audit procedures on the conversion adjustments made to the financial statements of the Group, and in our opinion, such financial statements present fairly and are in accordance with the Regulations Governing the Preparation of Financial Reports by Securities Issuers and IFRS, IAS, IFRIC, and SIC endorsed and issued into effect by the Financial Supervisory Commission of the Republic of China. In our opinion, the amounts relating to the abovementioned adjusted financial statements are based on the reports of other auditors and are the results of additional audit procedures performed in order to meet the relevant requirements of the Regulations Governing Auditing and Attestation of Financial Statements by Certified Public Accountants and the Standards on Auditing of the Republic of China. The balance of the long-term investments accounted for using the equity method was NT\$18,650,181 thousand and NT\$17,065,507 thousand, accounting for 44% and 48% of the Group's consolidated total assets as of December 31, 2022 and 2021, respectively. The share of profit of associates was NT\$640,985 thousand and NT\$4,336,070 thousand, accounting for 14% and 70% of the Group's consolidated net income before tax for the years ended December 31, 2022 and 2021, respectively.

We have also audited the parent company only financial statements of Merida Industry Co., Ltd. as of and for the years ended December 31, 2022 and 2021 on which we have issued an unmodified opinion.

# Responsibilities of Management and Those Charged with Governance for the Consolidated Financial Statements

Management is responsible for the preparation and fair presentation of the consolidated financial statements in accordance with the Regulations Governing the Preparation of Financial Reports by Securities Issuers, and the IFRS, IAS, IFRIC, and SIC endorsed and issued into effect by the Financial Supervisory Commission of the Republic of China, and for such internal control as management determines is necessary to enable the preparation of consolidated financial statements that are free from material misstatement, whether due to fraud or error.

In preparing the consolidated financial statements, management is responsible for assessing the Group's ability to continue as a going concern, disclosing, as applicable, matters related to going concern and using the going concern basis of accounting unless management either intends to liquidate the Group or to cease operations, or has no realistic alternative but to do so.

Those charged with governance, including the audit committee, are responsible for overseeing the Group's financial reporting process.

### Auditors' Responsibilities for the Audit of the Consolidated Financial Statements

Our objectives are to obtain reasonable assurance about whether the consolidated financial statements as a whole are free from material misstatement, whether due to fraud or error, and to issue an auditors' report that includes our opinion. Reasonable assurance is a high level of assurance, but is not a guarantee that an audit conducted in accordance with the Standards on Auditing of the Republic of China will always detect a material misstatement when it exists. Misstatements can arise from fraud or error and are considered material if, individually or in the aggregate, they could reasonably be expected to influence the economic decisions of users taken on the basis of these consolidated financial statements.

As part of an audit in accordance with the Standards on Auditing of the Republic of China, we exercise professional judgment and maintain professional skepticism throughout the audit. We also:

- 1. Identify and assess the risks of material misstatement of the consolidated financial statements, whether due to fraud or error, design and perform audit procedures responsive to those risks, and obtain audit evidence that is sufficient and appropriate to provide a basis for our opinion. The risk of not detecting a material misstatement resulting from fraud is higher than for one resulting from error, as fraud may involve collusion, forgery, intentional omissions, misrepresentations, or the override of internal control.
- 2. Obtain an understanding of internal control relevant to the audit in order to design audit procedures that are appropriate in the circumstances, but not for the purpose of expressing an opinion on the effectiveness of the Group's internal control.
- 3. Evaluate the appropriateness of accounting policies used and the reasonableness of accounting estimates and related disclosures made by management.
- 4. Conclude on the appropriateness of management's use of the going concern basis of accounting and, based on the audit evidence obtained, whether a material uncertainty exists related to events or conditions that may cast significant doubt on the Group's ability to continue as a going concern. If we conclude that a material uncertainty exists, we are required to draw attention in our auditors' report to the related disclosures in the consolidated financial statements or, if such disclosures are inadequate, to modify our opinion. Our conclusions are based on the audit evidence obtained up to the date of our auditors' report. However, future events or conditions may cause the Group to cease to continue as a going concern.
- 5. Evaluate the overall presentation, structure and content of the consolidated financial statements, including the disclosures, and whether the consolidated financial statements represent the underlying transactions and events in a manner that achieves fair presentation.
- 6. Obtain sufficient and appropriate audit evidence regarding the financial information of entities or business activities within the Group to express an opinion on the consolidated financial statements. We are responsible for the direction, supervision, and performance of the group audit. We remain solely responsible for our audit opinion.

We communicate with those charged with governance regarding, among other matters, the planned scope and timing of the audit and significant audit findings, including any significant deficiencies in internal control that we identify during our audit.

We also provide those charged with governance with a statement that we have complied with relevant ethical requirements regarding independence, and to communicate with them all relationships and other matters that may reasonably be thought to bear on our independence, and where applicable, related safeguards.

From the matters communicated with those charged with governance, we determine those matters that were of most significance in the audit of the consolidated financial statements for the year ended December 31, 2022 and are therefore the key audit matters. We describe these matters in our auditors' report unless law or regulation precludes public disclosure about the matter or when, in extremely rare circumstances, we determine that a matter should not be communicated in our report because the adverse consequences of doing so would reasonably be expected to outweigh the public interest benefits of such communication.

The engagement partners on the audits resulting in this independent auditors' report are Shu-Chin Chiang and Done-Yuin Tseng.

Deloitte & Touche Taipei, Taiwan Republic of China

March 30, 2023

### Notice to Readers

The accompanying consolidated financial statements are intended only to present the consolidated financial position, financial performance and cash flows in accordance with accounting principles and practices generally accepted in the Republic of China and not those of any other jurisdictions. The standards, procedures and practices to audit such consolidated financial statements are those generally applied in the Republic of China.

For the convenience of readers, the independent auditors' report and the accompanying consolidated financial statements have been translated into English from the original Chinese version prepared and used in the Republic of China. If there is any conflict between the English version and the original Chinese version or any difference in the interpretation of the two versions, the Chinese-language independent auditors' report and consolidated financial statements shall prevail.

# CONSOLIDATED BALANCE SHEETS DECEMBER 31, 2022 AND 2021 (In Thousands of New Taiwan Dollars)

(In Thousands of New Talwan Dollars)	December 31,	2022	December 31, 2	2021
ASSETS	Amount	%	Amount	%
CURRENT ASSETS				
Cash and cash equivalents (Notes 4 and 6)	\$ 5,424,569	13	\$ 3,684,856	11
Financial assets at fair value through profit or loss - current (Notes 4 and 7)	502,705	1	644,638	2
Notes receivable (Notes 4 and 20)	159	-	16,797	-
Trade receivables (Notes 4, 8, 20 and 27)	868,663	2	520,922	2
Trade receivables from related parties (Notes 4, 8, 20 and 26)	2,978,685	7	1,540,677	4
Other receivables (Notes 4 and 26)	133,507	-	116,750	-
Inventories (Notes 4, 9 and 27)	10,235,049	24	7,726,125	22
Other current assets (Note 22)	282,754	1	771,328	2
Total current assets	20,426,091	48	15,022,093	43
NON-CURRENT ASSETS				
Financial assets at fair value through other comprehensive income - non-current (Notes 4 and 10)	3,400	-	3,400	-
Investments accounted for using the equity method (Notes 4 and 12)	18,919,858	44	17,373,022	49
Property, plant and equipment (Notes 4, 13 and 27)	2,446,031	6	2,489,995	7
Right-of-use assets (Notes 4 and 14)	321,390	1	309,236	1
Investment properties (Notes 4 and 15)	-	-	34,739	-
Intangible assets	71,983 322,057	-	48,599 134,832	-
Deferred tax assets (Notes 4 and 22) Prepayments for equipment	3,634	1	68,920	-
Other non-current assets (Note 4)	38,990	-	24,113	-
Other non-current assets (Note 4)			24,115	
Total non-current assets	22,127,343	52	20,486,856	57
TOTAL	<u>\$ 42,553,434</u>	100	<u>\$ 35,508,949</u>	_100
LIABILITIES AND EQUITY				
CURRENT LIABILITIES				
Short-term bank loans (Notes 16 and 27)	\$ 5,014,511	12	\$ 2,799,115	8
Contract liabilities - current (Notes 4, 20 and 26)	2,079,008	5	2,413,939	7
Notes and trade payables	5,808,087	14	4,341,804	12
Trade payables to related parties (Note 26)	50,112	-	29,235	-
Other payables (Note 17))	1,019,598	2	1,126,240	3
Current tax liabilities (Notes 4 and 22)	975,011	2	412,493	1
Lease liabilities - current (Notes 4 and 14)	57,494	-	38,177	-
Current portion of long-term bank loans (Notes 16 and 27)	207,030	1	104,276	-
Other current liabilities	15,642		82,160	
Total current liabilities	15,226,493	36	11,347,439	31
NON-CURRENT LIABILITIES				
Long-term bank loans (Notes 4, 16 and 27)	1,195,246	3	997,057	3
Deferred tax liabilities (Notes 4 and 22)	4,453,152	10	4,346,780	12
Lease liabilities - non-current (Notes 4 and 14)	55,179	-	58,798	-
Net defined benefit liabilities (Notes 4 and 18)	103,937	-	160,637	1
Guarantee deposits received	24,808	<u> </u>	26,514	<u> </u>
Total non-current liabilities	5,832,322	13	5,589,786	16
Total liabilities	21,058,815	49	16,937,225	47
EQUITY ATTRIBUTABLE TO OWNERS OF THE CORPORATION				
Ordinary shares	2,989,838	7	2,989,838	9
Capital surplus				
Share premium from issuance of ordinary shares Retained earnings	416,290	1	416,290	1
	2 505 660	0	3,135,227	0
Legal reserve Special reserve	3,595,669 2,464,786	8 6	1,674,362	9 5
Unappropriated earnings	2,404,780 11,783,296	28	12,004,319	34 34
Other equity	(666,194)	<u>(1</u> )	(2,464,786)	<u>(7</u> )
Total equity attributable to owners of the Corporation	20,583,685	49	17,755,250	51
NON-CONTROLLING INTERESTS	910,934	2	816,474	2
Total equity	21,494,619	51	18,571,724	53
TOTAL	<u>\$ 42,553,434</u>	100	<u>\$ 35,508,949</u>	100
	<u>ψ 72,00,404</u>		<u>Ψ υυγυυγ949</u>	100

The accompanying notes are an integral part of the consolidated financial statements.

(With Deloitte & Touche auditors' report dated March 30, 2023)

# CONSOLIDATED STATEMENTS OF COMPREHENSIVE INCOME FOR THE YEARS ENDED DECEMBER 31, 2022 AND 2021 (In Thousands of New Taiwan Dollars, Except Earnings Per Share)

	For the Year Ended December 31				
	2022		2021		
	Amount	%	Amount	%	
SALES (Notes 4, 20 and 26)	\$ 37,003,082	100	\$ 29,391,183	100	
COST OF GOODS SOLD (Notes 9, 21 and 26)	30,611,767	83	25,304,229	86	
GROSS PROFIT	6,391,315	17	4,086,954	14	
UNREALIZED GAIN ON TRANSACTIONS WITH ASSOCIATES (Note 4)	(695,472)	<u>(2</u> )	(186,834)	(1)	
REALIZED GROSS PROFIT	5,695,843	15	3,900,120	13	
OPERATING EXPENSES (Note 21) Selling and marketing expenses General and administrative expenses Total operating expenses	1,180,666 1,077,712 2,258,378	3 <u>3</u> <u>6</u>	1,083,798 1,226,946 2,310,744	4 4 8	
PROFIT FROM OPERATIONS	3,437,465	9	1,589,376	5	
NON-OPERATING INCOME AND EXPENSES Interest income (Notes 4 and 26) Dividend income Other income (Note 26) Net foreign exchange gains (Notes 4 and 31) Loss on fair value changes of financial assets at fair value through profit or loss (Note 4) Share of profit of associates (Notes 4 and 12) Interest expense Other expenses	43,426 2,015 125,184 391,874 (528) 623,962 (77,435) (48,117)	- - 1 - 2 -	$23,906 \\ 1,854 \\ 113,169 \\ 160,694 \\ (5,639) \\ 4,393,265 \\ (47,422) \\ (24,450)$	- - 1 - 15 -	
Total non-operating income and expenses	1,060,381	3	4,615,377	16	
PROFIT BEFORE INCOME TAX	4,497,846	12	6,204,753	21	
INCOME TAX EXPENSE (Notes 4 and 22)	1,043,428	3	1,416,583	5	
NET PROFIT FOR THE YEAR	3,454,418	9	4,788,170	16	

(Continued)

# CONSOLIDATED STATEMENTS OF COMPREHENSIVE INCOME FOR THE YEARS ENDED DECEMBER 31, 2022 AND 2021 (In Thousands of New Taiwan Dollars, Except Earnings Per Share)

	For the Year Ended December 31			
-	2022		2021	
-	Amount	%	Amount	%
OTHER COMPREHENSIVE INCOME (LOSS)(Note 4) Items that will not be reclassified subsequently to profit or loss:				
Remeasurement of defined benefit plans (Note 18) Share of the other comprehensive income (loss) of associates accounted for using the equity	\$ 55,986	-	\$ (56,347)	-
method	(12,139)	-	-	-
Income tax relating to items that will not be reclassified subsequently to profit or loss	(11,197) 32,650	<u> </u>	<u>11,269</u> (45,078)	
Items that may be reclassified subsequently to profit or loss:				
Exchange differences on translating the financial statements of foreign operations Share of the other comprehensive income (loss) of	2,066,927	6	(651,307)	(2)
associates accounted for using the equity method	(236,081) 1,830,846	$\underline{(1)}$	(207,761) (859,068)	<u>(1)</u> (3)
Other comprehensive income (loss) for the year, net of income tax	1,863,496	5	(904,146)	<u>(3</u> )
TOTAL COMPREHENSIVE INCOME FOR THE YEAR	<u>\$ 5,317,914</u>	14	<u>\$ 3,884,024</u>	13
NET PROFIT ATTRIBUTABLE TO: Owners of the Corporation Non-controlling interests	\$ 3,389,063 65,355	9	\$ 4,649,502 <u>138,668</u>	16
	<u>\$ 3,454,418</u>	9	<u>\$ 4,788,170</u>	<u>   16</u>
TOTAL COMPREHENSIVE INCOME ATTRIBUTABLE TO:				
Owners of the Corporation Non-controlling interests	\$ 5,220,305 <u>97,609</u>	14 	\$ 3,814,001 70,023	13
	<u>\$ 5,317,914</u>	14	<u>\$ 3,884,024</u>	13
EARNINGS PER SHARE (Note 23) Basic Diluted	<u>\$ 11.34</u> <u>\$ 11.26</u>		<u>\$ 15.55</u> <u>\$ 15.48</u>	

The accompanying notes are an integral part of the consolidated financial statements.

(With Deloitte & Touche auditors' report dated March 30, 2023)

(Concluded)

CONSOLIDATED STATEMENTS OF CHANGES IN EQUITY FOR THE YEARS ENDED DECEMBER 31, 2022 AND 2021 (In Thousands of New Taiwan Dollars)

			Equity Attribu	itable to Owners of t	he Corporation	
Ι	Ordinary Shares (Note 19)	Capital Surplus Share Premium from Issuance of Ordinary Shares (Note 19)	Ret Legal Reserve	ained Earnings (Not Special Reserve	e 19) Unappropriated Earnings	Other Equity Exchange Differences on Translating the Financial Statements of Foreign Operations
BALANCE AT JANUARY 1, 2021	\$ 2,989,838	\$ 416,290	\$ 2,732,977	\$ 1,163,048	\$ 10,406,346	\$ (1,674,363)
Appropriation of 2020 earnings Legal reserve Special reserve Cash dividends distributed by the Corporation		<u> </u>	402,250	<u> </u>		<u></u>
Net profit for the year ended December 31, 2021	-	-	-	-	4,649,502	-
Other comprehensive income (loss) for the year ended December 31, 2021, net of income tax		<u> </u>	<u> </u>	<u> </u>	(45,078)	(790,423)
Total comprehensive income (loss) for the year ended December 31, 2021		<u>-</u>		<u> </u>	4,604,424	(790,423)
BALANCE AT DECEMBER 31, 2021	2,989,838	416,290	3,135,227	1,674,362	12,004,319	(2,464,786)
Appropriation of 2021 earnings Legal reserve Special reserve Cash dividends distributed by the Corporation			460,442	790,424	(460,442)     (790,424)     (2,391,870)	
Net profit for the year ended December 31, 2022	-	-	-	-	3,389,063	-
Other comprehensive income (loss) for the year ended December 31, 2022, net of income tax	<u>-</u>	<u>-</u>		<u> </u>	32,650	1,798,592
Total comprehensive income (loss) for the year ended December 31, 2022		<u> </u>	<u> </u>		3,421,713	1,798,592
BALANCE AT DECEMBER 31, 2022	<u>\$ 2,989,838</u>	<u>\$ 416,290</u>	<u>\$ 3,595,669</u>	<u>\$ 2,464,786</u>	<u>\$ 11,783,296</u>	<u>\$ (666,194</u> )

The accompanying notes are an integral part of the financial statements.

(With Deloitte & Touche auditors' report dated March 30, 2023)

Total	Non-controlling Interests (Note 11)	Total Equity
<u>\$ 16,034,136</u>	<u>\$ 746,451</u>	<u>\$ 16,780,587</u>
<u>(2,092,887</u> ) 4,649,502	138,668	(2.092.887) 4,788,170
(835,501)	(68,645)	(904,146)
3,814,001	70,023	3,884,024
17,755,250	816,474	18,571,724
<u>(2,391,870)</u> 3,389,063	<u>(3,149</u> ) 65,355	<u>(2,395,019</u> ) 3,454,418
1,831,242	32,254	1,863,496
5,220,305	97,609	5,317,914
<u>\$ 20,583,685</u>	<u>\$ 910,934</u>	<u>\$ 21,494,619</u>

# CONSOLIDATED STATEMENTS OF CASH FLOWS FOR THE YEARS ENDED DECEMBER 31, 2022 AND 2021 (In Thousands of New Taiwan Dollars)

	For the Ye Decem	
	2022	2021
CASH FLOWS FROM OPERATING ACTIVITIES		
Profit before income tax	\$ 4,497,846	\$ 6,204,753
Adjustments for:		. , ,
Depreciation expenses	310,934	274,758
Amortization expenses	18,623	10,170
Expected credit loss recognized on trade receivables	10,666	6,466
Net loss on fair value changes of financial assets at fair value		
through profit or loss	528	5,639
Interest expense	77,435	47,422
Interest income	(43,426)	(23,906)
Dividend income	(2,015)	(1,854)
Share of profit of associates	(623,962)	(4,393,265)
Loss on disposal of property, plant and equipment	747	484
Gain on disposal of investment properties	(18,546)	-
Write-down of inventories	37,414	58,283
Unrealized gain on transactions with associates	695,472	186,834
Unrealized net loss (gain) on foreign currency exchange	9,691	(8,283)
Gain on lease modification	(3)	(1,417)
Changes in operating assets and liabilities Financial assets at fair value through profit or loss	141,404	913,457
Notes receivable	16,632	(9,849)
Trade receivables	(1,794,258)	(267,799)
Other receivables	(53,501)	(4,397)
Inventories	(2,421,032)	(2,943,460)
Other current assets	451,971	(633,103)
Contract liabilities	(334,931)	2,253,911
Notes and trade payables	1,483,275	(663,673)
Other payables	(116,469)	64,860
Other current liabilities	(66,737)	17,280
Net defined benefit liabilities	(714)	(4,101)
Cash generated from operations	2,277,044	1,089,210
Interest received	39,009	19,405
Dividends received	15,966	6,819
Interest paid	(72,057)	(46,176)
Income tax paid	(529,604)	(281,557)
Net cash generated from operating activities	1,730,358	787,701
CASH FLOWS FROM INVESTING ACTIVITIES		
Acquisition of property, plant and equipment	(108,405)	(94,376)
Proceeds from disposal of property, plant and equipment	144	944
Increase in refundable deposits	(1,086)	(860)
-		(Continued)

# CONSOLIDATED STATEMENTS OF CASH FLOWS FOR THE YEARS ENDED DECEMBER 31, 2022 AND 2021 (In Thousands of New Taiwan Dollars)

	For the Year Ended December 31		
	2022	2021	
Payments for intangible assets Payments for investment properties	\$ (673)	\$ (3,051) (485)	
Payments for right-of-use assets	(700)	-	
Proceeds from disposal of investment properties	52,971	-	
Decrease (increase) in other non-current assets	(13,604)	1,847	
Increase in prepayments for equipment	(31,000)	(56,648)	
Net cash used in investing activities	(102,353)	(152,629)	
CASH FLOWS FROM FINANCING ACTIVITIES			
Proceeds from short-term bank loans	2,198,053	1,199,410	
Proceeds from long-term bank loans	316,065	329,438	
Repayments of long-term bank loans	(49,938)	(171,827)	
Refund of guarantee deposits received	(1,015)	(306)	
Repayment of the principal portion of lease liabilities	(56,274)	(46,055)	
Dividends paid to owners of the Corporation	(2,395,019)	(2,092,887)	
Net cash generated from (used in) financing activities	11,872	(782,227)	
EFFECTS OF EXCHANGE RATE CHANGES ON THE BALANCE			
OF CASH AND CASH EQUIVALENTS HELD IN FOREIGN CURRENCIES	99,836	(99,011)	
NET INCREASE (DECREASE) IN CASH AND CASH EQUIVALENTS	1,739,713	(246,166)	
CASH AND CASH EQUIVALENTS AT THE BEGINNING OF THE YEAR	3,684,856	3,931,022	
CASH AND CASH EQUIVALENTS AT THE END OF THE YEAR	<u>\$ 5,424,569</u>	<u>\$ 3,684,856</u>	

The accompanying notes are an integral part of the consolidated financial statements.

(With Deloitte & Touche auditors' report dated March 30, 2023) (Concluded)

## NOTES TO CONSOLIDATED FINANCIAL STATEMENTS FOR THE YEARS ENDED DECEMBER 31, 2022 AND 2021 (In Thousands of New Taiwan Dollars, Unless Stated Otherwise)

## **1. GENERAL INFORMATION**

Merida Industry Co., Ltd. (the "Corporation") was incorporated in September 1972 in the Republic of China (ROC). It manufactures and sells bicycles and related parts.

Shares of the Corporation have been listed on the Taiwan Stock Exchange (TWSE) since September 1992.

The consolidated financial statements of the Corporation and its subsidiaries (the "Group") are presented in the Corporation's functional currency, the New Taiwan dollar.

# 2. APPROVAL OF FINANCIAL STATEMENTS

The consolidated financial statements were approved by the Corporation's board of directors on March 30, 2023.

# 3. APPLICATION OF NEW, AMENDED AND REVISED STANDARDS AND INTERPRETATIONS

a. Initial application of the amendments to the Regulations Governing the Preparation of Financial Reports by Securities Issuers and the International Financial Reporting Standards (IFRS), International Accounting Standards (IAS), IFRIC Interpretations (IFRIC), and SIC Interpretations (SIC) (collectively, the "IFRSs") endorsed and issued into effect by the Financial Supervisory Commission (FSC)

The initial application of the IFRSs endorsed and issued into effect by the FSC did not have a material impact on the Group's accounting policies.

b. The IFRSs endorsed by the FSC for application starting from 2023

New IFRSs	Effective Date Announced by IASB
Amendments to IAS 1 "Disclosure of Accounting Policies"	January 1, 2023 (Note 1)
Amendments to IAS 8 "Definition of Accounting Estimates"	January 1, 2023 (Note 2)
Amendments to IAS 12 "Deferred Tax related to Assets and Liabilities	January 1, 2023 (Note 3)
arising from a Single Transaction"	

Note 1: The amendments will be applied prospectively for annual reporting periods beginning on or after January 1, 2023.

- Note 2: The amendments will be applicable to changes in accounting estimates and changes in accounting policies that occur on or after the beginning of the annual reporting period beginning on or after January 1, 2023.
- Note 3: Except for deferred taxes that were recognized on January 1, 2022 for temporary differences associated with leases and decommissioning obligations, the amendments were applied prospectively to transactions that occurred on or after January 1, 2022.

As of the date the consolidated financial statements were authorized for issue, the Group has assessed that the application of the above standards and interpretations will not have a material impact on the Group's financial position and financial performance.

c. New IFRSs in issue but not yet endorsed and issued into effect by the FSC

New IFRSs	Effective Date Announced by IASB (Note 1)
Amendments to IFRS 10 and IAS 28 "Sale or Contribution of Assets between an Investor and its Associate or Joint Venture"	To be determined by IASB
Amendments to IFRS 16 "Leases Liability in a Sale and Leaseback"	January 1, 2024 (Note 2)
IFRS 17 "Insurance Contracts"	January 1, 2023
Amendments to IFRS 17	January 1, 2023
Amendments to IFRS 17 "Initial Application of IFRS 9 and IFRS 17 - Comparative Information"	January 1, 2023
Amendments to IAS 1 "Classification of Liabilities as Current or Non- current"	January 1, 2024
Amendments to IAS 1 "Non-current Liabilities with Covenants"	January 1, 2024

Note 1: Unless stated otherwise, the above New IFRSs are effective for annual reporting periods beginning on or after their respective effective dates.

Note 2: A seller-lessee shall apply the Amendments to IFRS 16 retrospectively to sale and leaseback transactions entered into after the date of initial application of IFRS 16.

As of the date the consolidated financial statements were authorized for issue, the Group is continuously assessing the possible impact of the application of the above standards and interpretations on the Group's financial position and financial performance and will disclose the relevant impact when the assessment is completed.

# 4. SUMMARY OF SIGNIFICANT ACCOUNTING POLICIES

a. Statement of compliance

The consolidated financial statements have been prepared in accordance with the Regulations Governing the Preparation of Financial Reports by Securities Issuers and IFRSs as endorsed and issued into effect by the FSC.

b. Basis of preparation

The consolidated financial statements have been prepared on the historical cost basis except for financial instruments that are measured at fair value, and net defined benefit liabilities that are measured at the present value of the defined benefit obligation less the fair value of plan assets.

The fair value measurements are grouped into Levels 1 to 3 based on the degree to which the fair value measurement inputs are observable and based on the significance of the inputs to the fair value measurement in its entirety, which are described as follows:

- 1) Level 1 inputs are quoted prices (unadjusted) in active markets for identical assets or liabilities;
- 2) Level 2 inputs are inputs other than quoted prices included within Level 1 that are observable for an asset or liability, either directly (i.e., as prices) or indirectly (i.e., derived from prices); and
- 3) Level 3 inputs are unobservable inputs for an asset or liability.

c. Classification of current and non-current assets and liabilities

Current assets include:

- 1) Assets held primarily for the purpose of trading;
- 2) Assets expected to be realized within 12 months after the reporting period; and
- 3) Cash and cash equivalents unless the asset is restricted from being exchanged or used to settle a liability for at least 12 months after the reporting period.

Current liabilities include:

- 1) Liabilities held primarily for the purpose of trading;
- 2) Liabilities due to be settled within 12 months after the reporting period; and
- 3) Liabilities for which the Group does not have an unconditional right to defer settlement for at least 12 months after the reporting period.

Assets and liabilities that are not classified as current are classified as non-current.

d. Basis of consolidation

The consolidated financial statements incorporate the financial statements of the Corporation and the entities controlled by the Corporation (i.e., its subsidiaries).

Income and expenses of subsidiaries acquired or disposed of during the period are included in the consolidated statement of profit or loss and other comprehensive income from the effective dates of acquisitions up to the effective dates of disposal, as appropriate.

When necessary, adjustments are made to the financial statements of subsidiaries to bring their accounting policies into line with those used by the Corporation.

All intra-group transactions, balances, income and expenses are eliminated in full upon consolidation. Total comprehensive income of subsidiaries is attributed to the owners of the Corporation and to the non-controlling interests even if this results in the non-controlling interests having a deficit balance.

Changes in the Group's ownership interests in subsidiaries that do not result in the Group losing control over the subsidiaries are accounted for as equity transactions. The carrying amounts of the Group interests and the non-controlling interests are adjusted to reflect the changes in their relative interests in the subsidiaries. Any difference between the amount by which the non-controlling interests are adjusted and the fair value of the consideration paid or received is recognized directly in equity and attributed to the owners of the Corporation.

See Note 11, and Tables 8 and 9 following the Notes to Consolidated Financial Statements for detailed information on subsidiaries (including percentages of ownership and main businesses).

e. Foreign currencies

In preparing the financial statements of each individual group entity, transactions in currencies other than the entity's functional currency (i.e., foreign currencies) are recognized at the rates of exchange prevailing at the dates of the transactions.

At the end of each reporting period, monetary items denominated in foreign currencies are retranslated at the rates prevailing at that date. Exchange differences on monetary items arising from settlement or translation are recognized in profit or loss in the period in which they arise.

Non-monetary items that are measured at historical cost in a foreign currency are translated using the exchange rate at the date transaction.

For the purpose of presenting the consolidated financial statements, the functional currencies of the group entities (including subsidiaries and associates, in other countries that use currencies which are different from the currency of the Corporation) are translated into the presentation currency, the New Taiwan dollar, as follows: Assets and liabilities are translated at the exchange rates prevailing at the end of the reporting period; and income and expense items are translated at the average exchange rates for the period. The resulting currency translation differences are recognized in other comprehensive income (attributed to the owners of the Corporation and non-controlling interests as appropriate).

#### f. Inventories

Inventories consist of raw materials, supplies, work-in-progress and finished goods and are stated at the lower of cost or net realizable value. Inventory write-downs are made by item, except where it may be appropriate to group similar or related items. The net realizable value is the estimated selling price of inventories less all estimated costs of completion and costs necessary to make the sale. Inventories are recorded at their weighted-average costs on the balance sheet date.

g. Investments in associates

An associate is an entity over which the Group has significant influence and which is neither a subsidiary nor an interest in a joint venture.

The Group uses the equity method to account for its investments in associates.

Under the equity method, investments in an associate are initially recognized at cost and adjusted thereafter to recognize the Group's share of the profit or loss and other comprehensive income of the associate. The Group also recognizes the changes in the Group's share of equity of associates.

Any excess of the cost of acquisition over the Group's share of the net fair value of the identifiable assets and liabilities of an associate at the date of acquisition is recognized as goodwill, which is included within the carrying amount of the investment and is not amortized. Any excess of the Group's share of the net fair value of the identifiable assets and liabilities over the cost of acquisition, after reassessment, is recognized immediately in profit or loss.

When the Group subscribes for additional new shares of an associate at a percentage different from its existing ownership percentage, the resulting carrying amount of the investment differs from the amount of the Group's proportionate interest in the associate. The Group records such a difference as an adjustment to investments with the corresponding amount charged or credited to capital surplus - changes in capital surplus from investments in associates. If the Group's ownership interest is reduced due to its additional subscription of the new shares of an associate, the proportionate amount of the gains or losses previously recognized in other comprehensive income in relation to that associate is reclassified to profit or loss on the same basis as would be required if the investee had directly disposed of the related assets or liabilities. When the adjustment should be debited to capital surplus, but the capital surplus recognized from investments accounted for using the equity method is insufficient, the shortage is debited to retained earnings.

When the Group's share of losses of an associate equals or exceeds its interest in that associate (which includes any carrying amount of the investment accounted for using the equity method and long-term interests that, in substance, form part of the Group's net investment in the associate), the Group discontinues recognizing its share of further losses. Additional losses and liabilities are recognized only

to the extent that the Group has incurred legal obligations, or constructive obligations, or made payments on behalf of that associate.

The entire carrying amount of an investment (including goodwill) is tested for impairment as a single asset by comparing its recoverable amount with its carrying amount. Any impairment loss recognized is not allocated to any assets, including goodwill that forms part of the carrying amount of the investment. Any reversal of that impairment loss is recognized to the extent that the recoverable amount of the investment subsequently increases.

When a group entity transacts with its associate, profits and losses resulting from the transactions with the associate are recognized in the Group' consolidated financial statements only to the extent of interests in the associate that are not related to the Group.

h. Property, plant and equipment

Property, plant and equipment are stated at cost less accumulated depreciation and accumulated impairment loss.

Property, plant and equipment in the course of construction are measured at cost less any recognized impairment loss. Costs include professional fees and borrowing costs eligible for capitalization. Samples produced when testing whether an item of property, plant and equipment is functioning properly before that asset reaches its intended use are measured at the lower of cost or net realizable value, and any proceeds from selling and the cost are recognized in profit or loss. Such assets are depreciated and classified into the appropriate categories of property, plant and equipment when completed and ready for their intended uses.

The depreciation of property, plant and equipment is recognized using the straight-line method. Each significant part is depreciated separately. The estimated useful lives, residual values and depreciation method are reviewed at the end of each reporting period, with the effects of any changes in the estimates accounted for on a prospective basis.

On derecognition of an item of property, plant and equipment, the difference between the sales proceeds and the carrying amount of the asset is recognized in profit or loss.

i. Investment properties

Investment properties are properties held to earn rentals and/or for capital appreciation.

Investment properties are initially measured at cost, including transaction costs. Subsequent to initial recognition, investment properties are measured at cost less accumulated depreciation and accumulated impairment loss. Depreciation is recognized using the straight-line method.

On derecognition of an investment property, the difference between the net disposal proceeds and the carrying amount of the asset is included in profit or loss.

j. Goodwill

Goodwill arising from the acquisition of a business is carried at cost as established at the date of acquisition of the business less accumulated impairment loss.

For the purposes of impairment testing, goodwill is allocated to each of the Group's cash-generating units or groups of cash-generating units (referred to as "cash-generating units") that is expected to benefit from the synergies of the combination.

A cash-generating unit to which goodwill has been allocated is tested for impairment annually, or more frequently when there is any indication that the unit may be impaired, by comparing its carrying amount, including the attributed goodwill, with its recoverable amount. However, if the goodwill allocated to a cash-generating unit was acquired in a business combination during the current annual period, that unit shall be tested for impairment before the end of the current annual period. If the recoverable amount of the cash-generating unit is less than its carrying amount, the impairment loss is allocated first to reduce the carrying amount of any goodwill allocated to the unit and then pro rata to the other assets of the unit based on the carrying amount of each asset in the unit. Any impairment loss is recognized directly in profit or loss. Any impairment loss recognized on goodwill is not reversed in subsequent periods.

k. Intangible assets

Intangible assets with finite useful lives that are acquired separately are initially measured at cost and subsequently measured at cost less accumulated amortization. Amortization is recognized on a straight-line basis. The estimated useful lives, residual values, and amortization methods are reviewed at the end of each reporting period, with the effect of any changes in the estimates accounted for on a prospective basis.

On derecognition of an intangible asset, the difference between the net disposal proceeds and the carrying amount of the asset is recognized in profit or loss.

1. Impairment of property, plant and equipment, right-of-use assets, investment properties and intangible assets other than goodwill

At the end of each reporting period, the Group reviews the carrying amounts of its property, plant and equipment, right-of-use assets, investment properties and intangible assets other than goodwill to determine whether there is any indication that those assets have suffered any impairment loss. If any such indication exists, the recoverable amount of the asset is estimated in order to determine the extent of the impairment loss. When it is not possible to estimate the recoverable amount of an individual asset, the Group estimates the recoverable amount of the cash-generating unit to which the asset belongs. Corporate assets are allocated to the individual cash-generating units on a reasonable and consistent basis of allocation.

The recoverable amount is the higher of fair value less costs to sell and value in use. If the recoverable amount of an asset or cash-generating unit is estimated to be less than its carrying amount, the carrying amount of the asset or cash-generating unit is reduced to its recoverable amount, with the resulting impairment loss recognized in profit or loss.

When an impairment loss is subsequently reversed, the carrying amount of the corresponding asset or cash-generating unit is increased to the revised estimate of its recoverable amount, but only to the extent of the carrying amount (less amortization and depreciation) that would have been determined had no impairment loss been recognized on the asset or cash-generating unit in prior years. A reversal of an impairment loss is recognized in profit or loss.

m. Financial instruments

Financial assets and financial liabilities are recognized when a group entity becomes a party to the contractual provisions of the instruments.

Financial assets and financial liabilities are initially measured at fair value. Transaction costs that are directly attributable to the acquisition or issuance of financial assets and financial liabilities (other than financial assets and financial liabilities at FVTPL) are added to or deducted from the fair value of the financial assets or financial liabilities, as appropriate, on initial recognition. Transaction costs directly attributable to the acquisition of financial assets or financial liabilities at FVTPL are recognized immediately in profit or loss.

#### 1) Financial assets

All regular way purchases or sales of financial assets are recognized and derecognized on a trade date basis.

a) Measurement categories

Financial assets are classified into the following categories: financial assets at FVTPL, financial assets at amortized cost and investments in equity instruments at FVTOCI.

i. Financial assets at FVTPL

Financial assets are classified as at FVTPL when such financial assets are mandatorily classified as at FVTPL. Financial assets mandatorily classified as at FVTPL include investments in equity instruments which are not designated as at FVTOCI and debt instruments that do not meet the amortized cost criteria or the FVTOCI criteria.

Financial assets at FVTPL are subsequently measured at fair value, and any dividends, interest earned and remeasurement gains or losses on such financial assets are recognized in gains or losses. Fair value is determined in the manner described in Note 25.

ii. Financial assets at amortized cost

Financial assets that meet the following conditions are subsequently measured at amortized cost:

- i) The financial asset is held within a business model whose objective is to hold financial assets in order to collect contractual cash flows; and
- ii) The contractual terms of the financial asset give rise on specified dates to cash flows that are solely payments of principal and interest on the principal amount outstanding.

Subsequent to initial recognition, financial assets at amortized cost, including cash and cash equivalents, notes receivable, trade receivables, other receivables and refundable deposits at amortized cost, are measured at amortized cost, which equals the gross carrying amount determined using the effective interest method less any impairment loss. Exchange differences are recognized in profit or loss.

Interest income is calculated by applying the effective interest rate to the gross carrying amount of such a financial asset, except for:

- i) Purchased or originated credit-impaired financial assets, for which interest income is calculated by applying the credit-adjusted effective interest rate to the amortized cost of such financial assets; and
- ii) Financial assets that are not credit-impaired on purchase or origination but have subsequently become credit-impaired, for which interest income is calculated by applying the effective interest rate to the amortized cost of such financial assets in subsequent reporting periods.

A financial asset is credit impaired when one or more of the following events have occurred:

- i) Significant financial difficulty of the issuer or the borrower;
- ii) Breach of contract, such as a default;

- iii) It is becoming probable that the borrower will enter bankruptcy or undergo a financial reorganization; or
- iv) The disappearance of an active market for that financial asset because of financial difficulties.

Cash equivalents include time deposits with original maturities within 3 months from the date of acquisition, which are highly liquid, readily convertible to a known amount of cash and are subject to an insignificant risk of changes in value. These cash equivalents are held for the purpose of meeting short-term cash commitments.

iii. Investments in equity instruments at FVTOCI

On initial recognition, the Group may make an irrevocable election to designate investments in equity instruments as at FVTOCI. Designation as at FVTOCI is not permitted if the equity investment is held for trading or if it is contingent consideration recognized by an acquirer in a business combination.

Investments in equity instruments at FVTOCI are subsequently measured at fair value with gains and losses arising from changes in fair value recognized in other comprehensive income and accumulated in other equity. The cumulative gain or loss will not be reclassified to profit or loss on disposal of the equity investments; instead, it will be transferred to retained earnings.

Dividends on these investments in equity instruments are recognized in profit or loss when the Group's right to receive the dividends is established, unless the dividends clearly represent a recovery of part of the cost of the investment.

b) Impairment of financial assets

The Group recognizes a loss allowance for expected credit losses on financial assets at amortized cost (including trade receivables).

The Group always recognizes lifetime expected credit losses (ECLs) for trade receivables. For all other financial instruments, the Group recognizes lifetime ECLs when there has been a significant increase in credit risk since initial recognition. If, on the other hand, the credit risk on a financial instrument has not increased significantly since initial recognition, the Group measures the loss allowance for that financial instrument at an amount equal to 12-month ECLs.

Expected credit losses reflect the weighted average of credit losses with the respective risks of default occurring as the weights. Lifetime ECLs represent the expected credit losses that will result from all possible default events over the expected life of a financial instrument. In contrast, 12-month ECLs represent the portion of lifetime ECLs that is expected to result from default events on a financial instrument that are possible within 12 months after the reporting date.

For internal credit risk management purposes, the Group determines that the following situations indicate that a financial asset is in default (without taking into account any collateral held by the Group):

- i. Internal or external information show that the debtor is unlikely to pay its creditors.
- ii. When a financial asset is more than 360 days past due unless the Group has reasonable and corroborative information to support a more lagged default criterion.

The impairment loss of all financial assets is recognized in profit or loss by a reduction in their carrying amounts through a loss allowance account.

c) Derecognition of financial assets

The Group derecognizes a financial asset only when the contractual rights to the cash flows from the asset expire or when it transfers the financial asset and substantially all the risks and rewards of ownership of the asset to another party.

On derecognition of a financial asset at amortized cost in its entirety, the difference between the asset's carrying amount and the sum of the consideration received and receivable is recognized in profit or loss. However, on derecognition of an investment in an equity instrument at FVTOCI, the cumulative gain or loss which had been recognized in other comprehensive income is transferred directly to retained earnings, without recycling through profit or loss.

2) Equity instruments

Debt and equity instruments issued by the Group are classified as either financial liabilities or as equity in accordance with the substance of the contractual arrangements and the definitions of a financial liability and an equity instrument.

Equity instruments issued by the Group are recognized at the proceeds received, net of direct issue costs.

The repurchase of the Corporation's own equity instruments is recognized in and deducted directly from equity, and its carrying amounts are calculated based on weighted average by share types. No gain or loss is recognized in profit or loss on the purchase, sale, issuance or cancellation of the Corporation's own equity instruments.

- 3) Financial liabilities
  - a) Subsequent measurement

All financial liabilities are measured at amortized cost using the effective interest method.

b) Derecognition of financial liabilities

The difference between the carrying amount of a financial liability derecognized and the consideration paid, including any non-cash assets transferred or liabilities assumed, is recognized in profit or loss.

4) Derivative financial instruments

The Group enters into a variety of derivative financial instruments to manage its exposure to foreign exchange rate risks, including foreign exchange forward contracts.

Derivatives are initially recognized at fair value at the date on which the derivative contracts are entered into and are subsequently remeasured to their fair value at the end of each reporting period. The resulting gain or loss is recognized in profit or loss immediately. When the fair value of a derivative financial instrument is positive, the derivative is recognized as a financial asset; when the fair value of a derivative financial instrument is negative, the derivative is recognized as a financial liability.

#### n. Revenue recognition

The Group identifies contracts with customers, allocates the transaction price to the performance obligations and recognizes revenue when performance obligations are satisfied.

For contracts where the period between the date on which the Group transfers a promised good or service to a customer and the date on which the customer pays for that good or service is one year or less, the Group does not adjust the promised amount of consideration for the effects of a significant financing component.

Revenue from the sale of goods is recognized as revenue when the goods are delivered to the customer's specific location or when the goods are shipped, because it is the time when the customer has full discretion over the manner of distribution and bears the risks. Trade receivables are recognized concurrently. The transaction price received is recognized as a contract liability until the goods have been delivered to the customer.

The Group does not recognize revenue on materials delivered to subcontractors because this delivery does not involve a transfer of control.

#### o. Leases

At the inception of a contract, the Group assesses whether the contract is, or contains, a lease.

1) The Group as lessor

Leases are classified as finance leases whenever the terms of a lease transfer substantially all the risks and rewards of ownership to the lessee. All other leases are classified as operating leases.

Lease payments (less any lease incentives payable) from operating leases are recognized as income on a straight-line basis over the terms of the relevant leases. Initial direct costs incurred in obtaining operating leases are added to the carrying amounts of the underlying assets and recognized as expenses on a straight-line basis over the lease terms.

2) The Group as lessee

The Group recognizes right-of-use assets and lease liabilities for all leases at the commencement date of a lease, except for short-term leases and low-value asset leases accounted for applying a recognition exemption where lease payments are recognized as expenses on a straight-line basis over the lease terms.

Right-of-use assets are initially measured at cost, which comprises the initial measurement of lease liabilities adjusted for lease payments made at or before the commencement date, plus any initial direct costs incurred and an estimate of costs needed to restore the underlying assets, and less any lease incentives received. Right-of-use assets are subsequently measured at cost less accumulated depreciation and impairment losses and adjusted for any remeasurement of the lease liabilities. Right-of-use assets are presented on a separate line in the consolidated balance sheets.

Right-of-use assets are depreciated using the straight-line method from the commencement dates to the earlier of the end of the useful lives of the right-of-use assets or the end of the lease terms.

Lease liabilities are initially measured at the present value of the lease payments, which comprise fixed payments. The lease payments are discounted using the interest rate implicit in a lease, if that rate can be readily determined. If that rate cannot be readily determined, the Group uses the lessee's incremental borrowing rate.

Subsequently, lease liabilities are measured at amortized cost using the effective interest method, with interest expense recognized over the lease terms. When there is a change in future lease payments resulting from a change in a lease term the Group remeasures the lease liabilities with a corresponding adjustment to the right-of-use-assets. However, if the carrying amount of the right-of-use assets is reduced to zero, any remaining amount of the remeasurement is recognized in profit or loss. Lease liabilities are presented on a separate line in the consolidated balance sheets.

- p. Employee benefits
  - 1) Short-term employee benefits

Liabilities recognized in respect of short-term employee benefits are measured at the undiscounted amount of the benefits expected to be paid in exchange for the related services.

2) Retirement benefits

Payments to defined contribution retirement benefit plans are recognized as expenses when employees have rendered services entitling them to the contributions.

Defined benefit costs (including service costs, net interest and remeasurement) under the defined retirement benefit plans are determined using the projected unit credit method. Service costs and net interest on the net defined benefit liabilities are recognized as employee benefits expenses in the period in which they occur. Remeasurement, comprising actuarial gains and losses and the return on plan assets (excluding interest), is recognized in other comprehensive income in the period in which it occurs. Remeasurement recognized in other comprehensive income is reflected immediately in retained earnings and will not be reclassified to profit or loss. Net defined benefit liabilities represent the actual deficit in the Group's defined benefit plans.

q. Taxation

Income tax expense represents the sum of the tax currently payable and deferred tax.

1) Current tax

Income tax payable (refundable) is based on taxable profit (loss) for the year determined according to the applicable tax laws of each tax jurisdiction.

According to the Income Tax Act in the ROC, an additional tax on unappropriated earnings is provided for in the year the shareholders approve to retain earnings.

Adjustments of prior years' tax liabilities are added to or deducted from the current year's tax provision.

2) Deferred tax

Deferred tax is calculated on temporary differences between the carrying amounts of assets and liabilities and the corresponding tax bases used in the computation of taxable profit.

Deferred tax liabilities are generally recognized for all taxable temporary differences. Deferred tax assets are generally recognized for all deductible temporary differences and research and development expenditures to the extent that it is probable that taxable profits will be available against which those deductible temporary differences can be utilized.

Deferred tax liabilities are recognized for taxable temporary differences associated with investments in subsidiaries and associates, except where the Group is able to control the reversal of the temporary difference and it is probable that the temporary difference will not reverse in the foreseeable future. Deferred tax assets arising from deductible temporary differences associated with such investments are only recognized to the extent that it is probable that there will be sufficient taxable profits against which to utilize the benefits of the temporary differences and that they are expected to reverse in the foreseeable future.

The carrying amount of deferred tax assets is reviewed at the end of each reporting period and reduced to the extent that it is no longer probable that sufficient taxable profits will be available to allow all or part of the assets to be recovered. A previously unrecognized deferred tax asset is also reviewed at the end of each reporting period and recognized to the extent that it has become probable that future taxable profit will allow the deferred tax asset to be recovered.

Deferred tax liabilities and assets are measured at the tax rates that are expected to apply in the period in which liabilities are settled or assets are realized, based on tax rates and tax laws that have been enacted or substantively enacted by the end of the reporting period. The measurement of deferred tax liabilities and assets reflects the tax consequences that would follow from the manner in which the Group expects, at the end of the reporting period, to recover or settle the carrying amount of its assets and liabilities.

3) Current and deferred tax for the year

Current and deferred tax are recognized in profit or loss, except when they relate to items that are recognized in other comprehensive income or directly in equity, in which case, the current and deferred tax are also recognized in other comprehensive income or directly in equity, respectively.

## 5. CRITICAL ACCOUNTING JUDGMENTS AND KEY SOURCES OF ESTIMATION UNCERTAINTY

In the application of the Group's accounting policies, management is required to make judgments, estimations and assumptions on the carrying amounts of assets and liabilities that are not readily apparent from other sources. The estimates and associated assumptions are based on historical experience and other factors that are considered relevant. Actual results may differ from these estimates.

The Group considers the possible impact of the recent development of the COVID-19 and its economic environment implications when making its critical accounting estimates on cash flows, growth rates, discount rates, profitability, etc. The estimates and underlying assumptions are reviewed on an ongoing basis. Revisions to accounting estimates are recognized in the period in which the estimates are revised if the revisions affect only that period or in the period of the revisions and future periods if the revisions affect both current and future periods.

#### 6. CASH AND CASH EQUIVALENTS

	December 31	
	2022	2021
Cash on hand Checking accounts and demand deposits Cash equivalents	\$ 2,389 4,960,798	\$ 2,105 3,287,496
Time deposits with original maturities of 3 months or less	461,382	395,255
	<u>\$ 5,424,569</u>	<u>\$ 3,684,856</u>
Time deposit interest rate per annum (%)	2.03-2.10	1.89-2.10

#### 7. FINANCIAL INSTRUMENTS AT FAIR VALUE THROUGH PROFIT OR LOSS

	December 31		
	2022	2021	
Financial assets			
Non-derivative financial assets Mutual funds	\$ 461,590	\$ 600,202	
Domestic listed shares	41,115	44,436	
Financial assets at FVTPL - current	<u>\$ 502,705</u>	<u>\$ 644,638</u>	

#### 8. TRADE RECEIVABLES

	December 31	
	2022	2021
Trade receivables Less: Allowance for impairment loss	\$ 3,864,642 (17,294)	\$ 2,075,285 (13,686)
	<u>\$ 3,847,348</u>	<u>\$ 2,061,599</u>

In principle, the payment term granted to customers is 90 days from the invoice date and D/A or O/A of 60 to 180 days. The Group adopted a policy of only dealing with creditworthy counterparties and obtaining sufficient collateral, where appropriate, as a means of mitigating the risk of financial loss from defaults. The Group uses other publicly available financial information or its own trading records to rate its major customers. The Group's exposure and the credit ratings of its counterparties are continuously monitored.

In order to minimize credit risk, the management of the Group has delegated a team responsible for determining credit limits, credit approvals and other monitoring procedures to ensure that follow-up action is taken to recover overdue debts. In addition, the Group reviews the recoverable amount of each individual trade debt at the end of the reporting period to ensure that adequate allowance is made for possible irrecoverable amounts. In this regard, the management believes the Group's credit risk was significantly reduced.

The Group measures the loss allowance for trade receivables at an amount equal to lifetime ECLs. The expected credit losses on trade receivables are estimated using a provision matrix prepared by reference to the past default experience of the customer, the customer's current financial position, economic condition of the industry in which the customer operates, as well as the GDP forecasts and industry outlook. The Group determines the expected credit loss rate by reference to the past due days of trade receivables.

The Group writes off a trade receivable when there is information indicating that the debtor is in severe financial difficulty and there is no realistic prospect of recovery. For trade receivables that have been written off, the Group continues to engage in enforcement activity to attempt to recover the receivables due. Where recoveries are made, these are recognized in profit or loss.

The following table details the loss allowance of trade receivables of the Group:

#### December 31, 2022

	Not Past Due	Past Due Within 3 Months	Total
Expected credit loss rate	0%-1%	3%	
Gross carrying amount Loss allowance (Lifetime ECLs)	\$ 3,822,848 (16,040)	\$ 41,794 (1,254)	\$ 3,864,642 (17,294)
Amortized cost	<u>\$ 3,806,808</u>	<u>\$ 40,540</u>	<u>\$ 3,847,348</u>

#### December 31, 2021

	Not Past Due	Past Due Within 3 Months	Total
Expected credit loss rate	0%-1%	3%	
Gross carrying amount Loss allowance (Lifetime ECLs)	\$ 2,036,380 (12,519)	\$ 38,905 (1,167)	\$ 2,075,285 (13,686)
Amortized cost	<u>\$ 2,023,861</u>	<u>\$ 37,738</u>	<u>\$ 2,061,599</u>

The movements of the loss allowance of trade receivables were as follows:

	For the Year Ended December 31		cember 31	
		2022		2021
Balance at January 1	\$	13,686	\$	18,651
Net remeasurement of loss allowance		10,666		6,466
Amounts written off		(7,262)		(10,015)
Foreign exchange differences		204		(1,416)
Balance at December 31	<u>\$</u>	17,294	<u>\$</u>	13,686

#### 9. INVENTORIES

	December 31	
	2022	2021
Finished goods	\$ 4,488,736	\$ 2,934,418
Work in progress	397,876	349,771
Raw materials and supplies	5,212,752	4,340,965
Inventory in transit	135,685	100,971
	<u>\$10,235,049</u>	<u>\$ 7,726,125</u>

The cost of inventories recognized as cost of goods sold for the years ended December 31, 2022 and 2021 was \$30,611,767 thousand and \$25,304,229 thousand, respectively. The cost of goods sold for the years ended December 31, 2022 and 2021 included inventory write-downs of \$37,414 thousand and \$58,283 thousand, respectively.

Inventories pledged as collateral for bank borrowings are set out in Note 27.

#### 10. FINANCIAL ASSETS AT FAIR VALUE THROUGH OTHER COMPREHENSIVE INCOME

	December 31	
	2022	2021
Financial assets - non-current		
Domestic unlisted ordinary shares	<u>\$ 3,400</u>	<u>\$ 3,400</u>

These investments in equity instruments are not held for trading. Instead, they are held for medium to longterm strategic purposes. Accordingly, the management elected to designate these investments in equity instruments as at FVTOCI as they believe that recognizing short-term fluctuations in these investments' fair value in profit or loss would not be consistent with the Group's strategy of holding these investments for long-term purposes.

#### **11. SUBSIDIARIES**

a. Subsidiaries included in the consolidated financial statements

		Propor Owners	tion of hip (%)
		Decem	ber 31
Investor	Investee	2022	2021
The Corporation	Merida International (B.V.I.) Ltd. ("Merida B.V.I.")	100	100
	Merida & Centurion Germany GmbH (Merida & Centurion)	51	51
	Merida Benelux B.V. ("Merida Benelux")	60	60
	Merida Polska Sp.z.o.o ("Merida Polska")	74	74
	Merida Bicycles Ltd. ("Merida U.K.")	81	81
	Merida Japan Co., Ltd. ("Merida Japan")	90	90
	Merida Norge As. ("Merida Norge")	75	75
Merida B.V.I.	Merida Industry (Hong Kong) Co., Ltd. ("Merida Hong Kong")	100	100
	Merida International (SAMOA) Ltd. ("Merida SAMOA")	70	70
Merida Hong Kong	Merida Bicycle (China) Co., Ltd. ("Merida China")	100	100
	Merida Bicycle (Shandong) Co., Ltd. ("Merida Shandong")	100	100
Merida SAMOA	Merida Bicycle (Jiangsu) Ltd. ("Merida Jiangsu")	100	100
Merida Norge	Merida Sverige AB ("Sverige")	100	100
Merida Japan	Miyata Cycle Co., Ltd. ("Miyata")	100	100
Merida & Centurion	Merida Europe GmbH	100	100
	Merida R&D Center GmbH	100	100

Refer to Tables 8 and 9 for the nature of activities, principal places of business and countries of incorporation of the subsidiaries.

b. Details of subsidiaries that have material non-controlling interests

		Proportion of Ownership and Voting Rights Held by Non- controlling Interests (%)	
		December 31	
	Name of Subsidiary	2022	2021
Merida SAMOA		30	30

Summarized financial information in respect of Merida SAMOA and subsidiaries that have material non-controlling interests is set out below. The summarized financial information below represents amounts before intragroup eliminations.

	December 31	
	2022	2021
Current assets Non-current assets Current liabilities Non-current liabilities	\$ 881,972 731,147 (553,780) (557,037)	\$ 658,465 770,708 (481,176) (397,048)
Equity	<u>\$ 502,302</u>	<u>\$ 550,949</u>
Equity attributable to: Owners of Merida SAMOA Non-controlling interests of Merida SAMOA	\$ 351,611 <u>150,691</u> <u>\$ 502,302</u> For the Year End	\$ 385,664 <u>165,285</u> <u>\$ 550,949</u> ed December 31
	2022	2021
Revenue	<u>\$ 1,687,949</u>	<u>\$ 988,347</u>
Net loss for the year Other comprehensive income (loss) for the year	\$ (61,767) (43,979)	\$ (120,948) <u>12,822</u>
Total comprehensive loss for the year	<u>\$ (105,746</u> )	<u>\$ (108,126</u> )
Loss attributable to: Owners of Merida SAMOA Non-controlling interests of Merida SAMOA	\$ (43,237) (18,530) <u>\$ (61,767</u> )	\$ (84,664) (36,284) <u>\$ (120,948</u> )
Total comprehensive loss attributable to: Owners of Merida SAMOA Non-controlling interests of Merida SAMOA	\$ (74,022) (31,724) \$ (105,746)	\$ (75,688) (32,438) <u>\$ (108,126)</u> (Continued)

	For the Year Ended December 31	
	2022	2021
Net cash inflow (outflow) from:		
Operating activities	\$ (123,790)	\$ (57,892)
Investing activities	(24,583)	(17,421)
Financing activities	31,994	187,566
Net cash inflow (outflow)	<u>\$ (116,379)</u>	<u>\$ 112,253</u> (Concluded)

#### 12. INVESTMENTS ACCOUNTED FOR USING THE EQUITY METHOD

	December 31		
	2022	2021	
Unlisted shares			
Specialized Bicycle Components Holding Company, Inc. (Formerly:			
Specialized Bicycle Components, Inc.)	\$18,650,181	\$17,065,507	
SAIL & SURF Produktion-und Handelsgesellschaft m.b.H.			
("SAIL & SURF")	121,710	122,672	
Merida Bikes SWE, S.A ("Merida Bikes SWE")	34,356	77,185	
Merida Czech s.r.o ("Merida Czech")	56,395	52,107	
Merida Slovakia s.r.o ("Merida Slovakia")	26,453	26,362	
Merida Korea Inc. ("Merida Korea")	7,000	12,881	
WideDoctor (International) Enterprise Co., Ltd. ("WideDoctor")	1,866	3,078	
Merida Italy S.r.a ("Merida Italy")	21,897	13,230	
	<u>\$18,919,858</u>	<u>\$17,373,022</u>	

The proportion of ownership and voting rights of investments in associates for the Group was as follows:

	December 31	
	2022	2021
SBC	35%	35%
SAIL & SURF	40%	40%
Merida Bikes SWE	36%	36%
Merida Czech	45%	45%
Merida Slovakia	30%	30%
Merida Korea	40%	40%
WideDoctor	26%	26%
Merida Italy	27%	27%

Refer to Table 8 "Information on Investees" following the Notes to Consolidated Financial Statements for the nature of activities, principal place of business and country of incorporation of the Group's associates.

The aggregate financial information of associates is as follows:

	For the Year Ended December 31		
	2022	2021	
The Group's share of:			
Profit for the year	\$ 623,962	\$ 4,393,265	
Other comprehensive loss for the year	(248,220)	(207,761)	
Total comprehensive income for the year	<u>\$ 375,742</u>	<u>\$ 4,185,504</u>	

## 13. PROPERTY, PLANT AND EQUIPMENT

			For the Ye	ar Ended Decembe	r 31, 2022		
	Land	Buildings	Machinery and Equipment	Transportation Equipment	Miscellaneous Equipment	Construction in Progress	Total
Cost							
Balance at January 1 Additions Disposals Reclassifications Effects of foreign currency exchange differences	\$ 475,938 - 3,452 7	\$ 2,720,402 23,512 (3,259) - 55,023	\$ 1,255,144 20,944 (27,312) 31,705 12,896	\$ 37,205 29 (278) - 143	\$ 229,918 56,261 (17,688) 19,101 2,000	\$ 495 7,659 - - 56	\$ 4,719,102 108,405 (48,537) 54,258 70,125
Balance at December 31	<u>\$ 479,397</u>	\$ 2,795,678	\$ 1,293,377	\$ 37,099	\$ 289,592	\$ 8,210	\$ 4,903,353
Accumulated depreciation							
Balance at January 1 Additions Disposals Effects of foreign currency exchange differences	\$ - - -	\$ 1,136,969 112,284 (3,142) 	\$ 892,415 90,225 (26,816) 9,791	\$ 27,515 1,674 (278) 95	\$ 172,208 42,515 (17,410) <u>1,705</u>	\$ - - -	\$ 2,229,107 246,698 (47,646) 29,163
Balance at December 31	<u>\$</u>	<u>\$ 1,263,683</u>	<u>\$ 965,615</u>	<u>\$ 29,006</u>	<u>\$ 199,018</u>	<u>\$</u>	<u>\$ 2,457,322</u>
Carrying amount at December 31	<u>\$ 479,397</u>	<u>\$ 1,531,995</u>	<u>\$ 327,762</u>	<u>\$ 8,093</u>	<u>\$ 90,574</u>	<u>\$ 8,210</u>	<u>\$ 2,446,031</u>
				ar Ended Decembe		Construction in	
	Land	Buildings	For the Ye Machinery and Equipment	ar Ended Decembe Transportation Equipment	r 31, 2021 Miscellaneous Equipment	Construction in Progress	Total
<u>Cost</u>	Land	Buildings	Machinery and	Transportation	Miscellaneous		Total
<u>Cost</u> Balance at January 1 Additions Disposals Reclassifications Effects of foreign currency exchange differences	Land \$ 476,011 - - - (73)	Buildings \$ 2,345,577 46,621 (5,427) 409,228 (75,597)	Machinery and	Transportation	Miscellaneous		<b>Total</b> \$ 4,748,435 94,376 (23,259) 15,611 (116,061)
Balance at January 1 Additions Disposals Reclassifications Effects of foreign currency	\$ 476,011 - -	\$ 2,345,577 46,621 (5,427) 409,228	Machinery and Equipment           \$ 1,247,837           12,623           (7,340)           10,442	S         34,733         4,750         (310)         -	Miscellaneous Equipment \$ 210,084 30,091 (10,182) 6,958	Progress \$ 434,193 291 (411,017)	\$ 4,748,435 94,376 (23,259) 15,611
Balance at January 1 Additions Disposals Reclassifications Effects of foreign currency exchange differences	\$ 476,011 - - - - (73)	\$ 2,345,577 46,621 (5,427) 409,228 (75,597)	Machinery and Equipment           \$ 1,247,837 12,623 (7,340) 10,442           (8,418)	Subscription         Subscription<	Miscellaneous Equipment \$ 210,084 30,091 (10,182) 6,958 (7,033)	Progress           \$ 434,193 291 (411,017)           (22,972)	\$ 4,748,435 94,376 (23,259) 15,611 (116,061)
Balance at January 1 Additions Disposals Reclassifications Effects of foreign currency exchange differences Balance at December 31	\$ 476,011 - - - - (73)	\$ 2,345,577 46,621 (5,427) 409,228 (75,597)	Machinery and Equipment           \$ 1,247,837 12,623 (7,340) 10,442           (8,418)	Subscription         Subscription<	Miscellaneous Equipment \$ 210,084 30,091 (10,182) 6,958 (7,033)	Progress           \$ 434,193 291 (411,017)           (22,972)	\$ 4,748,435 94,376 (23,259) 15,611 (116,061)
Balance at January 1         Additions         Disposals         Reclassifications         Effects of foreign currency exchange differences         Balance at December 31         Accumulated depreciation         Balance at January 1         Additions         Disposals         Effects of foreign currency	\$ 476,011 - - (73) <u>\$ 475,938</u>	\$ 2,345,577 46,621 (5,427) 409,228 (75,597) <u>\$ 2,720,402</u> \$ 1,056,542 104,100 (4,899)	Machinery and Equipment           \$ 1,247,837 12,623 (7,340) 10,442           (8,418)           \$ 1,255,144           \$ 813,500 91,872 (6,635)	Transportation Equipment           \$ 34,733 4,750 (310)           -           (1,968)           \$ 37,205           \$ 27,158 1,999 (310)	Miscellaneous Equipment           \$ 210,084 30,091 (10,182) 6,958           (7,033)           \$ 229,918           \$ 165,663 22,250 (9,987)	Progress         \$ 434,193         291         (411,017)        (22,972)         \$ 495	\$ 4,748,435 94,376 (23,259) 15,611 (116,061) <u>\$ 4,719,102</u> \$2,062,863 220,221 (21,831)

The above items of property, plant and equipment are depreciated on a straight-line basis over their estimated useful lives as follows:

Buildings	
Main buildings	25-60 years
Ancillary work	4-55 years
Machinery and equipment	8-15 years
Transportation equipment	5 years
Miscellaneous equipment	3-15 years

Property, plant and equipment pledged as collateral for bank borrowings are set out in Note 27.

#### 14. LEASE ARRANGEMENTS

a. Right-of-use assets

	December 31			
	20	022		2021
Carrying amounts				
Land Buildings Machinery Transportation equipment Miscellaneous equipment	\$	216,956 85,050 - 18,960 <u>424</u>	\$	220,316 72,018 118 15,826 958
	<u>\$</u>	<u>321,390</u>	<u>\$</u>	309,236
			led De	<u>cember 31</u>
	20	022		2021
Additions to right-of-use assets	<u>\$</u>	70,732	<u>\$</u>	19,829
Depreciation charge for right-of-use assets				
Land	\$	9,478	\$	9,649
Buildings		43,810		32,441
Machinery		112		125
Transportation equipment		10,024 498		11,239 501
Miscellaneous equipment				
	<u>\$</u>	<u>63,922</u>	<u>\$</u>	53,955

Except for the aforementioned additions and recognized depreciation, the Group did not have significant sublease or impairment of right-of-use assets for the years ended December 31, 2022 and 2021.

#### b. Lease liabilities

	December 31		
	2022	2021	
Carrying amounts			
Current Non-current	<u>\$57,494</u> <u>\$55,179</u>	<u>\$ 38,177</u> <u>\$ 58,798</u>	

Range of discount rates for lease liabilities was as follows:

	December 31		
	2022	2021	
Land	1.15%-1.64%	1.15%-1.64%	
Buildings	1.15%-6.59%	1.15%-4.60%	
Machinery	1.64%	1.64%	
Transportation equipment	0.80%-6.93%	0.80%-3.00%	
Miscellaneous equipment	0.80%-2.90%	0.80%-2.90%	

#### c. Material lease-activities and terms

The Group leases certain, land, buildings, transportation equipment, machinery, and miscellaneous equipment for product manufacturing and operational uses with lease terms of 2 to 7 years. According to the lease contract, the Group does not have bargain purchase options to acquire the leasehold land and buildings at the end of the lease terms.

Merida China acquired the right to use land in the Bao An District of Shenzhen City, mainland China for 50 years; Merida Shandong acquired the right to use land from the Dezhou Economic Development Zone in Shandong province for 50 years; Merida Jiangsu acquired the right to use land from the Nantong Economic and Technological Development Zone in Jiangsu province for 50 years. During the period of land use, the lessee enjoys land use rights, income rights, transfer and leasing rights and is responsible for the various taxes and fees payable for the use of the land. The land is used for the construction of production plants, office buildings and staff dormitories.

d. Other lease information

	For the Year Ended December 31		
	2022	2021	
Expenses relating to short-term leases	<u>\$ 29,152</u>	<u>\$ 27,390</u>	
Expenses relating to low-value asset leases	<u>\$ 1,741</u>	<u>\$ 2,249</u>	
Total cash outflow for leases	<u>\$ (87,167)</u>	) <u>\$ (75,694)</u>	

The Group leases certain office equipment and miscellaneous equipment which qualify as short-term leases and low-value asset leases. The Group has elected to apply the recognition exemption and thus, did not recognize right-of-use assets and lease liabilities for these leases.

#### **15. INVESTMENT PROPERTIES**

	December 31			
	20	22		2021
Land	\$	-	\$	20,309
Buildings		-		23,977
Parking garages		-		6,953
Air-conditioning units		-		3,553
		-		54,792
Less: Accumulated depreciation				(20,053)
	<u>\$</u>		<u>\$</u>	34,739

The investment properties are depreciated using the straight-line method over their estimated useful lives as follows:

Buildings	55 years
Parking garages	49 years

In June 2022, the Group sold investment properties initially measured at cost to non-related parties. The carrying amount was \$34,425 thousand and the gain on disposal was \$18,546 thousand at the time of sale.

The fair value of investment properties for the years ended December 31, 2021 was \$57,892 thousand. The valuation was arrived at by reference to market evidence of transaction prices for similar properties.

#### **16. BORROWINGS**

#### a. Short-term bank borrowings

	December 31		
	2022	2021	
Unsecured borrowings Letters of credit - due after 180 days of acceptance Secured borrowings (Note 27)	\$ 4,161,047 546,638 <u>306,826</u> <u>\$ 5,014,511</u>	\$ 2,445,217 65,706 <u>288,192</u> <u>\$ 2,799,115</u>	
Rate of interest per annum (%)			
Unsecured borrowings Letters of credit	0.71-4.10 No higher than 5.82	0.61-4.10 No higher than 0.66	
Secured borrowings	3.10-8.78	1.80-4.49	

#### b. Long-term bank borrowings

	December 31	
	2022	2021
Unsecured loans		
Bank loans (1)	\$ 1,326,144	\$ 1,101,333
Secured loans (Note 27)		
Mortgaged loans (2)	<u>76,132</u> 1,402,276	1,101,333
Less: Current portion	(207,030)	(104,276)
Long-term borrowings	<u>\$ 1,195,246</u>	<u>\$ 997,057</u>

1) The bank loans were due in September 2023 to January 2031. As of December 31, 2022 and 2021, the effective interest rate range of the bank loans was 0.16%-4.30% and 0.50%-4.65% per annum, respectively.

2) As of December 31, 2022 the weighted average effective interest rate of the bank borrowings secured by the Group's freehold land, buildings, inventories and trade receivables (see Note 27) was 8.52%-8.78% per annum. Such loans are due between December 2023 and November 2024.

#### **17. OTHER PAYABLES**

	December 31		
	2022	2021	
Payables for compensation of employees Payables for salaries and bonuses Payables for remuneration of directors Others	\$ 282,009 167,245 122,204 <u>448,140</u>	\$ 386,700 155,544 167,570 <u>416,426</u>	
	<u>\$ 1,019,598</u>	<u>\$ 1,126,240</u>	

#### **18. RETIREMENT BENEFIT PLANS**

a. Defined contribution plans

The Corporation adopted a pension plan under the Labor Pension Act (LPA), which is a state-managed defined contribution plan. Under the LPA, an entity makes monthly contributions to employees' individual pension accounts at 6% of monthly salaries and wages.

Merida & Centurion, Merida Europe GmbH, Merida R&D Center GmbH, Merida Benelux, Merida Polska, Merida U.K., Japan, Miyata, Norge and Sverige do not have established pension plans but pay annuity and certain types of insurance under the local regulations. Merida China, Merida Shandong and Merida Jiangsu pay a basic endowment insurance for its local employees on a monthly basis under the regulations of local governments. The related departments of the local governments have the authority to arrange and pay the employees' pensions. The aforementioned plan belongs to the defined contribution retirement policy.

Merida B.V.I., Merida Hong Kong and Merida SAMOA are holding companies; therefore, these companies are not required to establish a retirement policy.

b. Defined benefit plans

The defined benefit plans adopted by the Corporation in accordance with the Labor Standards Act is operated by the government of the ROC. Pension benefits are calculated on the basis of the length of service and average monthly salaries of the 6 months before retirement. The Corporation contributes amounts equal to 6% of total monthly salaries and wages to a pension fund administered by the pension fund monitoring committee. Pension contributions are deposited in the Bank of Taiwan in the committee's name. Before the end of each year, the Corporation assesses the balance in the pension fund. If the amount of the balance in the pension fund is inadequate to pay retirement benefits for employees who conform to retirement requirements in the next year, the Corporation is required to fund the difference in one appropriation that should be made before the end of March of the next year. The pension fund is managed by the Bureau of Labor Funds, Ministry of Labor (the "Bureau"); the Corporation has no right to influence the investment policy and strategy. According to the regulations for employees' retirement policy, the Corporation reserves 4% of monthly salaries and wages of appointed managers as an employee retirement reserve (recognized as net defined benefit liabilities).

The amounts included in the consolidated balance sheets in respect of the Group's defined benefit plan were as follows:

	December 31	
	2022	2021
Present value of defined benefit obligation Fair value of plan assets	\$ 641,521 (537,584)	\$ 697,718 (537,081)
Net defined benefit liabilities	<u>\$ 103,937</u>	<u>\$ 160,637</u>

Movements in net defined benefit liabilities were as follows:

	Present Value of the Defined Benefit Obligation	Fair Value of the Plan Assets	Net Defined Benefit Liabilities
Balance at January 1, 2022	<u>\$ 697,718</u>	<u>\$ (537,081</u> )	<u>\$ 160,637</u>
Service cost			
Current service cost	5,939	-	5,939
Net interest expense (income)	5,322	(4,068)	1,254
Recognized in profit or loss	11,261	(4,068)	7,193
Remeasurement			
Return on plan assets (excluding amounts			
included in net interest)	-	(43,367)	(43,367)
Actuarial (gain) loss			
Changes in financial assumptions	(27,044)	-	(27,044)
Experience adjustments	14,425		14,425
Recognized in other comprehensive income	(12,619)	(43,367)	(55,986)
Contributions from the employer	-	(7,907)	(7,907)
Benefits paid	(54,839)	54,839	
Balance at December 31, 2022	<u>\$ 641,521</u>	<u>\$ (537,584</u> )	<u>\$ 103,937</u>

	Present Value of the Defined Benefit Obligation	Fair Value of the Plan Assets	Net Defined Benefit Liabilities
Balance at January 1, 2021	<u>\$ 676,381</u>	<u>\$ (567,990</u> )	<u>\$ 108,391</u>
Service cost			
Current service cost	6,883	-	6,883
Net interest expense (income)	2,616	(2,201)	415
Recognized in profit or loss	9,499	(2,201)	7,298
Remeasurement			
Return on plan assets (excluding amounts			
included in net interest)	-	(7,877)	(7,877)
Actuarial (gain) loss			
Changes in demographic assumptions	11,931	-	11,931
Changes in financial assumptions	(20,773)	-	(20,773)
Experience adjustments	73,066		73,066
Recognized in other comprehensive income	64,224	(7,877)	56,347
Contributions from the employer	-	(8,498)	(8,498)
Benefits paid	(52,386)	49,485	(2,901)
Balance at December 31, 2021	<u>\$ 697,718</u>	<u>\$ (537,081</u> )	<u>\$ 160,637</u>

Through the defined benefit plan under the Labor Standards Act, the Corporation is exposed to the following risks:

- 1) Investment risk: The plan assets are invested in domestic and foreign equity and debt securities, bank deposits, etc. The investment is conducted at the discretion of the Bureau or under the mandated management. However, in accordance with relevant regulations, the return generated by plan assets should not be below the interest rate for a 2-year time deposit with local banks.
- 2) Interest risk: A decrease in the government and corporate bond interest rate will increase the present value of the defined benefit obligation; however, this will be partially offset by an increase in the return on the plans' debt investments.
- 3) Salary risk: The present value of the defined benefit obligation is calculated by reference to the future salaries of plan participants. As such, an increase in the salary of the plan participants will increase the present value of the defined benefit obligation.

The actuarial valuations of the present value of the defined benefit obligation were carried out by qualified actuaries. The significant assumptions used for the purposes of the actuarial valuations were as follows:

	December 31	
	2022	2021
Discount rate	1.40%	0.80%
Expected rate of salary increase	2.25%	2.25%

If possible reasonable changes in each of the significant actuarial assumptions occur and all other assumptions remain constant, the present value of the defined benefit obligation will increase (decrease) as follows:

	December 31	
	2022	2021
Discount rate		
0.50% increase	<u>\$ (21,154)</u>	<u>\$ (24,580)</u>
0.50% decrease	\$ 22,405	\$ 26,129
Expected rate of salary increase		
0.50% increase	<u>\$ 22,112</u>	<u>\$ 25,629</u>
0.50% decrease	<u>\$ (21,091</u> )	<u>\$ (24,366</u> )

The sensitivity analysis presented above may not be representative of the actual changes in the present value of the defined benefit obligation as it is unlikely that changes in assumptions would occur in isolation of one another as some of the assumptions may be correlated.

	December 31	
	2022 2021	
Expected contributions to the plans for the next year	<u>\$ 7,888</u>	<u>\$ 7,652</u>
Average duration of the defined benefit obligation	6.9 years	7.4 years

#### **19. EQUITY**

#### a. Ordinary shares

	December 31	
	2022	2021
Number of shares authorized (in thousands)	<u>350,000</u>	<u>350,000</u>
Shares authorized	\$ 3,500,000	\$ 3,500,000
Number of shares issued and fully paid (in thousands)	<u>298,984</u>	<u>298,984</u>
Shares issued	<u>\$2,989,838</u>	<u>\$2,989,838</u>

Fully paid ordinary shares, which have a par value of \$10, carry one vote per share and carry a right to dividends.

#### b. Capital surplus

The capital surplus arising from shares issued in excess of par (including ordinary shares issued in excess of par, conversion of bonds, treasury share transactions and the difference between the consideration received or paid and the carrying amount of the subsidiaries' net assets during actual disposal or acquisition) and donations may be used to offset a deficit; in addition, when the Corporation has no deficit, such capital surplus may be distributed as cash dividends or transferred to share capital (limited to a certain percentage of the Corporation's capital surplus and once a year).

Capital surplus arising from investments accounted for using the equity method, employee share options and share warrants may not be used for any purpose.

#### c. Retained earnings and dividends policy

Under the dividends policy as set forth in the amended Articles, where the Corporation made a profit in a fiscal year, the profit shall be first utilized for paying taxes, offsetting losses of previous years, setting aside as a legal reserve 10% of the remaining profit, setting aside or reversing a special reserve in accordance with the laws and regulations, and then any remaining profit together with any undistributed retained earnings shall be used by the Corporation's board of directors as the basis for proposing a distribution plan, which should be resolved in the shareholders' meeting for the distribution of dividends and bonuses to shareholders. For the policies on the distribution of employees' compensation and remuneration of directors.

According to the dividends policy of the Corporation, the total dividends distributed shall be 10% to 80% of the distributable retained earnings of the current year. In addition, cash dividends distributed should be at least 10% of the total dividends distributed.

The legal reserve may be used to offset deficits. If the Corporation has no deficit and the legal reserve has exceeded 25% of the Corporation's paid-in capital, the excess may be transferred to capital or distributed in cash.

The appropriations of earnings and earnings per share approved in the shareholders' meetings in June 2022 and August 2021, respectively, were as follows:

	Appropriation	n of Earnings	Dividends Pe	er Share (NT\$)
		For the Year Ended December 31		7ear Ended nber 31
	2021	2020	2021	2020
Legal reserve Special reserve	\$ 460,442 790,424	\$ 402,250 511,314		
Cash dividends	2,391,870	2,092,887	\$ 8.0	\$ 7.0

The appropriation of earnings for 2022, which was proposed by the Corporation's board of directors on March 30, 2023, was as follows:

	Appropriation of Earnings	nds Per (NT\$)
Legal reserve	\$ 342,171	
Reversal of special reserve	(1,798,592)	
Cash dividends	2,092,887	\$ 7

The appropriation of earnings for 2022 is subject to the resolution of the shareholders in the shareholders' meeting to be held on June 28, 2023.

#### **20. REVENUE**

	For the Year Ended December 31	
	2022	2021
Revenue from contracts with customers Revenue from sale of goods	<u>\$ 37,003,082</u>	<u>\$29,391,183</u>

#### a. Contract balances

	December 31,	December 31,	January 1,
	2022	2021	2021
Notes and trade receivables	<u>\$ 3,847,507</u>	<u>\$ 2,078,396</u>	<u>\$ 1,855,722</u>
Contract liabilities - current	<u>\$ 2,079,008</u>	<u>\$ 2,413,939</u>	<u>\$ 160,028</u>

b. Disaggregation of revenue

Refer to Note 33 for information about the disaggregation of revenue.

#### 21. NET PROFIT FROM CONTINUING OPERATIONS

a. Employee benefits expense, depreciation and amortization expenses

	Operating Costs	Operating Expenses	Total
For the Year Ended December 31, 2022			
Short-term employee benefits Post-employment benefits	\$ 1,350,739	\$ 849,888	\$ 2,200,627
Defined contribution plans	46,915	33,045	79,960
Defined benefit plans	5,403	1,790	7,193
Other employee benefits	55,769	162,736	218,505
Depreciation expenses	184,157	126,777	310,934
Amortization expenses	2	18,621	18,623
For the Year Ended December 31, 2021			
Short-term employee benefits Post-employment benefits	1,183,164	953,538	2,136,702
Defined contribution plans	43,206	30,142	73,348
Defined benefit plans	5,393	1,905	7,298
Other employee benefits	39,720	212,375	252,095
Depreciation expenses	151,050	123,708	274,758
Amortization expenses	2	10,168	10,170

#### b. Employees' compensation and remuneration of directors

According to the Corporation's Articles of Incorporation, the Corporation accrued employees' compensation and remuneration of directors at rates of no less than 5% and no higher than 5%, respectively, of net profit before income tax, employees' compensation, and remuneration of directors. The employees' compensation and remuneration of directors for the years ended December 31, 2022 and 2021, which were approved by the Corporation's board of directors on March 30, 2023 and March 23, 2022, respectively, are as follows:

	For the Year Ended December 31					
	20	2022			2021	
Cash	Accrual Rate	I	Amount	Accrual Rate	A	Amount
Employees' compensation Remuneration of directors	6% 2.6%	\$	282,009 122,204	6% 2.6%	\$	386,700 167,570

If there is a change in the amounts after the annual consolidated financial statements are authorized for issue, the differences are recorded as a change in the accounting estimate.

There is no difference between the actual amounts of employees' compensation and remuneration of directors paid and the amounts recognized in the consolidated financial statements for the years ended December 31, 2021 and 2020.

Information on the employees' compensation and remuneration of directors resolved by the Corporation's board of directors is available at the Market Observation Post System website of the TWSE.

#### 22. TAXES

a. Major components of tax expense recognized in profit or loss

	For the Year Ended December 31		
	2022	2021	
Current tax			
In respect of the current year	\$ 1,087,394	\$ 478,421	
Income tax on unappropriated earnings	48,084	50,828	
Adjustments for prior years		11,465	
	1,135,478	540,714	
Deferred tax			
In respect of the current year	(92,050)	875,869	
Income tax expense recognized in profit or loss	<u>\$ 1,043,428</u>	<u>\$ 1,416,583</u>	

A reconciliation of accounting profit and income tax expense is as follows:

	For the Year Ended December 31		
		2022	2021
Income tax expense calculated at the statutory rate	\$	983,474	\$ 1,305,715
Nondeductible expenses in determining taxable income		1,281	655
Tax-exempt income		(417)	756
Income tax on unappropriated earnings		48,084	50,828
Unrecognized deductible temporary differences		(1,179)	299
Unrecognized loss carryforwards		12,185	46,865
Adjustments for prior years' tax			11,465
Income tax expense recognized in profit or loss	\$	<u>1,043,428</u>	<u>\$ 1,416,583</u>

The Income Tax Act in the ROC is 20%. The tax rate applicable to the subsidiaries in China is 25%; the tax amounts generated from other districts are calculated by the tax rates applicable in each relevant district.

#### b. Current tax assets and liabilities

	December 31			
	2022	2021		
Current tax assets Advance income tax (recognized as other current assets)	<u>\$ 3,217</u>	<u>\$ 42,882</u>		
Current tax liabilities Income tax payable	<u>\$ 975,011</u>	<u>\$ 412,493</u>		

## c. Changes in deferred tax assets and liabilities

	]	For the Year Ende	d December 31, 20	22
	Opening Balance	Recognized in Profit or Loss	Recognized in Other Comprehensive Income	Closing Balance
Deferred tax assets				
Temporary differences				
Unrealized intercompany profit	\$ 78,533	\$ 181,422	\$ -	\$ 259,955
Defined benefit obligations	29,022	(260)	(11,197)	17,565
Unrealized impairment loss on assets	12,498	-	-	12,498
Unrealized provision for loss on inventories	14,779	10,239	-	25,018
Unrealized foreign currency	,	,		,
exchange losses		7,021		7,021
	<u>\$ 134,832</u>	<u>\$ 198,422</u>	<u>\$ (11,197</u> )	<u>\$ 322,057</u>
Deferred tax liabilities				
Temporary differences				
Investments accounted for using the	¢ 4.2.44.025	¢ 100.102	¢	¢ 4 252 219
equity method	\$ 4,244,025	\$ 108,193	\$ -	\$ 4,352,218
Reserve for land revaluation increment tax	100,934	-	-	100,934
Unrealized foreign currency				
exchange gains	1,821	(1,821)		
	<u>\$ 4,346,780</u>	<u>\$ 106,372</u>	<u>\$                                    </u>	<u>\$ 4,453,152</u>

	For the Year Ended December 31, 2021			
	Opening Balance	Recognized in Profit or Loss	Recognized in Other Comprehensive Income	Closing Balance
Deferred tax assets				
Temporary differences Unrealized intercompany profit Defined benefit obligations Unrealized impairment loss on assets	\$ 41,288 18,122 12,498	\$ 37,245 (369)	\$ - 11,269 -	\$ 78,533 29,022 12,498
Unrealized provision for loss on inventories	4,160	10,619		14,779
	<u>\$ 76,068</u>	<u>\$ 47,495</u>	<u>\$ 11,269</u>	<u>\$ 134,832</u>
Deferred tax liabilities				
Temporary differences Investments accounted for using the				
equity method Reserve for land revaluation	\$ 3,318,173	\$ 925,852	\$ -	\$ 4,244,025
increment tax Unrealized foreign currency	100,934	-	-	100,934
exchange gains	4,309	(2,488)		1,821
	<u>\$ 3,423,416</u>	<u>\$ 923,364</u>	<u>\$                                    </u>	<u>\$ 4,346,780</u>

d. Deductible temporary differences and unused loss carryforwards for which no deferred tax assets have been recognized

	December 31			
	2022	2021		
Loss carryforwards Deductible temporary differences	\$ 929,625 43,155	\$ 867,753 <u>47,138</u>		
	<u>\$ 972,780</u>	<u>\$ 914,891</u>		

#### e. Income tax assessments

The income tax returns of the Corporation through 2019 have been assessed by the tax authorities.

#### 23. EARNINGS PER SHARE

	Net Profit Attributable to Owners of the Corporation	Number of Shares	Earnings Per Share (NT\$)
For the Year Ended December 31, 2022			
<ul> <li>Basic earnings per share</li> <li>Profit for the year attributable to owners of the Corporation</li> <li>Effect of potentially dilutive ordinary shares:</li> <li>Employees' compensation</li> <li>Diluted earnings per share</li> <li>Profit for the year attributable to owners of the Corporation plus effect of potentially dilutive ordinary shares</li> <li>For the Year Ended December 31, 2021</li> </ul>	\$ 3,389,063 	298,983,800 2,025,208 301,009,008	<u>\$11.34</u> <u>\$11.26</u>
<ul> <li>Basic earnings per share</li> <li>Profit for the year attributable to owners of the Corporation</li> <li>Effect of potentially dilutive ordinary shares:</li> <li>Employees' compensation</li> <li>Diluted earnings per share</li> <li>Profit for the year attributable to owners of the Corporation plus effect of potentially dilutive ordinary shares</li> </ul>	\$ 4,649,502 	298,983,800 <u>1,422,252</u> <u>300,406,052</u>	<u>\$15.55</u> <u>\$15.48</u>

The Group may settle compensation paid to employees in cash or shares; therefore, the Group assumes that the entire amount of the compensation will be settled in shares, and the resulting potential shares will be included in the weighted average number of shares outstanding used in the computation of diluted earnings per share, as the effect is dilutive. Such dilutive effect of the potential shares is included in the computation of diluted earnings per share until the number of shares to be distributed to employees is resolved in the following year.

#### 24. CAPITAL MANAGEMENT

The Group manages its capital to ensure that entities in the Group will be able to continue as going concerns while maximizing the return to shareholders through the optimization of the debt and equity balance. The capital structure of the Group consists of net debt (borrowings offset by cash and cash equivalents) and equity attributable to owners of the Corporation (comprising issued capital, reserves, retained earnings and other equity).

Key management personnel of the Group reviews the capital structure on an annual basis. As part of this review, the key management personnel considers the cost of capital and the risks associated with each class of capital. Based on recommendations of the key management personnel, in order to balance the overall capital structure, the Group may adjust the number of dividends paid to shareholders, the number of new shares issued or repurchased, and the amount of new debt issued or existing debt redeemed.

#### **25. FINANCIAL INSTRUMENTS**

a. Fair value of financial instruments not measured at fair value

The carrying amounts of the Group's financial assets and liabilities that are not measured at fair value approximated their fair values.

b. Fair value of financial instruments measured at fair value on a recurring basis

The Group's financial assets at FVTPL and financial assets at FVTOCI are measured at fair value using Level 1 inputs. There were no transfers between Levels 1 and 2 in the current and prior years.

c. Categories of financial instruments

	December 31			81
		2022		2021
Financial assets				
Financial assets at FVTPL	\$	502,705	\$	644,638
Financial assets at amortized cost Financial assets at FVTOCI - equity instruments		9,424,158 3,400		5,897,635 3,400
Financial liabilities				
Financial liabilities at amortized cost		13,319,392		9,424,241

The balances include financial assets at amortized cost, which comprise cash and cash equivalents, notes and trade receivables, other receivables and refundable deposits.

The balances of financial liabilities above include financial liabilities measured at amortized cost, which comprise short-term and long-term bank borrowings, notes and trade payables, other payables and guarantee deposits received.

d. Financial risk management objectives and policies

The Group's major financial instruments include equity investments, trade receivables, trade payables, borrowings, and lease liabilities. The Group's corporate treasury function provides services to the business, coordinates access to financial markets, and monitors and manages the financial risks relating to the operations of the Group through internal risk reports that analyze exposures by degree and magnitude of risks. These risks include market risk (including foreign currency risk and interest rate risk), credit risk and liquidity risk.

The Group sought to minimize the effects of these risks by using derivative financial instruments to hedge risk exposures. The use of financial derivatives was governed by the Group's policies approved by the board of directors and compliance with policies and exposure limits was reviewed according to the internal control policies on a continuous basis.

a) Market risk

The Group's activities exposed it primarily to the financial risks of changes in foreign currency exchange rates and interest rates. The Group entered into forward foreign exchange forward contracts to hedge the exchange rate risk arising on imports and exports.

#### i. Foreign currency risk

The Group has foreign currency denominated sales and purchases, which expose the group to foreign currency risk. Exchange rate exposures were managed within approved policy parameters utilizing foreign exchange forward contracts.

The carrying amounts of the Group's foreign currency denominated monetary assets and monetary liabilities at the end of the reporting period are set out in Note 31.

#### Sensitivity analysis

The Group was mainly exposed to the USD.

Assuming a 1% increase in the NTD against the USD, the pre-tax profit for the years ended December 31, 2022 and 2021 would have decreased by \$61,102 thousand and \$20,787 thousand, respectively. The sensitivity rate used when reporting foreign currency risk internally to key management personnel and representing management's assessment of the reasonably possible change in foreign exchange rates was 1% for the years ended December 31, 2022 and 2021.

#### ii. Interest rate risk

The Group is exposed to interest rate risk because entities in the Group borrowed funds at both fixed and floating interest rates.

The carrying amounts of the Group's financial assets and financial liabilities with exposure to interest rates were as follows.

	December 31		
	2022	2021	
Fair value interest rate risk			
Financial assets	\$ 461,382	\$ 395,255	
Financial liabilities	1,588,318	563,867	
Cash flow interest rate risk			
Financial assets	4,939,661	3,287,496	
Financial liabilities	4,941,142	3,433,556	
Financial assets Financial liabilities Cash flow interest rate risk Financial assets	1,588,318 4,939,661	563,867 3,287,496	

#### Sensitivity analysis

The sensitivity analysis was determined based on the Group's exposure to interest rates at the end of the reporting period. For floating rate liabilities, the analysis was prepared assuming the amount of each liability outstanding at the end of the reporting period was outstanding for the whole year. A 0.25% increase or decrease was used when reporting interest rate risk internally to key management personnel and represents management's assessment of the reasonably possible change in interest rates.

If interest rates had been 0.25% higher and all other variables were held constant, the Group's pre-tax profit for the years ended December 31, 2022 and 2021 would have decreased by \$4 thousand and \$365 thousand, respectively.

#### b) Credit risk

Credit risk refers to the risk that a counterparty will default on its contractual obligations resulting in a financial loss to the Group. As at the end of the reporting period, the Group's maximum exposure to credit risk which would cause a financial loss to the Group due to the failure of counterparties to discharge an obligation and financial guarantees provided by the Group could arise from:

- i. The carrying amount of the respective recognized financial assets as stated in the balance sheets.
- ii. The maximum amount the entity would have to pay if the financial guarantee is called upon, irrespective of the likelihood of the guarantee being exercised.

The Group's concentration of credit risk was mainly from customer A, which accounted for 66% and 67% of the total trade receivables as of December 31, 2022 and 2021, respectively.

c) Liquidity risk

The Group manages liquidity risk by monitoring and maintaining a level of cash and cash equivalents deemed adequate to finance the Group's operations and mitigate the effects of fluctuations in cash flows. In addition, management monitors the utilization of bank borrowings and ensures compliance with loan covenants.

The Group relies on bank borrowings as a significant source of liquidity. As of December 31, 2022 and 2021, the Group had available unutilized bank loan facilities of \$9,436,965 thousand and \$6,778,709 thousand, respectively.

#### Liquidity and interest rate risk table for non-derivative financial liabilities

The following table details the Group's remaining contractual maturities for its non-derivative financial liabilities with agreed upon repayment periods. The table has been drawn up based on the undiscounted cash flows of financial liabilities from the earliest date on which the Group can be required to pay. Specifically, bank loans with a repayment on demand clause were included in the earliest time band regardless of the probability of the banks choosing to exercise their rights. The maturity dates for other non-derivative financial liabilities were based on the agreed upon repayment dates.

	On Demand or Less than 1 Year	1-2 Years	More than 2 Years
December 31, 2022			
Non-interest bearing liabilities Lease liabilities Variable interest rate liabilities Fixed interest rate liabilities	\$ 6,877,797 60,142 3,815,044 <u>1,406,497</u>	\$ - 42,186 180,398 48,142	\$ - 14,622 945,700 21,006
	<u>\$12,159,480</u>	<u>\$ 270,726</u>	<u>\$ 981,328</u>

	On Demand or Less than 1 Year	1-2 Years	More than 2 Years
December 31, 2021			
Non-interest bearing liabilities Lease liabilities Variable interest rate liabilities Fixed interest rate liabilities	\$ 5,497,279 40,092 2,584,773 <u>318,618</u>	\$ - 34,030 81,693 55,289	\$
	<u>\$ 8,440,762</u>	<u>\$ 171,012</u>	<u>\$ 886,388</u>

Further information on the maturity analysis of the above financial liabilities was as follows:

	Less than 1 Year	1-5 Years	5-10 Years
December 31, 2022			
Lease liabilities Variable interest rate liabilities Fixed interest rate liabilities	\$ 60,142 3,815,044 <u>1,406,497</u> <u>\$ 5,281,683</u>	\$ 56,808 769,114 <u>69,148</u> <u>\$ 895,070</u>	\$
December 31, 2021			
Lease liabilities Variable interest rate liabilities Fixed interest rate liabilities	\$ 40,092 2,584,773 <u>318,618</u>	\$ 60,343 848,783 124,224	\$ <u>-</u> <u>24,050</u>
	<u>\$ 2,943,483</u>	<u>\$ 1,033,350</u>	<u>\$ 24,050</u>

#### 26. TRANSACTIONS WITH RELATED PARTIES

Balances and transactions between the Corporation and its subsidiaries have been eliminated on consolidation and are not disclosed in this note. Besides information disclosed elsewhere in the other notes, details of transactions between the Group and other related parties are disclosed below.

a. Related Party Categories/Names

Related Party	Relationship with the Group
SBC Group	Associate
SAIL & SURF	Associate
Merida Bikes SWE	Associate
Merida Czech	Associate
Merida Slovakia	Associate
Merida Korea	Associate
Merida Italy	Associate
WideDoctor	Associate
	(Continued)

Related Party	Relationship with the Group
Rai Bi Bicycle Co., Ltd. ("Rai Bi")	Other
Cheng Shin Rubber Industry Co., Ltd. ("Cheng Shin")	Other
Cheng Shin Rubber (Xiamen) Ind., Ltd. ("Cheng Shin (Xiamen)")	Other
Tianjin Tafeng Rubber Industry Co., Ltd. ("Tianjin Tafeng")	Other
Cheng Shin Rubber (Vietnam) Ind., Ltd. ("Cheng Shin (Vietnam)")	Other
	(Concluded)

b. Sales of goods

	For the Year End	ded December 31
<b>Related Party Category/Name</b>	2022	2021
Associates		
SBC Group	\$25,310,245	\$18,246,993
Others	1,307,899	1,298,820
	26,618,144	19,545,813
Others related parties		2,409
	<u>\$26,618,144</u>	<u>\$19,548,222</u>

The selling price and gross profit of the products that the Group sells to related parties are quoted based on the differences in the products and the acceptance of the market. The quoted price is different from that of OEM products.

c. Purchase of goods

	For the Year En	ded December 31
<b>Related Party Category</b>	2022	2021
Other related parties	\$ 212,117	\$ 320,173

The purchase price is quoted based on market prices.

#### d. Contract liabilities - advance receipts

	December 31	
<b>Related Party Category/Name</b>	2022	2021
Associates SBC Group Others	\$ 2,049,923 <u>230</u>	\$ 2,219,500 
	<u>\$ 2,050,153</u>	<u>\$ 2,219,500</u>

e. Receivables from related parties

		Decem	ber 31
	<b>Related Party Category/Name</b>	2022	2021
	Trade receivables		
	Associates SBC Group Others	\$ 2,564,884 413,801 \$ 2,978,685	\$ 1,386,434 <u>154,243</u> <u>\$ 1,540,677</u>
	Other receivables		
	Associates SBC Group Others	\$ 22,158 <u>1,855</u> <u>\$ 24,013</u>	\$ 10,679 
f.	Payables to related parties		
		Decem	ber 31
	<b>Related Party Category</b>	Decem 2022	ber 31 2021
	<b>Related Party Category</b> <u>Trade payables</u>		
g.	Trade payables	2022	2021
g.	<u>Trade payables</u> Other related parties	2022	2021
g.	<u>Trade payables</u> Other related parties Other transactions with related parties	<b>2022</b> <u>\$ 50,112</u>	2021
g.	<u>Trade payables</u> Other related parties Other transactions with related parties	<b>2022</b> <u>\$ 50,112</u>	<b>2021</b> <u>\$ 29,235</u>
g.	Trade payables         Other related parties         Other transactions with related parties         1) Interest income	<b>2022</b> <u>\$ 50,112</u> For the Year End	2021 <u>\$ 29,7</u> led Decembo

The Corporation receives interest from overdue trade receivables at an interest rate agreed upon in the terms of the transactions.

2) Other income

	For	the Year End	ded De	cember 31
<b>Related Party Category/Name</b>		2022		2021
Associates				
SBC Group	\$	60,028	\$	46,629
Others		26		-
Other related parties		<u> </u>		
	<u>\$</u>	60,055	\$	46,629

h. Remuneration of key management personnel

	For the Year Ended December 31		
	2022	2021	
Short-term employee benefits Post-employment benefits	\$ 174,6 5		
	<u>\$ 175,2</u>	<u>16 \$ 235,261</u>	

The remuneration of directors and key executives, as determined by the remuneration committee, is based on the performance of individuals and market trends.

#### 27. ASSETS PLEDGED AS COLLATERAL OR FOR SECURITY

The following assets were provided as collateral for bank borrowings:

	December 31	
	2022	2021
Inventories Trade receivables Property, plant and equipment	\$ 839,602 152,315 15,159	\$ 334,016 181,722 19,654
	<u>\$ 1,007,076</u>	<u>\$ 535,392</u>

#### 28. SIGNIFICANT CONTINGENT LIABILITIES AND UNRECOGNIZED COMMITMENTS

In addition to those disclosed in other notes, significant commitments and contingencies of the Group as of December 31, 2022 and 2021 were as follows:

- a. As of December 31, 2022 and 2021, unused letters of credit for purchases of raw materials amounted to approximately \$254,812 thousand and \$174,096 thousand, respectively.
- b. Unrecognized commitments were as follows:

	Decem	ber 31
	2022	2021
Acquisition of property, plant and equipment	<u>\$ 4,900</u>	<u>\$ 11,088</u>

c. Product liability insurance

The Corporation purchased product liability insurance over the products manufactured by the Corporation and its subsidiaries. The insured amount of the sales in USA and Canada is US\$4,000 thousand and it covers accidents happening after September 18, 2000. The maximum indemnity claims for the single original cause of a liability is US\$3,000 thousand. The insured amount for sales, other than those within the USA and Canada, is US\$1,000 thousand, and covers accidents happening after January 7, 1999. The maximum indemnity claims for the single original cause of a liability is US\$1,000 thousand, and covers accidents happening after January 7, 1999. The maximum indemnity claims for the single original cause of a liability is US\$1,000 thousand.

#### 29. SIGNIFICANT LOSSES FROM DISASTERS

No such incident.

#### 30. SIGNIFICANT EVENTS AFTER THE REPORTING PERIOD

No such incident.

#### 31. SIGNIFICANT ASSETS AND LIABILITIES DENOMINATED IN FOREIGN CURRENCIES

The group entities' significant financial assets and liabilities denominated in foreign currencies aggregated by the foreign currencies other than functional currencies and the related exchange rates between foreign currencies and respective functional currencies were as follows:

	D	ecember 31, 20	22	D	ecember 31, 20	21
	Foreign urrency	Exchange Rate	Carrying Amount	Foreign Currency	Exchange Rate	Carrying Amount
Financial assets						
Monetary items USD JPY	\$ 251,831 798,202	30.710 0.2324	\$ 7,733,730 185,502	\$ 114,072 177,807	27.680 0.2405	\$ 3,157,513 42,763
Non-monetary items Investments accounted for using the equity method USD EUR	624,483 6,574	30.710 32.72	19,177,873 215,101	612,910 7,507	27.680 31.32	16,965,349 235,119
Financial liabilities						
Monetary items USD JPY	52,866 3,353,503	30.710 0.2324	1,623,515 779,354	38,974 1,042,580	27.680 0.2405	1,078,800 250,740

The Group is mainly exposed to the USD. The following information was aggregated by functional currencies of group entities, and the exchange rates between respective functional currencies and the presentation currency are disclosed. The significant (realized and unrealized) foreign exchange gains (losses) were as follows:

	For the Year Ended December 31							
	202	2		202	1			
Foreign Currency	Exchange Rate	Net For Exchange	0	Exchange Rate	Exch	t Foreign ange Gains Losses)		
NTD RMB EUR	1(NTD:NTD) 4.422(RMB:NTD) 31.36(EUR:NTD)	1	,381 ,426 , <u>158</u>	1(NTD:NTD) 4.341(RMB:NTD) 33.16(EUR:NTD)	\$	155,223 (4,149) <u>7,960</u>		
		<u>\$ 391</u>	<u>,965</u>		<u>\$</u>	159,034		

#### 32. SEPARATELY DISCLOSED ITEMS

- a. Information about significant transactions and investees:
  - 1) Financing provided to others. (Table1)
  - 2) Endorsements/guarantees provided. (Table 2)
  - 3) Marketable securities held (excluding investments in subsidiaries and associates). (Table 3)
  - 4) Marketable securities acquired or disposed of at costs or prices of at least NT\$300 million or 20% of the paid-in capital. (Table 4)
  - 5) Acquisition of individual real estate at costs of at least NT\$300 million or 20% of the paid-in capital. (None)
  - 6) Disposal of individual real estate at prices of at least NT\$300 million or 20% of the paid-in capital. (None)
  - 7) Total purchases from or sales to related parties amounting to at least NT\$100 million or 20% of the paid-in capital. (Table 5)
  - 8) Receivables from related parties amounting to at least NT\$100 million or 20% of the paid-in capital. (Table 6)
  - 9) Trading in derivative instruments.

The Corporation has no outstanding forward contracts as of December 31, 2022 and 2021.

- 10) Intercompany relationships and significant intercompany transactions. (Table 7)
- 11) Information on investees. (Table 8)
- b. Information on investments in mainland China:
  - 1) Information on any investee company in mainland China, showing the name, principal business activities, paid-in capital, method of investment, inward and outward remittance of funds, ownership percentage, net income of investees, investment income or loss, carrying amount of the investment at the end of the period, repatriations of investment income, and limit on the amount of investment in the mainland China area. (Table 9)
  - Any of the following significant transactions with investee companies in mainland China, either directly or indirectly through a third party, and their prices, payment terms, and unrealized gains or losses:
    - a) The amount and percentage of purchases and the balance and percentage of the related payables at the end of the period. (Table 5)
    - b) The amount and percentage of sales and the balance and percentage of the related receivables at the end of the period. (Table 5)
    - c) The amount of property transactions and the amount of the resultant gains or losses. (None)
    - d) The balance of negotiable instrument endorsements, guarantees or pledges of collateral at the end of the year and their purposes. (Table 2)

- e) The highest balance, the end of year balance, the interest rate range, and total current period interest with respect to financing of funds. (Table 1)
- f) Other transactions that have a material effect on the profit or loss for the period or on the financial position, such as the rendering or receipt of services. (None)
- c. Information of major shareholders:

List of all shareholders with ownership of 5% or greater showing the names and the number of shares and percentage of ownership held by each shareholder. (Table 10)

#### **33. SEGMENT INFORMATION**

Information reported to the chief operating decision maker for the purpose of resource allocation and assessment of segment performance focuses on the location of operations. The Group focuses on the manufacture and sale of bicycles and bicycle components. The Group's reportable segments are determined by products manufactured and the location of sales as follows:

- 1. Domestic operations products manufactured and sold in Taiwan
- 2. Asia operations products manufactured and sold in China, Hong Kong and Japan
- 3. Europe operations products sold in Europe
- a. Analysis of reportable segments

		For the Yea	r Ended Decem	ber 31, 2022	
	Domestic Operations	Asia Operations	Europe Operations	Reconciliation and Elimination	Total
Revenue					
Revenue from external customers Inter-segment revenue Interest income Share of profit of associates accounted for using the equity	\$28,270,711 3,706,404 31,877	\$ 4,058,704 1,161,015 22,383	\$ 4,673,667 147,493 8,731	\$- (5,014,912) (19,565)	\$37,003,082 43,426
for using the equity method	1,007,449	<u> </u>	<u> </u>	(383,487)	623,962
Total revenue	<u>\$33,016,441</u>	<u>\$ 5,242,102</u>	<u>\$ 4,829,891</u>	<u>\$ (5,417,964</u> )	<u>\$37,670,470</u>
Interest expenses Depreciation and amortization Income tax expense Segment profit and loss	\$ 33,368 119,094 906,872 3,389,063	\$ 24,699 120,598 103,625 267,239	\$ 33,594 89,867 32,931 181,603	\$ (14,226) (2) (383,487)	\$ 77,435 329,557 1,043,428 3,454,418
Assets					
Investments accounted for using the equity method Non-current assets Segment assets Segment liabilities	22,393,347 23,539,655 38,990,821 18,407,136	1,047,303 4,867,852 2,051,976	759,244 4,870,092 3,012,804	(3,473,489) (3,540,916) (6,175,331) (2,413,101)	18,919,858 21,805,286 42,553,434 21,058,815

		For the Yea	r Ended Deceml	oer 31, 2021	
	Domestic Operations	Asia Operations	Europe Operations	Reconciliation and Elimination	Total
Revenue					
Revenue from external customers Inter-segment revenue	\$21,107,899 2,326,969	\$ 2,876,199 595,868	\$ 5,407,085 148,097	\$ - (3,070,934)	\$29,391,183
Interest income Share of profit of associates accounted for using the equity	20,409	11,211	3,948	(11,662)	23,906
method	4,644,140			(250,875)	4,393,265
Total revenue	<u>\$28,099,417</u>	<u>\$ 3,483,278</u>	<u>\$ 5,559,130</u>	<u>\$ (3,333,471</u> )	\$33,808,354
Interest expenses Depreciation and	\$ 10,491	\$ 22,091	\$ 24,415	\$ (9,575)	\$ 47,422
amortization	73,850	119,829	91,251	(2)	284,928
Income tax expense	1,241,228	49,410	125,945	-	1,416,583
Segment profit and loss	4,649,502	(50,254)	439,795	(250,873)	4,788,170
Assets					
Investments accounted for using the equity method	20,960,030	_	_	(3,587,008)	17,373,022
Non-current assets	22,133,938	1,108,215	764,306	(3,654,435)	20,352,024
Segment assets	32,040,824	4,384,014	3,062,494	(3,978,383)	35,508,949
Segment liabilities	14,285,574	1,521,920	1,430,998	(301,267)	16,937,225
0	,,-,	,- ,- <del>-</del>	, ,- ,- ,- ,- ,- ,- ,- ,- ,- ,- ,- ,		- , ,

Non-current assets do not include assets that are classified as deferred tax assets.

#### b. Information about major customers

	For the Year Ended December 31								
	2022		2021						
Name	Amount	%	Amount	%					
Customer A	<u>\$25,310,245</u>	68	<u>\$18,246,993</u>	62					

#### FINANCING PROVIDED TO OTHERS FOR THE YEAR ENDED DECEMBER 31, 2022 (In Thousands of New Taiwan Dollars and Foreign Currencies)

											Reasons	Allowance	Coll	ateral	Financing	
No.	Lender	Borrower (Note 4)	Financial Statement Account	Related Party	Highest Balance for the Period	Ending Balance	e Rate		Nature of Financing	Business Transaction for Short-		for Impairment Loss	Item	Value	Limit for Each Borrower	Aggregate Financing Limit
1	Merida Shandong	Merida Jiangsu	Other receivables from related parties	Yes	RMB 60,000	RMB 60,000	RMB 15,000	2.325	For short-term financing needs	\$-	Operating capital	\$ -	-	\$-	RMB 119,416 (Note 1)	RMB 119,416 (Note 1)
2	Merida China	Merida Jiangsu	Other receivables from related parties	Yes	RMB 25,000	RMB -	RMB -	2.325	For short-term financing needs	-	Operating capital	-	-	-	RMB 32,361 (Note 2)	RMB 32,361 (Note 2)
3	Merida Hong Kong	The Corporation	Other receivables from related parties	Yes	USD 17,000	USD 17,000	USD 15,000	-	For short-term financing needs	-	Operating capital	-	-	-	HKD 223,266 (Note 3)	

Note 1: 40% of the net assets of Merida Shandong in their latest financial statements.

Note 2: 40% of the net assets of Merida China in their latest financial statements.

Note 3: 40% of the net assets of Merida Hong Kong in their latest financial statements.

Note 4: Significant intercompany accounts and transactions have been eliminated.

#### ENDORSEMENTS/GUARANTEES PROVIDED FOR THE YEAR ENDED DECEMBER 31, 2022 (In Thousands of New Taiwan Dollars and Foreign Currencies)

No.	Endorser/Guarantor		aranteed Party Relationship	Limits on Endorsement/ Guarantee Given on Behalf of Each Party (Note 1)	Maximum Amount Endorsed/ Guaranteed During the Period	Outstanding Endorsement/ Guarantee at the End of the Period	Actual Borrowing Amount	Amount Endorsed/ Guaranteed by Collateral	Ratio of Accumulated Endorsement/ Guarantee to Net Equity in Latest Financial Statements (%)	Aggregate Endorsement/ Guarantee Limit (Note 2)	Endorsement/ Guarantee Given by Parent on Behalf of Subsidiaries	Endorsement/ Guarantee Given by Subsidiaries on Behalf of Parent	Endorsement/ Guarantee Given on Behalf of Companies in Mainland China
0	The Corporation	Merida U.K.	Subsidiary	\$ 6,175,106	EUR 500 GBP 6,000	EUR 500 GBP 6,000	EUR - GBP -	\$-	1.16	\$ 10,291,843	Yes	-	-
		Merida & Centurion	Subsidiary	6,175,106	EUR 27,000	EUR 27,000	EUR 24,800	-	4.29	10,291,843	Yes	-	-
		Merida Jiangsu	Indirectly owned subsidiary	6,175,106	RMB210,000	RMB210,000	RMB141,135	-	4.50	10,291,843	Yes	-	Yes
		Merida China	Indirectly owned subsidiary	6,175,106	RMB100,000	RMB100,000	RMB -	-	2.14	10,291,843	Yes	-	Yes

Note 1: 30% of the net assets of the Corporation in their previous year's financial statements.

Note 2: 50% of the net assets of the Corporation in their previous year's financial statements.

#### MARKETABLE SECURITIES HELD DECEMBER 31, 2022 (In Thousands of New Taiwan Dollars)

					December 3	1, 2022	
Holding Company Name	Type and Name of Marketable Securities	Relationship with the Holding Company	Financial Statement Account	Number of Shares (In Thousands)	Carrying Amount	Percentage of Ownership (%)	Fair Value (Note 2)
The Corporation	<u>Mutual funds</u> Franklin Templeton Sinoam Money Market Fund Yuanta De-Bao Money Market Fund		Financial assets at FVTPL - current Financial assets at FVTPL - current	33,426 9,058	\$ 351,064 110,526	- -	\$ 351,064 110,526
	<u>Share capital</u> Leechi Enterprises Co., Ltd. Cheng Shin	- The Corporation's chairman is their director	Financial assets at FVTPL - current Financial assets at FVTPL - current	113 1,146	2,272 38,843	-	2,272 38,843
	Merida Benelux (Note 1) SR Suntour Inc. Taifong Golf Course Long Jee Holdings Pte. Ltd.		Financial assets at FVTOCI - non-current Financial assets at FVTOCI - non-current Financial assets at FVTOCI - non-current Financial assets at FVTOCI - non-current	2,749 110 30 330	89,220 3,000 400	- - 2	89,220 3,000 400

Note 1: The preference shares investments have been eliminated.

Note 2: Refer to Note 25 for information on the fair values.

#### MARKETABLE SECURITIES ACQUIRED OR DISPOSED OF AT COSTS OR PRICES OF AT LEAST NT\$300 MILLION OR 20% OF THE PAID-IN CAPITAL FOR THE YEAR ENDED DECEMBER 31, 2022 (In Thousands of New Taiwan Dollars and Units)

	Type and Name of	Financial Statement			Beginning	Balance	Acqui	isition		Dispo	osal		Ending	Balance
Company Name	Marketable Securities	Account	Counterparty	Relationship	Number of Units	Amount	Number of Units	Amount	Number of Units	Amount	Carrying Amount	Gain (Loss) on Disposal	Number of Units	Amount (Note)
The Corporation	Franklin Templeton Sinoam Money Market Fund	Financial assets at FVTPL	, -	-	19,139	\$ 200,076	38,206	\$ 400,000	23,919	\$ 250,146	\$ 250,000	\$ 146	33,426	\$ 351,064
	5	Financial assets at FVTPL - current	. –	-	8,248	100,046	24,710	300,000	23,900	290,808	290,000	808	9,058	110,526
	Mega Diamond Money Market Fund	Financial assets at FVTPL - current	. –	-	15,781	200,065	23,626	300,000	39,407	500,599	500,000	599	-	-
	Cathay Taiwan Money Market Fund	Financial assets at FVTPL - current	, _	-	7,964	100,015	15,904	200,000	23,868	300,265	300,000	265	-	-

Note: The net asset values are measured as of the balance sheet date.

#### TOTAL PURCHASES FROM OR SALES TO RELATED PARTIES AMOUNTING TO AT LEAST NT\$100 MILLION OR 20% OF THE PAID-IN CAPITAL FOR THE YEAR ENDED DECEMBER 31, 2022 (In Thousands of New Taiwan Dollars and Foreign Currencies)

**Related Party Transaction Details Company Name** Relationship (Note) **Purchases/Sales** Amount % of Total **Payment Terms** The Corporation SBC Group Associate Sales \$ (25,310,245) (79) O/A 60 days \$ Merida & Centurion Subsidiary Sales (1,355,297)T/T 14 days, D/A or (4) O/A 150 days O/A 90 days Merida Jiangsu Third-tier subsidiary Sales (698, 437)(2) SAIL & SURF Associate Sales (447,799)(1) T/T 14 days or D/A 180 days Merida Benelux Subsidiary Sales (391,000)(1) O/A 180 days Merida U.K. O/A 60 days Subsidiary Sales (369, 197)(1) Merida Norge Subsidiary Sales (293,768)(1) T/T 14 days or D/A 120 days Merida Italy Associate Sales (287,313) (1) D/A 90 days Merida Polska O/A 150 days Subsidiary Sales (258.018)(1) Merida Korea Sales (229,544) T/T 14 days or O/A Associate (1) 120 days T/T 14 days or O/A Merida Bikes SWE Associate Sales (227, 858)(1) 120 days Merida Japan Subsidiary Sales (142, 445)O/A 90 days -Merida China Third-tier subsidiary Sales (120,051)T/T 90 days -Merida Jiangsu Third-tier subsidiary Purchases 582,124 2 T/T 30 days 2 Merida China T/T 90 days Third-tier subsidiary Purchases 576,217

Sales

RMB (215,502)

(57)

T/T 90 days

Note: Significant intercompany accounts and transactions have been eliminated.

Merida Shandong

Associate

Merida Jiangsu

## TABLE 5

Abnorma	l Transaction	Notes/Trade (Paya		Note
<b>Unit Price</b>	<b>Payment Terms</b>	<b>Ending Balance</b>	% of Total	
\$ -	-	\$ 2,564,884	52	
-	-	755,148	15	
-	-	157,262	3	
-	-	83,436	2	
-	-	136,524	3	
-	-	89,949	2 3	
-	-	152,751	3	
-	-	175,852	4	
-	-	293,561	6	
-	-	43,986	1	
-	-	39,516	1	
-	-	46,150	1	
-	-	-	-	
-	-	-	-	
-	-	(115,574)	(2)	
-	-	RMB 5,329	59	

# RECEIVABLES FROM RELATED PARTIES AMOUNTING TO AT LEAST NT\$100 MILLION OR 20% OF THE PAID-IN CAPITAL DECEMBER 31, 2022

(In Thousands of New Taiwan Dollars and Foreign Currencies)

	Related Party					0	verdue	<b>Amounts Received</b>	Allowance for
Company Name	(Note)	Relationship	Financial Statement Account	Ending Balance	Turnover Rate	Amount	Actions Taken	in Subsequent Period	Impairment Loss
The Corporation	SBC Group	Associate	Trade receivables from related parties	\$ 2,564,884	12.81	\$ -	_	\$ 2,499,455	\$ -
	SDC Group	Tissociate	Other receivables from related parties	22,158	-	• -	-	19,650	• -
	Merida & Centurion	Subsidiary	Trade receivables from related parties	755,148	3.59	12,155	Enhanced collection	299,479	-
			Other receivables from related parties	10,195	-	-	-	4,043	-
	Merida Polska	Subsidiary	Trade receivables from related parties	293,561	1.59	42,317	Enhanced collection	-	-
	Merida Italy	Associate	Trade receivables from related parties	175,852	2.49	2	Enhanced collection	116,831	912
	Merida Jiangsu	Third-tier subsidiary	Trade receivables from related parties	157,262	7.06	-	_	120,837	-
			Other receivables from related parties	8,513	-	-	-	-	-
	Merida Norge	Subsidiary	Trade receivables from related parties	152,751	3.48	-	_	71,775	-
			Other receivables from related parties	1,787	-	-	-	718	-
	Merida Benelux	Subsidiary	Trade receivables from related parties	136,524	4.99	-	-	75,009	-
			Other receivables from related parties	2,730	-	-	-	1,500	-
Merida Hong Kong	The Corporation	Parent company	Other receivables from related parties	HKD 116,976	-	-	-	-	-
Merida China	The Corporation	Parent company	Other receivables from related parties	RMB 26,211	4.97	-	-	RMB 21,634	-

Note: Significant intercompany accounts and transactions have been eliminated.

#### INTERCOMPANY RELATIONSHIPS AND SIGNIFICANT INTERCOMPANY TRANSACTIONS FOR THE YEAR ENDED DECEMBER 31, 2022 (In Thousands of New Taiwan Dollars and Foreign Currencies)

				Transaction Details						
No.	Investee Company	Counterparty	Relationship (Note 1)	Financial Statement Account	Amount (Note 2)	Payment Terms	% of Total Sales or Assets			
0	The Corporation	Merida & Centurion	1	Sales	\$ 1,355,297	T/T 14 days or D/A or O/A 150 days	4			
		Merida Jiangsu	1	Sales	698,437	O/A 90 days	2			
		Merida Benelux	1	Sales	391,000	O/A 180 days	1			
		Merida U.K.	1	Sales	369,197	O/A 60 days	1			
		Merida Norge	1	Sales	293,768	T/T 14 or D/A 120 days	1			
		Merida Polska	1	Sales	258,018	O/A 150 days	1			
		Merida Jiangsu	1	Cost of goods sold	582,124	T/T 30 days	2			
		Merida China	1	Cost of goods sold	576,217	T/T 90 days	2			
1	Merida Jiangsu	Merida Shandong	2	Sales	RMB 215,502	T/T 90 days	3			

Note 1: Flow of transactions numbered as follows: (1) From parent company to subsidiary; (2) From subsidiary to subsidiary.

Note 2: This transaction has been eliminated.

#### INFORMATION ON INVESTEES FOR THE YEAR ENDED DECEMBER 31, 2022 (In Thousands of New Taiwan Dollars and Foreign Currencies)

	Investee Company (Note 2)	Location		Original Inve	stment Amount	As of December 31, 2022			Not Income		
Investor Company			Main Businesses and Products	December 31, 2022	December 31, 2021	Number of Shares (In Thousands)	%	Carrying Amount	Net Income (Loss) of the Investee	Share of Profit (Loss)	Note
The Corporation	Share capital										
-	SBC	California, United States of America	Design, development, manufacture and sale of bicycles	\$ 887,013	\$ 887,013	3,410	35	\$ 18,650,181	USD 56,239	\$ 640,985	
	Merida B.V.I.	British Virgin Islands	International investment	1,362,597	1,362,597	42,500	100	2,605,289	USD 9,542	284,403	Subsidiary
	Merida & Centurion	Stuttgart, Germany	Sale of bicycles	103,725	103,725	-	51	555,381	EUR 4,746	75,909	Subsidiary
	Merida Polska	Gliwice, Poland	Sale of bicycles and bicycle components	113,170	113,170	-	74	65,200	PLN 2,157	10,394	Subsidiary
	Merida Norge	Lysaker, Norway	Sale of bicycles	151,459	151,459	198	75	86,048	NOK (1,216)		Subsidiary
	SAIL & SURF	Strobl, Austria	Sale of bicycles	116,195	116,195	-	40	121,710	EUR 102	1,285	
	Merida Czech	Brno, Czech Republic	Sale of bicycles	21,042	21,042	-	45	56,395	CZK 9,096	5,076	
	Merida Bikes SWE	Madrid, Spain	Sale of bicycles	18,646	18,646	1	36	34,356	EUR (2,249)	(25,652)	
	WideDoctor	Changhua, Taiwan	Marketing of daily necessities	16,900	16,900	690	26	1,866	(4,742)	(1,212)	
	Merida Slovakia	Partizanska, Slovakia	Sale of bicycles	40	40	-	30	26,453	EUR 34	317	
	Merida Japan	Kanagawa, Japan	Sale of bicycles	118,875	118,875	2	90	52,812	JPY 6,005	1,230	Subsidiary
	Merida Italy	Reggio Emilia, Italy	Sale of bicycles	19,011	19,011	559	27	21,897	EUR 1,032	8,829	
	Merida Benelux	Beekbergen, Netherlands	Sale of bicycles	65,400	65,400	766	60	(54,055)	EUR 585	11,007	Subsidiary
	Merida U.K.	Nottingham, United Kingdom	Sale of bicycles	40,309	40,309	482	81	108,759	GBP 110	3,297	Subsidiary
	Merida Korea	Seoul, Republic of Korea	Sale of bicycles	10,598	10,598	77	40	7,000	KRW(607,920)	(5,666)	
Merida B.V.I.	Share capital										
	Merida Hong Kong	Hong Kong	International investment and trade	USD 27,087	USD 27,087	202,800	100	USD 71,606	HKD 84,635	(Note 1)	Indirectly owned subsidiary
	Merida SAMOA	Samoa	International investment	USD 24,500	USD 24,500	24,500	70	USD 11,449	USD (2,072)	(Note 1)	Indirectly owned subsidiary
Merida Norge	Share capital										
	Sverige	Gothenburg, Sweden	Sale of bicycles	NOK 814	NOK 814	-	100	NOK 4,557	SEK (1,591)	(Note 1)	Indirectly owned subsidiary
Merida & Centurion	Share capital										
	Merida Europe GmbH	Stuttgart, Germany	Brand promotion and cycling team management	EUR 25	EUR 25	-	100	EUR 1,622	EUR 263	(Note 1)	Indirectly owned subsidiary
	Merida R&D Center GmbH	Stuttgart, Germany	Design and development of bicycles	EUR 25	EUR 25	-	100	EUR 406	EUR 81	(Note 1)	Indirectly owned subsidiary
1	<u>Share capital</u> Miyata	Kanagawa, Japan	Sale of bicycles	JPY 62,371	JPY 62,371	_	100	JPY (1,194)	JPY (54,896)	(Note 1)	Indirectly owned

Note 1: Not applicable.

Note 2: Significant intercompany accounts and transactions have been eliminated.

#### INFORMATION ON INVESTMENTS IN MAINLAND CHINA FOR THE YEAR ENDED DECEMBER 31, 2022 (In Thousands of New Taiwan Dollars and Foreign Currencies)

Investee Company	Main Businesses and Products	Paid-in Capital	Method of Investment	Ou Remi Invest Taiv	imulated itward ttance for ment from yan as of ry 1, 2022	Remittand Outward	e of Funds Inward	Ou Remit Investi Taiw	imulated itward ttance for ment from yan as of per 31, 2022	Net Income (Loss) of the Investee	% Ownership of Direct or Indirect Investment	Investment Gain (Loss) (Note 1)	Carrying Amount as of December 31, 2022 (Note 1)	Accumulated Repatriation of Investment Income as of December 31, 2022
Merida China	Manufacture and sale of bicycles	\$ 377,119 (USD 12,280)	The investment was made through a corporation established in a third country, which, in turn, invested in companies located in mainland China	\$ (USD	340,482 11,087)	\$ -	\$-	\$ (USD	340,482 11,087)	\$ 14,584	100	\$ 14,584	\$ 356,518	\$ 1,772,182 (USD 57,707)
Merida Shandong	Manufacture and sale of e- bikes and bicycles	491,360 (USD 16,000)	The investment was made through a corporation established in a third country, which, in turn, invested in companies located in mainland China	(USD	491,360 16,000)	-	-	(USD	491,360 16,000)	306,454	100	306,454	1,315,577	796,095 (USD 25,923)
Merida Jiangsu	Manufacture and sale of bicycles	1,074,850 (USD 35,000)	The investment was made through a corporation established in a third country, which, in turn, invested in companies located in mainland China	(USD	506,715 16,500)	-	-	(USD	506,715 16,500)	(61,552)	70	(43,086)	319,037	-

Accumulated Outward Remittance for Investments in Mainland China as of DECEMBER 31, 2022	Investment Amounts Authorized by the Investment Commission, MOEA	Upper Limit on the Amount of Investment Stipulated by the Investment Commission, MOEA			
\$ 1,338,557 ( USD 43,587 )	\$ 1,403,908 ( USD 45,715 ) (Note 2 )	\$ 12,896,771 (Note 3)			

Note 1: The investment gain (loss) and carrying amount as of December 31, 2022 are recognized according to the financial statements audited by the Corporation's independent auditors.

Note 2: The amount includes the upper limit of the investment amount for Merida China of USD13,215 thousand, USD 16,000 thousand for Merida Shandong and USD16,500 thousand for Merida Jiangsu.

Note 3: Amounts are based on the upper limit of the investment amount regulated by the "Regulation for Screening of Application to Engage in Technical Cooperation in Mainland China".

## MERIDA INDUSTRY CO., LTD.

## INFORMATION OF MAJOR SHAREHOLDERS DECEMBER 31, 2022

	Shares			
Name of Major Shareholder	Number of Shares	Percentage of Ownership (%)		
Michael S.T. Tseng Cathay Life Insurance Company, Ltd.	48,664,715 20,773,414	16.27 6.94		

Note: The information of major shareholders presented in this table is provided by the Taiwan Depository & Clearing Corporation based on the number of ordinary shares and preferred shares held by shareholders with ownership of 5% or greater, that have been issued without physical registration (including treasury shares) by the Corporation as of the last business day for the current quarter. The share capital in the consolidated financial statements may differ from the actual number of shares that have been issued without physical registration because of different preparation basis.

## MERIDA INDUSTRY CO., LTD.

# Chairman Tseng Song-Zhu